# PROSPECTUS

# **BLACKROCK**°

BlackRock International Fund of BlackRock Series, Inc. | Investor, Institutional and Class R Shares Investor A: MDILX • Investor B: MBILX • Investor C: MCILX • Institutional: MAILX • Class R: BIFRX

BlackRock Emerging Markets Fund, Inc. | Investor and Institutional Shares Investor A: MDDCX • Investor B: MBDCX • Investor C: MCDCX • Institutional: MADCX

BlackRock Latin America Fund, Inc. | Investor and Institutional Shares Investor A: MDLTX • Investor B: MBLTX • Investor C: MCLTX • Institutional: MALTX

This Prospectus contains information you should know before investing, including information about risks. Please read it before you invest and keep it for future reference.

The Securities and Exchange Commission has not approved or disapproved these securities or passed upon the adequacy of this Prospectus. Any representation to the contrary is a criminal offense.

Not FDIC Insured • May Lose Value • No Bank Guarantee

Fund Overview	Key facts and details about the Funds listed in this prospectus, including investment objectives, principal investment strategies, principal risk factors, fee and expense information, and historical performance information Key Facts About BlackRock International Fund of BlackRock Series, Inc	3
	Key Facts About BlackRock Emerging Markets Fund, Inc Key Facts About BlackRock Latin America Fund, Inc	
<b>Details About the Funds</b>	How Each Fund Invests Investment Risks	
Account Information	Information about account services, sales charges & waivers, shareholder transactions, and distributions and other payments How to Choose the Share Class that Best Suits Your Needs Details About the Share Classes Distribution and Service Payments How to Buy, Sell, Exchange and Transfer Shares Account Services and Privileges Funds' Rights Participation in Fee-Based Programs Short-Term Trading Policy Master/Feeder Structure.	36 41 42 47 48 49 49
Management of the Funds	Information about BlackRock and the Portfolio Managers BlackRock Portfolio Manager Information Conflicts of Interest Valuation of Fund Investments Dividends, Distributions and Taxes	53 54 55
Financial Highlights	Financial Performance of the Funds	58
<b>General Information</b>	Shareholder Documents Certain Fund Policies Statement of Additional Information	71
Glossary	Glossary of Investment Terms	73
For More Information	Funds and Service Providers       Inside Back Co         Additional Information       Back Co	

# Fund Overview

# Key Facts About BlackRock International Fund of BlackRock Series, Inc.

### **Investment Objective**

The investment objective of BlackRock International Fund ("International Fund" or the "Fund"), a series of BlackRock Series, Inc. (the "Corporation"), is to seek long-term capital growth through investments primarily in a diversified portfolio of equity securities of companies located outside the United States.

# Fees and Expenses of the Fund

This table describes the fees and expenses that you may pay if you buy and hold shares of the Fund. You may qualify for sales charge discounts if you and your family invest, or agree to invest in the future, at least \$25,000 in the fund complex advised by BlackRock Advisors, LLC ("BlackRock") and its affiliates. More information about these and other discounts is available from your financial professional or your selected securities dealer, broker, investment adviser, service provider or industry professional (including BlackRock, The PNC Financial Services Group, Inc. and their respective affiliates) (each a "Financial Intermediary") and in the "Details About the Share Classes" section on page 36 of the Fund's prospectus and in the "Purchase of Shares" section on page II-60 of Part II of the Fund's Statement of Additional Information.

Shareholder Fees (fees paid directly from your investment)	Investor A Shares	Investor B Shares	Investor C Shares	Institutional Shares	Class R Shares
Maximum Sales Charge (Load) Imposed on Purchases (as percentage of offering price)	5.25%	None	None	None	None
Maximum Deferred Sales Charge (Load) (as percentage of offering price or redemption proceeds, whichever is lower)	None <sup>1</sup>	4.50% <sup>2</sup>	1.00% <sup>3</sup>	None	None
Annual Fund Operating Expenses (expenses that you pay each year as a percentage of the value of your investment) <sup>4</sup>	Investor A Shares	Investor B Shares	Investor C Shares	Institutional Shares	Class R Shares
Management Fee <sup>₄</sup>	0.73%	0.73%	0.73%	0.73%	0.73%
Distribution and/or Service (12b-1) Fees	0.25%	1.00%	1.00%	None	0.50%
Other Expenses Administration Fees Miscellaneous Other Expenses	0.58% 0.25% 0.33%	1.31% 0.25% 1.06%	0.76% 0.25% 0.51%	0.49% 0.25% 0.24%	0.62% 0.25% 0.37%
Total Annual Fund Operating Expenses	1.56%	3.04%	2.49%	1.22%	1.85%
Fee Waivers and/or Expense Reimbursements <sup>5</sup>	(0.18)%	(0.60)%	(0.07)%	(0.22)%	(0.15)%
Total Annual Fund Operating Expenses After Fee Waivers and/or Expense Reimbursements <sup>5</sup>	1.38%	2.44%	2.42%	1.00%	1.70%

<sup>1</sup> A contingent deferred sales charge ("CDSC") of 1.00% is assessed on certain redemptions of Investor A Shares made within 18 months after purchase where no initial sales charge was paid at time of purchase as part of an investment of \$1,000,000 or more.

<sup>2</sup> The CDSC is 4.50% if shares are redeemed in less than one year. The CDSC for Investor B Shares decreases for redemptions made in subsequent years. After six years there is no CDSC on Investor B Shares. (See the section "Details About the Share Classes — Investor B Shares" in the Fund's prospectus for the complete schedule of CDSCs.)

<sup>3</sup> There is no CDSC on Investor C Shares after one year.

<sup>4</sup> The fees and expenses shown in the table and the example that follows include both the expenses of International Fund and International Fund's share of the allocated expenses of BlackRock Master International Portfolio ("Master International Portfolio"). Management fees are paid by Master International Portfolio.

<sup>5</sup> As described in the "Management of the Funds" section of the Fund's prospectus on pages 51-57, BlackRock has contractually agreed to waive and/or reimburse fees and/or expenses in order to limit Total Annual Fund Operating Expenses After Fee Waivers and/or Expense Reimbursements (excluding Dividend Expense, Interest Expense, Acquired Fund Fees and Expenses and certain other Fund expenses) as a percentage of average daily net assets to 1.38% (for Investor A Shares), 2.44% (for Investor B Shares), 2.42% (for Investor C Shares), 1.00% (for Institutional Shares) and 1.70% (for Class R Shares) until March 1, 2015. The agreement may be terminated upon 90 days' notice by a majority of the non-interested directors of the Corporation or by a vote of a majority of the outstanding voting securities of the Fund.

#### **Example:**

This Example is intended to help you compare the cost of investing in the Fund with the cost of investing in other mutual funds. The Example assumes that you invest \$10,000 in the Fund for the time periods indicated and then redeem all of your shares at the end of those periods. The Example also assumes that your investment has a 5% return each year and that the Fund's operating expenses remain the same. Although your actual costs may be higher or lower, based on these assumptions your costs would be:

	1 Year	3 Years	5 Years	10 Years
Investor A Shares	\$658	\$ 975	\$1,314	\$2,270
Investor B Shares	\$697	\$1,233	\$1,744	\$2,964
Investor C Shares	\$345	\$ 769	\$1,319	\$2,821
Institutional Shares	\$102	\$ 365	\$ 649	\$1,458
Class R Shares	\$173	\$ 567	\$ 987	\$2,157

You would pay the following expenses if you did not redeem your shares:

	1 Year	3 Years	5 Years	10 Years
Investor B Shares	\$247	\$883	\$1,544	\$2,964
Investor C Shares	\$245	\$769	\$1,319	\$2,821

#### **Portfolio Turnover:**

The Fund pays transaction costs, such as commissions, when it buys and sells securities (or "turns over" its portfolio). A higher portfolio turnover rate may indicate higher transaction costs and may result in higher taxes when shares are held in a taxable account. These costs, which are not reflected in annual fund operating expenses or in the example, affect the Fund's performance. During the most recent fiscal year, the Fund's portfolio turnover rate was 128% of the average value of its portfolio.

# Principal Investment Strategies of the Fund

International Fund is a "feeder" fund that invests all of its assets in Master International Portfolio, a series of BlackRock Master LLC (the "Master LLC"), which has the same investment objective and strategies as the Fund. All investments are made at the level of Master International Portfolio. This structure is sometimes called a "master/feeder" structure. The Fund's investment results will correspond directly to the investment results of Master International Portfolio. For simplicity, the sections of this prospectus relating to International Fund use the term "Fund" or the name of the Fund to include the underlying Master International Portfolio.

The Fund invests primarily in stocks of companies located outside the United States. The Fund may purchase common stock, preferred stock, convertible securities and other instruments.

The Fund will invest at least 75% of its total assets in global equity securities of any market capitalization, selected for their above average return potential. The Fund may invest in securities issued by companies of all sizes but will focus mainly on medium and large capitalization companies. Companies will be located in developed countries of Europe and the Far East, and in countries with emerging capital markets anywhere in the world. The Fund may invest up to 25% of its total assets in global fixed income securities, including corporate bonds, U.S. government debt securities, non-U.S. government and supranational debt securities, asset-backed securities, mortgage-backed securities, emerging market debt securities and non-investment grade debt securities (high yield or junk bonds).

Fund management selects companies that it believes are undervalued or have good prospects for earnings growth. The Fund chooses investments predominantly using a "bottom up" investment style using a global sector-based investment process. The Fund's allocations to particular countries are based on Fund management's evaluation of individual companies.

Under normal circumstances, the Fund will allocate a substantial amount (approximately 40% or more — unless market conditions are not deemed favorable by Fund management, in which case the Fund would invest at least 30%) of its total assets in securities (i) of foreign government issuers, (ii) of issuers organized or located outside the United States, (iii) of issuers which primarily trade in a market located outside the United States, or (iv) of issuers doing a substantial amount of business outside the United States, which the Fund considers to be companies that derive at least 50% of their revenue or profits from business outside the United States or have at least 50% of their sales or assets outside the United States. The Fund will allocate its assets among various regions and countries, including the

United States (but in no less than three different countries). For temporary defensive purposes the Fund may deviate very substantially from the allocation described above.

Fund management may, when consistent with the Fund's investment objective, buy or sell options or futures on a security or an index of securities, or enter into interest rate or foreign currency transactions, including swaps (collectively, commonly known as derivatives).

### Principal Risks of Investing in the Fund

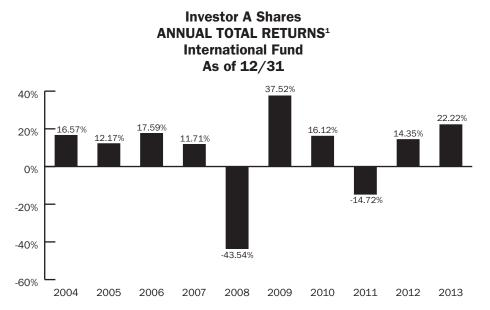
Risk is inherent in all investing. The value of your investment in International Fund, as well as the amount of return you receive on your investment, may fluctuate significantly from day to day and over time. You may lose part or all of your investment in the Fund or your investment may not perform as well as other similar investments. The following is a summary description of principal risks of investing in the Fund.

- **Derivatives Risk** The Fund's use of derivatives may reduce the Fund's returns and/or increase volatility. Volatility is defined as the characteristic of a security, an index or a market to fluctuate significantly in price within a short time period. A risk of the Fund's use of derivatives is that the fluctuations in their values may not correlate perfectly with the overall securities markets. Derivatives are also subject to counterparty risk, which is the risk that the other party in the transaction will not fulfill its contractual obligation. The possible lack of a liquid secondary market for derivatives and the resulting inability of the Fund to sell or otherwise close a derivatives position could expose the Fund to losses and could make derivatives more difficult for the Fund to value accurately. Valuation may be more difficult in times of market turmoil since many investors and market makers may be reluctant to purchase complex instruments or quote prices for them. Derivatives also may expose the Fund to greater risk and increase its costs. Certain transactions in derivatives involve substantial leverage risk and may expose the Fund to potential losses that exceed the amount originally invested by the Fund. Recent legislation calls for new regulation of the derivatives markets. The extent and impact of the regulation is not yet known and may not be known for some time. New regulation may make derivatives more costly, may limit the availability of derivatives, or may otherwise adversely affect the value or performance of derivatives.
- Emerging Markets Risk Emerging markets are riskier than more developed markets because they tend to develop unevenly and may never fully develop. Investments in emerging markets may be considered speculative. Emerging markets are more likely to experience hyperinflation and currency devaluations, which adversely affect returns to U.S. investors. In addition, many emerging securities markets have far lower trading volumes and less liquidity than developed markets.
- **Equity Securities Risk** Stock markets are volatile. The price of an equity security fluctuates based on changes in a company's financial condition and overall market and economic conditions.
- Foreign Securities Risk Foreign investments often involve special risks not present in U.S. investments that can increase the chances that the Fund will lose money. These risks include:
  - The Fund generally holds its foreign securities and cash in foreign banks and securities depositories, which may be recently organized or new to the foreign custody business and may be subject to only limited or no regulatory oversight.
  - Changes in foreign currency exchange rates can affect the value of the Fund's portfolio.
  - The economies of certain foreign markets may not compare favorably with the economy of the United States with respect to such issues as growth of gross national product, reinvestment of capital, resources and balance of payments position.
  - The governments of certain countries may prohibit or impose substantial restrictions on foreign investments in their capital markets or in certain industries.
  - Many foreign governments do not supervise and regulate stock exchanges, brokers and the sale of securities to the same extent as does the United States and may not have laws to protect investors that are comparable to U.S. securities laws.
  - Settlement and clearance procedures in certain foreign markets may result in delays in payment for or delivery of securities not typically associated with settlement and clearance of U.S. investments.
  - The European financial markets have recently experienced volatility and adverse trends due to concerns about economic downturns in, or rising government debt levels of, several European countries. These events may spread to other countries in Europe. These events may affect the value and liquidity of certain of the Fund's investments.

- Geographic Concentration Risk From time to time, the Fund may invest a substantial amount of its assets in issuers located in a single country or a limited number of countries. If the Fund concentrates its investments in this manner, it assumes the risk that economic, political and social conditions in those countries will have a significant impact on its investment performance. The Fund's investment performance may also be more volatile if it concentrates its investments in certain countries, especially emerging market countries.
- Leverage Risk Some transactions may give rise to a form of economic leverage. These transactions may include, among others, derivatives, and may expose the Fund to greater risk and increase its costs. The use of leverage may cause the Fund to liquidate portfolio positions when it may not be advantageous to do so to satisfy its obligations or to meet any required asset segregation requirements. Increases and decreases in the value of the Fund's portfolio will be magnified when the Fund uses leverage.
- Market Risk and Selection Risk Market risk is the risk that one or more markets in which the Fund invests will go down in value, including the possibility that the markets will go down sharply and unpredictably. Selection risk is the risk that the securities selected by Fund management will underperform the markets, the relevant indices or the securities selected by other funds with similar investment objectives and investment strategies. This means you may lose money.
- *Mid Cap Securities Risk* The securities of mid cap companies generally trade in lower volumes and are generally subject to greater and less predictable price changes than the securities of larger capitalization companies.

# **Performance Information**

The information shows you how International Fund's performance has varied year by year and provides some indication of the risks of investing in the Fund. The table compares the Fund's performance to that of the MSCI All Country World Index Ex-U.S. Class R Shares commenced operations on August 15, 2011, therefore, the returns in the table for Class R Shares prior to commencement date are based on the Fund's Institutional Shares adjusted to reflect the applicable distribution and service (12b-1) fees. As with all such investments, past performance (before and after taxes) is not an indication of future results. Sales charges are not reflected in the bar chart. If they were, returns would be less than those shown. However, the table includes all applicable fees and sales charges. If BlackRock and its affiliates had not waived or reimbursed certain Fund expenses during these periods, the Fund's returns would have been lower. Updated information on the Fund's performance, including its current net asset value, can be obtained by visiting www.blackrock.com/funds or can be obtained by phone at (800) 882-0052.



During the ten-year period shown in the bar chart, the highest return for a quarter was 27.62% (quarter ended June 30, 2009) and the lowest return for a quarter was –22.50% (quarter ended September 30, 2008).

As of 12/31/13 Average Annual Total Return

Average Annual Total Returns	1 Year <sup>1</sup>	5 Years <sup>1</sup>	10 Years <sup>1</sup>
BlackRock International Fund — Investor A Return Before Taxes Return After Taxes on Distributions Return After Taxes on Distributions and Sale of Shares	15.80% 15.56% 9.46%	12.52% 12.40% 10.05%	5.75% 5.66% 4.68%
BlackRock International Fund — Investor B Return Before Taxes	16.39%	12.24%	5.48%
BlackRock International Fund — Investor C Return Before Taxes	19.94%	12.78%	5.46%
BlackRock International Fund — Institutional Return Before Taxes	22.59%	14.14%	6.65%
BlackRock International Fund — Class R Return Before Taxes	21.73%	13.47%	6.07%
MSCI All Country World Index Ex-U.S. (Reflects no deduction for fees, expenses or taxes)	15.29%	12.81%	7.57%

<sup>1</sup> For the fiscal year ended October 31, 2013, a portion of the Fund's return for each share class consisted of a payment from an affiliate to compensate for foregone securities lending revenue.

After-tax returns are calculated using the historical highest individual Federal marginal income tax rates and do not reflect the impact of state and local taxes. Actual after-tax returns depend on the investor's tax situation and may differ from those shown, and the after-tax returns shown are not relevant to investors who hold their shares through tax-deferred arrangements, such as 401(k) plans or individual retirement accounts. After-tax returns are shown for Investor A Shares only, and the after-tax returns for Investor B, Investor C, Institutional and Class R Shares will vary.

# **Investment Manager**

International Fund's investment manager is BlackRock Advisors, LLC (previously defined as "BlackRock"). The Fund's sub-adviser is BlackRock International Limited (the "Sub-Adviser"). Where applicable, "BlackRock" refers also to the Sub-Adviser.

# **Portfolio Managers**

	Portfolio Manager	
Name	of the Fund Since	Title
James Bristow, CFA	2007	Managing Director of BlackRock, Inc.
Gareth Williams, CFA	2011	Director of BlackRock, Inc.

#### **Purchase and Sale of Fund Shares**

You may purchase or redeem shares of International Fund each day the New York Stock Exchange is open. To purchase or sell shares you should contact your Financial Intermediary, or, if you hold your shares through the Fund, you should contact the Fund by phone at (800) 441-7762, by mail (c/o BlackRock Funds, P.O. Box 9819, Providence, Rhode Island 02940-8019), or by the Internet at www.blackrock.com/funds. The Fund's initial and subsequent investment minimums generally are as follows, although the Fund may reduce or waive the minimums in some cases:

	Investor A and Investor C Shares	Investor B Shares	Institutional Shares	Class R Shares
Minimum Initial Investment	<ul> <li>\$1,000 for all accounts except:</li> <li>\$250 for certain fee- based programs.</li> <li>\$100 for certain employer-sponsored retirement plans.</li> <li>\$50, if establishing an Automatic Investment Plan.</li> </ul>	Available only through exchanges and dividend reinvestments by current holders and for purchase by certain employer-sponsored retirement plans.	<ul> <li>\$2 million for institutions and individuals.</li> <li>Institutional Shares are available to clients of registered investment advisers who have \$250,000 invested in the Fund.</li> </ul>	\$100 for all accounts.
Minimum Additional Investment	\$50 for all accounts (with the exception of certain employer- sponsored retirement plans which may have a lower minimum).	N/A	No subsequent minimum.	No subsequent minimum.

# **Tax Information**

International Fund's dividends and distributions may be subject to Federal income taxes and may be taxed as ordinary income or capital gains, unless you are a tax-exempt investor or are investing through a retirement plan, in which case you may be subject to Federal income tax upon withdrawal from such tax-deferred arrangements.

# Payments to Broker/Dealers and Other Financial Intermediaries

If you purchase shares of International Fund through a Financial Intermediary, the Fund and BlackRock Investments, LLC, the Fund's distributor, or its affiliates may pay the Financial Intermediary for the sale of Fund shares and related services. These payments may create a conflict of interest by influencing the Financial Intermediary and your individual financial professional to recommend the Fund over another investment. Ask your individual financial professional or visit your Financial Intermediary's website for more information.

# Fund Overview

# Key Facts About BlackRock Emerging Markets Fund, Inc.

### **Investment Objective**

The investment objective of BlackRock Emerging Markets Fund, Inc. ("Emerging Markets Fund" or the "Fund") is to seek long-term capital appreciation by investing in securities, principally equity securities, of issuers in countries having smaller capital markets.

# Fees and Expenses of the Fund

This table describes the fees and expenses that you may pay if you buy and hold shares of the Fund. You may qualify for sales charge discounts if you and your family invest, or agree to invest in the future, at least \$25,000 in the fund complex advised by BlackRock Advisors, LLC ("BlackRock") and its affiliates. More information about these and other discounts is available from your financial professional or your selected securities dealer, broker, investment adviser, service provider or industry professional (including BlackRock, The PNC Financial Services Group, Inc. and their respective affiliates) (each a "Financial Intermediary") and in the "Details About the Share Classes" section on page 36 of the Fund's prospectus and in the "Purchase of Shares" section on page II-60 of Part II of the Fund's Statement of Additional Information.

Shareholder Fees (fees paid directly from your investment)	Investor A Shares	Investor B Shares	Investor C Shares	Institutional Shares
Maximum Sales Charge (Load) Imposed on Purchases (as percentage of offering price)	5.25%	None	None	None
Maximum Deferred Sales Charge (Load) (as percentage of offering price or redemption proceeds, whichever is lower)	None <sup>1</sup>	4.50% <sup>2</sup>	1.00% <sup>3</sup>	None
Annual Fund Operating Expenses (expenses that you pay each year as a percentage of the value of your investment)	Investor A Shares	Investor B Shares	Investor C Shares	Institutional Shares
Management Fee	1.00%	1.00%	1.00%	1.00%
Distribution and/or Service (12b-1) Fees	0.25%	1.00%	1.00%	None
Other Expenses	0.35%	0.62%	0.46%	0.29%
Total Annual Fund Operating Expenses	1.60%	2.62%	2.46%	1.29%

<sup>1</sup> A contingent deferred sales charge ("CDSC") of 1.00% is assessed on certain redemptions of Investor A Shares made within 18 months after purchase where no initial sales charge was paid at time of purchase as part of an investment of \$1,000,000 or more.

<sup>2</sup> The CDSC is 4.50% if shares are redeemed in less than one year. The CDSC for Investor B Shares decreases for redemptions made in subsequent years. After six years there is no CDSC on Investor B Shares. (See the section "Details About the Share Classes — Investor B Shares" in the Fund's prospectus for the complete schedule of CDSCs.)

<sup>3</sup> There is no CDSC on Investor C Shares after one year.

#### **Example:**

This Example is intended to help you compare the cost of investing in the Fund with the cost of investing in other mutual funds. The Example assumes that you invest \$10,000 in the Fund for the time periods indicated and then redeem all of your shares at the end of those periods. The Example also assumes that your investment has a 5% return each year and that the Fund's operating expenses remain the same. Although your actual costs may be higher or lower, based on these assumptions your costs would be:

	1 Year	3 Years	5 Years	10 Years
Investor A Shares	\$679	\$1,003	\$1,350	\$2,325
Investor B Shares	\$715	\$1,164	\$1,590	\$2,706
Investor C Shares	\$349	\$ 767	\$1,311	\$2,796

	1 Year	3 Years	5 Years	10 Years
Institutional Shares	\$131	\$ 409	\$ 708	\$1,556

You would pay the following expenses if you did not redeem your shares:

	1 Year	3 Years	5 Years	10 Years
Investor B Shares	\$265	\$814	\$1,390	\$2,706
Investor C Shares	\$249	\$767	\$1,311	\$2,796

#### **Portfolio Turnover:**

The Fund pays transaction costs, such as commissions, when it buys and sells securities (or "turns over" its portfolio). A higher portfolio turnover rate may indicate higher transaction costs and may result in higher taxes when shares are held in a taxable account. These costs, which are not reflected in annual fund operating expenses or in the example, affect the Fund's performance. During the most recent fiscal year, the Fund's portfolio turnover rate was 71% of the average value of its portfolio.

#### **Principal Investment Strategies of the Fund**

Under normal conditions, Emerging Markets Fund invests at least 80% of its total assets in equity securities of issuers located in countries with developing capital markets. Equity securities consist primarily of common and preferred stocks and depositary receipts, and include securities convertible into common stock, and securities or other instruments whose price is linked to the value of common stock. A developing capital market is the market of any country that the World Bank, the International Finance Corporation, the United Nations or its authorities have determined to have a low or middle income economy. Countries with developing capital markets can be found in regions such as Asia, Latin America, Eastern Europe and Africa. For this purpose, developing capital markets include, but are not limited to, the markets of all countries that comprise the MSCI Emerging Markets Index. The Fund may also consider an issuer to be located in a country that has a developing capital market if at least 50% of the issuer's assets, gross revenues or profits in any one of the last two years represents assets or activities located in such countries.

The Fund may also invest in fixed income securities issued by companies and governments in these countries, as well as mezzanine investments. The Fund normally invests in at least three countries at any given time. The Fund can invest in securities denominated in either U.S. dollars or foreign currencies. The Fund has not established any rating or maturity criteria for the debt securities in which it may invest. From time to time the Fund may invest in shares of companies through initial public offerings ("IPOs").

Fund management may, when consistent with the Fund's investment objective, buy or sell options or futures on a security or an index of securities, or enter into interest rate or foreign currency transactions, including swaps (collectively, commonly known as derivatives). The Fund's exposure to certain markets may be effected through investments in participation notes or other structured or derivative instruments that are designed to replicate, or otherwise provide exposure to, the performance of securities listed in such markets.

The Fund is classified as non-diversified under the Investment Company Act of 1940, as amended, which means that it can invest more of its assets in fewer companies than a diversified fund.

#### Principal Risks of Investing in the Fund

Risk is inherent in all investing. The value of your investment in Emerging Markets Fund, as well as the amount of return you receive on your investment, may fluctuate significantly from day to day and over time. You may lose part or all of your investment in the Fund or your investment may not perform as well as other similar investments. The following is a summary description of principal risks of investing in the Fund.

Convertible Securities Risk — The market value of a convertible security performs like that of a regular debt security; that is, if market interest rates rise, the value of a convertible security usually falls. In addition, convertible securities are subject to the risk that the issuer will not be able to pay interest or dividends when due, and their market value may change based on changes in the issuer's credit rating or the market's perception of the issuer's creditworthiness. Since it derives a portion of its value from the common stock into which it may be converted, a convertible security is also subject to the same types of market and issuer risks that apply to the underlying common stock.

- **Depositary Receipts Risk** The issuers of unsponsored depositary receipts are not obligated to disclose information that is, in the United States, considered material. Therefore, there may be less information available regarding these issuers and there may not be a correlation between such information and the market value of the depositary receipts. Depositary receipts are generally subject to the same risks as the foreign securities that they evidence or into which they may be converted.
- **Derivatives Risk** The Fund's use of derivatives may reduce the Fund's returns and/or increase volatility. Volatility is defined as the characteristic of a security, an index or a market to fluctuate significantly in price within a short time period. A risk of the Fund's use of derivatives is that the fluctuations in their values may not correlate perfectly with the overall securities markets. Derivatives are also subject to counterparty risk, which is the risk that the other party in the transaction will not fulfill its contractual obligation. The possible lack of a liquid secondary market for derivatives and the resulting inability of the Fund to sell or otherwise close a derivatives position could expose the Fund to losses and could make derivatives more difficult for the Fund to value accurately. Valuation may be more difficult in times of market turmoil since many investors and market makers may be reluctant to purchase complex instruments or quote prices for them. Derivatives also may expose the Fund to greater risk and increase its costs. Certain transactions in derivatives involve substantial leverage risk and may expose the Fund to potential losses that exceed the amount originally invested by the Fund. Recent legislation calls for new regulation of the derivatives markets. The extent and impact of the regulation is not yet known and may not be known for some time. New regulation may make derivatives more costly, may limit the availability of derivatives, or may otherwise adversely affect the value or performance of derivatives.

*Risks of Investing in Participation Notes* — Investing in participation notes involves the same risks associated with a direct investment in the shares of the companies the notes seek to replicate. However, the performance results of participation notes will not replicate exactly the performance of the issuers or markets that the notes seek to replicate due to transaction costs and other expenses. In addition, participation notes are subject to counterparty risk. Participation notes may be considered illiquid.

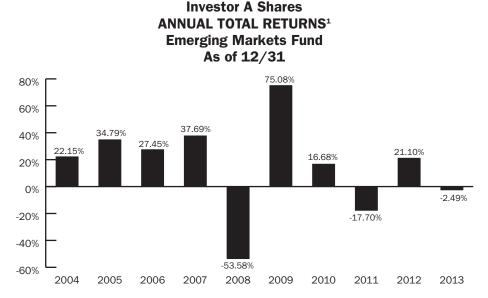
- Emerging Markets Risk Emerging markets are riskier than more developed markets because they tend to develop unevenly and may never fully develop. Investments in emerging markets may be considered speculative. Emerging markets are more likely to experience hyperinflation and currency devaluations, which adversely affect returns to U.S. investors. In addition, many emerging securities markets have far lower trading volumes and less liquidity than developed markets.
- **Equity Securities Risk** Stock markets are volatile. The price of an equity security fluctuates based on changes in a company's financial condition and overall market and economic conditions.
- Foreign Securities Risk Foreign investments often involve special risks not present in U.S. investments that can increase the chances that the Fund will lose money. These risks include:
  - The Fund generally holds its foreign securities and cash in foreign banks and securities depositories, which may be recently organized or new to the foreign custody business and may be subject to only limited or no regulatory oversight.
  - Changes in foreign currency exchange rates can affect the value of the Fund's portfolio.
  - The economies of certain foreign markets may not compare favorably with the economy of the United States with respect to such issues as growth of gross national product, reinvestment of capital, resources and balance of payments position.
  - The governments of certain countries may prohibit or impose substantial restrictions on foreign investments in their capital markets or in certain industries.
  - Many foreign governments do not supervise and regulate stock exchanges, brokers and the sale of securities to the same extent as does the United States and may not have laws to protect investors that are comparable to U.S. securities laws.
  - Settlement and clearance procedures in certain foreign markets may result in delays in payment for or delivery of securities not typically associated with settlement and clearance of U.S. investments.
  - The European financial markets have recently experienced volatility and adverse trends due to concerns about economic downturns in, or rising government debt levels of, several European countries. These events may spread to other countries in Europe. These events may affect the value and liquidity of certain of the Fund's investments.
- Leverage Risk Some transactions may give rise to a form of economic leverage. These transactions may include, among others, derivatives, and may expose the Fund to greater risk and increase its costs. The use of leverage may cause the Fund to liquidate portfolio positions when it may not be advantageous to do so to satisfy its obligations or

to meet any required asset segregation requirements. Increases and decreases in the value of the Fund's portfolio will be magnified when the Fund uses leverage.

- Market Risk and Selection Risk Market risk is the risk that one or more markets in which the Fund invests will go down in value, including the possibility that the markets will go down sharply and unpredictably. Selection risk is the risk that the securities selected by Fund management will underperform the markets, the relevant indices or the securities selected by other funds with similar investment objectives and investment strategies. This means you may lose money.
- "New Issues" Risk "New issues" are IPOs of equity securities. Securities issued in IPOs have no trading history, and information about the companies may be available for very limited periods. In addition, the prices of securities sold in IPOs may be highly volatile or may decline shortly after the initial public offering.
- Non-Diversification Risk The Fund is a non-diversified fund. Because the Fund may invest in securities of a smaller number of issuers, it may be more exposed to the risks associated with and developments affecting an individual issuer than a fund that invests more widely.
- Small Cap and Emerging Growth Securities Risk Small cap or emerging growth companies may have limited product lines or markets. They may be less financially secure than larger, more established companies. They may depend on a more limited management group than larger capitalized companies.

# **Performance Information**

The information shows you how Emerging Markets Fund's performance has varied year by year and provides some indication of the risks of investing in the Fund. The table compares the Fund's performance to that of the MSCI Emerging Markets Index. As with all such investments, past performance (before and after taxes) is not an indication of future results. Sales charges are not reflected in the bar chart. If they were, returns would be less than those shown. However, the table includes all applicable fees and sales charges. If BlackRock and its affiliates had not waived or reimbursed certain Fund expenses during these periods, the Fund's returns would have been lower. Updated information on the Fund's performance, including its current net asset value, can be obtained by visiting http://www.blackrock.com/funds or can be obtained by phone at (800) 882-0052.



During the ten-year period shown in the bar chart, the highest return for a quarter was 39.73% (quarter ended June 30, 2009) and the lowest return for a quarter was –28.14% (quarter ended September 30, 2008).

As of 12/31/13 Average Annual Total Returns	1 Year <sup>1</sup>	5 Years <sup>1</sup>	<b>10 Years</b> <sup>1</sup>
BlackRock Emerging Markets Fund, Inc. — Investor A Return Before Taxes Return After Taxes on Distributions Return After Taxes on Distributions and Sale of Shares	(7.61)% (7.50)% (4.10)%	13.47% 13.30% 10.79%	9.70% 8.37% 8.02%
BlackRock Emerging Markets Fund, Inc. — Investor B Return Before Taxes	(7.84)%	13.41%	9.58%
BlackRock Emerging Markets Fund, Inc. — Investor C Return Before Taxes	(4.29)%	13.75%	9.40%
BlackRock Emerging Markets Fund, Inc. — Institutional Return Before Taxes	(2.19)%	15.07%	10.62%
MSCI Emerging Markets Index (Reflects no deduction for fees, expenses or taxes)	(2.60)%	14.79%	11.17%

For the fiscal year ended October 31, 2013, a portion of the Fund's return for each share class consisted of a payment from an affiliate to compensate for foregone securities lending revenue.

After-tax returns are calculated using the historical highest individual Federal marginal income tax rates and do not reflect the impact of state and local taxes. Actual after-tax returns depend on the investor's tax situation and may differ from those shown, and the after-tax returns shown are not relevant to investors who hold their shares through tax-deferred arrangements, such as 401(k) plans or individual retirement accounts. After-tax returns are shown for Investor A Shares only, and the after-tax returns for Investor B, Investor C and Institutional Shares will vary.

# **Investment Manager**

Emerging Markets Fund's investment manager is BlackRock Advisors, LLC (previously defined as "BlackRock"). The Fund's sub-advisers are BlackRock International Limited and BlackRock Investment Management, LLC (together, the "Sub-Advisers"). Where applicable, "BlackRock" refers also to the Sub-Advisers.

# **Portfolio Managers**

	Portfolio Manager	
Name	of the Fund Since	Title
Luiz Soares	2012	Managing Director of BlackRock, Inc.
Dhiren Shah, CFA	2009	Director of BlackRock, Inc.

#### **Purchase and Sale of Fund Shares**

You may purchase or redeem shares of Emerging Markets Fund each day the New York Stock Exchange is open. To purchase or sell shares you should contact your Financial Intermediary, or, if you hold your shares through the Fund, you should contact the Fund by phone at (800) 441-7762, by mail (c/o BlackRock Funds, P.O. Box 9819, Providence, Rhode Island 02940-8019), or by the Internet at www.blackrock.com/funds. The Fund's initial and subsequent investment minimums generally are as follows, although the Fund may reduce or waive the minimums in some cases:

	Investor A and Investor C Shares	Investor B Shares	Institutional Shares
Minimum Initial Investment	<ul> <li>\$1,000 for all accounts except:</li> <li>\$250 for certain fee-based programs.</li> <li>\$100 for certain employer-sponsored retirement plans.</li> <li>\$50, if establishing an Automatic Investment Plan.</li> </ul>	Available only through exchanges and dividend reinvestments by current holders and for purchase by certain employer-sponsored retirement plans.	<ul> <li>\$2 million for institutions and individuals.</li> <li>Institutional Shares are available to clients of registered investment advisers who have</li> <li>\$250,000 invested in the Fund.</li> </ul>
Minimum Additional Investment	\$50 for all accounts (with the exception of certain employer- sponsored retirement plans which may have a lower minimum).	N/A	No subsequent minimum.

#### **Tax Information**

Emerging Markets Fund's dividends and distributions may be subject to Federal income taxes and may be taxed as ordinary income or capital gains, unless you are a tax-exempt investor or are investing through a retirement plan, in which case you may be subject to Federal income tax upon withdrawal from such tax-deferred arrangements.

#### Payments to Broker/Dealers and Other Financial Intermediaries

If you purchase shares of Emerging Markets Fund through a Financial Intermediary, the Fund and BlackRock Investments, LLC, the Fund's distributor, or its affiliates may pay the Financial Intermediary for the sale of Fund shares and related services. These payments may create a conflict of interest by influencing the Financial Intermediary and your individual financial professional to recommend the Fund over another investment. Ask your individual financial professional or visit your Financial Intermediary's website for more information.

# Fund Overview

# Key Facts About BlackRock Latin America Fund, Inc.

#### **Investment Objective**

The investment objective of BlackRock Latin America Fund, Inc. ("Latin America Fund" or the "Fund") is to seek long-term capital appreciation by investing primarily in Latin American equity and debt securities.

# Fees and Expenses of the Fund

This table describes the fees and expenses that you may pay if you buy and hold shares of the Fund. You may qualify for sales charge discounts if you and your family invest, or agree to invest in the future, at least \$25,000 in the fund complex advised by BlackRock Advisors, LLC ("BlackRock") and its affiliates. More information about these and other discounts is available from your financial professional or your selected securities dealer, broker, investment adviser, service provider or industry professional (including BlackRock, The PNC Financial Services Group, Inc. and their respective affiliates) (each a "Financial Intermediary") and in the "Details About the Share Classes" section on page 36 of the Fund's prospectus and in the "Purchase of Shares" section on page II-60 of Part II of the Fund's Statement of Additional Information.

Shareholder Fees (fees paid directly from your investment)	Investor A Shares	Investor B Shares	Investor C Shares	Institutional Shares
Maximum Sales Charge (Load) Imposed on Purchases (as percentage of offering price)	5.25%	None	None	None
Maximum Deferred Sales Charge (Load) (as percentage of offering price or redemption proceeds, whichever is lower)	None <sup>1</sup>	4.50% <sup>2</sup>	1.00% <sup>3</sup>	None
Annual Fund Operating Expenses (expenses that you pay each year as a percentage of the value of your investment)	Investor A Shares	Investor B Shares	Investor C Shares	Institutional Shares
Management Fee	1.00%	1.00%	1.00%	1.00%
Distribution and/or Service (12b-1) Fees	0.25%	1.00%	1.00%	None
Other Expenses	0.28%	0.44%	0.35%	0.27%
Total Annual Fund Operating Expenses	1.53%	2.44%	2.35%	1.27%

<sup>1</sup> A contingent deferred sales charge ("CDSC") of 1.00% is assessed on certain redemptions of Investor A Shares made within 18 months after purchase where no initial sales charge was paid at time of purchase as part of an investment of \$1,000,000 or more.

<sup>2</sup> The CDSC is 4.50% if shares are redeemed in less than one year. The CDSC for Investor B Shares decreases for redemptions made in subsequent years. After six years there is no CDSC on Investor B Shares. (See the section "Details About the Share Classes — Investor B Shares" in the Fund's prospectus for the complete schedule of CDSCs.)

<sup>3</sup> There is no CDSC on Investor C Shares after one year.

#### **Example:**

This Example is intended to help you compare the cost of investing in the Fund with the cost of investing in other mutual funds. The Example assumes that you invest \$10,000 in the Fund for the time periods indicated and then redeem all of your shares at the end of those periods. The Example also assumes that your investment has a 5% return each year and that the Fund's operating expenses remain the same. Although your actual costs may be higher or lower, based on these assumptions your costs would be:

	1 Year	3 Years	5 Years	10 Years
Investor A Shares	\$672	\$ 983	\$1,315	\$2,253
Investor B Shares	\$697	\$1,111	\$1,501	\$2,551
Investor C Shares	\$338	\$ 733	\$1,255	\$2,686
Institutional Shares	\$129	\$ 403	\$ 697	\$1,534

You would pay the following expenses if you did not redeem your shares:

	1 Year	3 Years	5 Years	10 Years
Investor B Shares	\$247	\$761	\$1,301	\$2,551
Investor C Shares	\$238	\$733	\$1,255	\$2,686

#### **Portfolio Turnover:**

The Fund pays transaction costs, such as commissions, when it buys and sells securities (or "turns over" its portfolio). A higher portfolio turnover rate may indicate higher transaction costs and may result in higher taxes when shares are held in a taxable account. These costs, which are not reflected in annual fund operating expenses or in the example, affect the Fund's performance. During the most recent fiscal year, the Fund's portfolio turnover rate was 66% of the average value of its portfolio.

# **Principal Investment Strategies of the Fund**

Under normal market conditions, Latin America Fund will invest at least 80% of its total assets in Latin American securities. The Fund emphasizes equity securities of companies of any market capitalization located in Latin America. The Fund will not seek to invest in a large number of countries in Latin America. Fund management chooses securities using a combination of "top down" and "bottom up" investment styles. "Top down" means that the Fund seeks to allocate its investments to markets that Fund management believes have the potential to outperform other markets due to economic factors such as government fiscal policies and the direction of interest rates and currency movements. "Bottom up" means that the Fund also selects investments based on Fund management's assessment of the earnings prospects of individual companies.

The Fund can invest in securities denominated in the currencies of Latin American countries or in other currencies.

Fund management may, when consistent with the Fund's investment objective, buy or sell options or futures on a security or an index of securities, or enter into interest rate or foreign currency transactions, including swaps (collectively, commonly known as derivatives). From time to time the Fund may invest in shares of companies through initial public offerings ("IPOs").

The Fund is classified as non-diversified under the Investment Company Act of 1940, as amended, which means that it can invest more of its assets in fewer companies than a diversified fund.

# Principal Risks of Investing in the Fund

Risk is inherent in all investing. The value of your investment in Latin America Fund, as well as the amount of return you receive on your investment, may fluctuate significantly from day to day and over time. You may lose part or all of your investment in the Fund or your investment may not perform as well as other similar investments. The following is a summary description of principal risks of investing in the Fund.

- **Depositary Receipts Risk** The issuers of unsponsored depositary receipts are not obligated to disclose information that is, in the United States, considered material. Therefore, there may be less information available regarding these issuers and there may not be a correlation between such information and the market value of the depositary receipts. Depositary receipts are generally subject to the same risks as the foreign securities that they evidence or into which they may be converted.
- **Derivatives Risk** The Fund's use of derivatives may reduce the Fund's returns and/or increase volatility. Volatility is defined as the characteristic of a security, an index or a market to fluctuate significantly in price within a short time period. A risk of the Fund's use of derivatives is that the fluctuations in their values may not correlate perfectly with the overall securities markets. Derivatives are also subject to counterparty risk, which is the risk that the other party in the transaction will not fulfill its contractual obligation. The possible lack of a liquid secondary market for derivatives and the resulting inability of the Fund to sell or otherwise close a derivatives position could expose the Fund to losses and could make derivatives more difficult for the Fund to value accurately. Valuation may be more difficult in times of market turmoil since many investors and market makers may be reluctant to purchase complex instruments or quote prices for them. Derivatives also may expose the Fund to greater risk and increase its costs. Certain transactions in derivatives involve substantial leverage risk and may expose the Fund to potential losses that exceed the amount originally invested by the Fund. Recent legislation calls for new regulation of the derivatives markets. The extent and impact of the regulation is not yet known and may not be known for some time. New regulation may make derivatives more costly, may limit the availability of derivatives, or may otherwise adversely affect the value or performance of derivatives.

- Emerging Markets Risk Emerging markets are riskier than more developed markets because they tend to develop unevenly and may never fully develop. Investments in emerging markets may be considered speculative. Emerging markets are more likely to experience hyperinflation and currency devaluations, which adversely affect returns to U.S. investors. In addition, many emerging securities markets have far lower trading volumes and less liquidity than developed markets.
- **Equity Securities Risk** Stock markets are volatile. The price of an equity security fluctuates based on changes in a company's financial condition and overall market and economic conditions.
- Foreign Securities Risk Foreign investments often involve special risks not present in U.S. investments that can increase the chances that the Fund will lose money. These risks include:
  - The Fund generally holds its foreign securities and cash in foreign banks and securities depositories, which may be recently organized or new to the foreign custody business and may be subject to only limited or no regulatory oversight.
  - Changes in foreign currency exchange rates can affect the value of the Fund's portfolio.
  - The economies of certain foreign markets may not compare favorably with the economy of the United States with respect to such issues as growth of gross national product, reinvestment of capital, resources and balance of payments position.
  - The governments of certain countries may prohibit or impose substantial restrictions on foreign investments in their capital markets or in certain industries.
  - Many foreign governments do not supervise and regulate stock exchanges, brokers and the sale of securities to the same extent as does the United States and may not have laws to protect investors that are comparable to U.S. securities laws.
  - Settlement and clearance procedures in certain foreign markets may result in delays in payment for or delivery of securities not typically associated with settlement and clearance of U.S. investments.
- Geographic Concentration Risk From time to time, the Fund may invest a substantial amount of its assets in issuers located in a single country or a limited number of countries. If the Fund concentrates its investments in this manner, it assumes the risk that economic, political and social conditions in those countries will have a significant impact on its investment performance. For example, as of the Fund's most recently ended fiscal year, the Fund was substantially invested in Brazil. See "Risks of Investing in Latin America Risks of Investing in Brazil" below. The Fund's investment performance may also be more volatile if it concentrates its investments in certain countries, especially emerging market countries.
- Leverage Risk Some transactions may give rise to a form of economic leverage. These transactions may include, among others, derivatives, and may expose the Fund to greater risk and increase its costs. The use of leverage may cause the Fund to liquidate portfolio positions when it may not be advantageous to do so to satisfy its obligations or to meet any required asset segregation requirements. Increases and decreases in the value of the Fund's portfolio will be magnified when the Fund uses leverage.
- Market Risk and Selection Risk Market risk is the risk that one or more markets in which the Fund invests will go down in value, including the possibility that the markets will go down sharply and unpredictably. Selection risk is the risk that the securities selected by Fund management will underperform the markets, the relevant indices or the securities selected by other funds with similar investment objectives and investment strategies. This means you may lose money.
- Mid Cap Securities Risk The securities of mid cap companies generally trade in lower volumes and are generally subject to greater and less predictable price changes than the securities of larger capitalization companies.
- "New Issues" Risk "New issues" are IPOs of equity securities. Securities issued in IPOs have no trading history, and information about the companies may be available for very limited periods. In addition, the prices of securities sold in IPOs may be highly volatile or may decline shortly after the initial public offering.
- Non-Diversification Risk The Fund is a non-diversified fund. Because the Fund may invest in securities of a smaller number of issuers, it may be more exposed to the risks associated with and developments affecting an individual issuer than a fund that invests more widely.
- **Risks of Investing in Latin America** The economies of Latin American countries have in the past experienced considerable difficulties, including high inflation rates and high interest rates. The emergence of Latin American economies and securities markets will require continued economic and fiscal discipline that has been lacking at times in the past, as well as stable political and social conditions. International economic conditions, particularly those in the United States, as well as world prices for oil and other commodities may also influence the development of the Latin American economies.

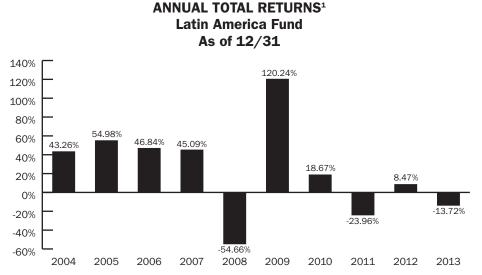
*Risks of Investing in Brazil* – Investments in Brazil are subject to special risks, including exposure to currency fluctuations, governmental restrictions on the outflow of profits to investors abroad, less liquidity, less developed or efficient trading markets, lack of comprehensive or publicly available company information, political instability and differing regulatory, accounting, auditing and financial standards. As an emerging market, the Brazilian market tends to be more volatile than the markets of more mature economies, and generally has a less diverse and less mature economic structure and a less stable political system than those of developed markets. Certain political, economic, legal and currency risks have contributed to a high level of price volatility in the Brazilian equity and currency markets and could adversely affect the Fund's performance. The Brazilian government has exercised, and continues to exercise, significant influence over the Brazilian economy, which may have a significant effect on Brazilian companies and on market conditions and prices of Brazilian securities.

■ Small Cap and Emerging Growth Securities Risk — Small cap or emerging growth companies may have limited product lines or markets. They may be less financially secure than larger, more established companies. They may depend on a more limited management group than larger capitalized companies.

#### **Performance Information**

The information shows you how Latin America Fund's performance has varied year by year and provides some indication of the risks of investing in the Fund. The table compares the Fund's performance to that of the MSCI Emerging Markets Latin America Index. As with all such investments, past performance (before and after taxes) is not an indication of future results. Sales charges are not reflected in the bar chart. If they were, returns would be less than those shown. However, the table includes all applicable fees and sales charges. Updated information on the Fund's performance, including its current net asset value, can be obtained by visiting http://www.blackrock.com/funds or can be obtained by phone at (800) 882-0052.

**Investor A Shares** 



During the ten-year period shown in the bar chart, the highest return for a quarter was 46.28% (quarter ended June 30, 2009) and the lowest return for a quarter was –36.23% (quarter ended December 31, 2008).

As of 12/31/13			
Average Annual Total Returns	1 Year	5 Years	<b>10 Years</b> <sup>1</sup>
BlackRock Latin America Fund, Inc. — Investor A			
Return Before Taxes	(18.25)%	12.00%	14.22%
Return After Taxes on Distributions	(18.10)%	11.66%	13.62%
Return After Taxes on Distributions and Sale of Shares	(9.94)%	9.58%	12.20%
BlackRock Latin America Fund, Inc. — Investor B			
Return Before Taxes	(18.34)%	11.96%	14.08%
BlackRock Latin America Fund, Inc. — Investor C			
Return Before Taxes	(15.27)%	12.30%	13.93%
BlackRock Latin America Fund, Inc. — Institutional			
Return Before Taxes	(13.49)%	13.53%	15.14%
MSCI Emerging Markets Latin America Index			
(Reflects no deduction for fees, expenses or taxes)	(13.36)%	12.15%	14.52%

<sup>1</sup> For the fiscal year ended November 30, 2007, a portion of the Fund's return for each share class consisted of a payment by the investment adviser in order to resolve a regulatory issue relating to an investment.

. . . . . . . . .

After-tax returns are calculated using the historical highest individual Federal marginal income tax rates and do not reflect the impact of state and local taxes. Actual after-tax returns depend on the investor's tax situation and may differ from those shown, and the after-tax returns shown are not relevant to investors who hold their shares through tax-deferred arrangements, such as 401(k) plans or individual retirement accounts. After-tax returns are shown for Investor A Shares only, and the after-tax returns for Investor B, Investor C and Institutional Shares will vary.

# **Investment Manager**

Latin America Fund's investment manager is BlackRock Advisors, LLC (previously defined as "BlackRock"). The Fund's sub-advisers are BlackRock International Limited and BlackRock Investment Management, LLC (together, the "Sub-Advisers"). Where applicable, "BlackRock" refers also to the Sub-Advisers.

# **Portfolio Manager**

Name	Portfolio Manager of the Fund Since	Title
William Landers, CFA	2002	Managing Director of BlackRock, Inc.

# **Purchase and Sale of Fund Shares**

You may purchase or redeem shares of Latin America Fund each day the New York Stock Exchange is open. To purchase or sell shares you should contact your Financial Intermediary, or, if you hold your shares through the Fund, you should contact the Fund by phone at (800) 441-7762, by mail (c/o BlackRock Funds, P.O. Box 9819, Providence, Rhode Island 02940-8019), or by the Internet at www.blackrock.com/funds. The Fund's initial and subsequent investment minimums generally are as follows, although the Fund may reduce or waive the minimums in some cases:

	Investor A and Investor C Shares	Investor B Shares	Institutional Shares
Minimum Initial Investment	<ul> <li>\$1,000 for all accounts except:</li> <li>\$250 for certain fee-based programs.</li> <li>\$100 for certain employer-sponsored retirement plans.</li> <li>\$50, if establishing an Automatic Investment Plan.</li> </ul>	Available only through exchanges and dividend reinvestments by current holders and for purchase by certain employer-sponsored retirement plans.	<ul> <li>\$2 million for institutions and individuals.</li> <li>Institutional Shares are available to clients of registered investment advisers who have \$250,000 invested in the Fund.</li> </ul>
Minimum Additional Investment	\$50 for all accounts (with the exception of certain employer- sponsored retirement plans which may have a lower minimum).	N/A	No subsequent minimum.

# **Tax Information**

Latin America Fund's dividends and distributions may be subject to Federal income taxes and may be taxed as ordinary income or capital gains, unless you are a tax-exempt investor or are investing through a retirement plan, in which case you may be subject to Federal income tax upon withdrawal from such tax-deferred arrangements.

# Payments to Broker/Dealers and Other Financial Intermediaries

If you purchase shares of Latin America Fund through a Financial Intermediary, the Fund and BlackRock Investments, LLC, the Fund's distributor, or its affiliates may pay the Financial Intermediary for the sale of Fund shares and related services. These payments may create a conflict of interest by influencing the Financial Intermediary and your individual financial professional to recommend the Fund over another investment. Ask your individual financial professional or visit your Financial Intermediary's website for more information.

# Details About the Funds

Included in this prospectus of BlackRock International Fund ("International Fund"), a series of BlackRock Series, Inc. (the "Corporation"), BlackRock Emerging Markets Fund, Inc. ("Emerging Markets Fund") and BlackRock Latin America Fund, Inc. ("Latin America Fund") (each of International Fund, Emerging Markets Fund and Latin America Fund, a "Fund" and, collectively, the "Funds") are sections that tell you about buying and selling shares, management information, shareholder features of the Funds and your rights as a shareholder.

International Fund is a "feeder" fund that invests all of its assets in a corresponding "master" portfolio, BlackRock Master International Portfolio (the "Master International Portfolio"), a series of BlackRock Master LLC (the "Master LLC"), a mutual fund that has the same investment objectives and strategies as the Fund. All investments will be made at the Master International Portfolio level. International Fund's investment results will correspond directly to the investment results of Master International Portfolio. For simplicity, sections of this prospectus relating to the International Fund use the term "Fund" or the name of the Fund to include Master International Portfolio.

# How Each Fund Invests

#### **International Fund**

#### **Investment Objective**

The investment objective of International Fund is to seek long-term capital growth through investments primarily in a diversified portfolio of equity securities of companies located outside the United States. In other words, the Fund tries to choose investments located outside the United States that will increase in value.

#### **Investment Process**

International Fund chooses investments predominantly using a "bottom up" investment style using a global sectorbased investment process.

In selecting securities, the Fund emphasizes those securities that Fund management believes are undervalued or have good prospects for earnings growth. A company's stock is considered to be undervalued when the stock's current price is less than what Fund management believes a share of the company is worth. Fund management feels a company's worth can be assessed by factors such as:

- financial resources;
- value of assets;
- sales and earnings growth;
- product development;
- quality of management; and
- overall business prospects.

A company's stock may become undervalued when most investors fail to perceive the company's strengths in one or more of these areas. A company whose earnings per share grow faster than inflation and the economy in general usually has a higher stock price over time than a company with slower earnings growth. The Fund's evaluation of the prospects for a company's industry or market sector is an important factor in evaluating a particular company's earnings potential. Current income from dividends and interest will not be an important consideration in selecting portfolio securities. Fund management analyzes individual stocks within specific sectors and compares them to investment opportunities in other areas of the market. Fund management then allocates the Fund's investments to those areas of each market that it believes provide the best combination of risk versus reward.

#### **Principal Investment Strategies**

International Fund will invest at least 75% of its total assets in global equity securities of any market capitalization, selected for their above-average return potential. The Fund primarily seeks to buy common stock but may also invest in preferred stock, convertible securities and other instruments. The Fund will allocate its assets among various regions and countries, including the United States (but in no less than three different countries). Under normal circumstances,

the Fund will allocate a substantial amount (approximately 40% or more — unless market conditions are not deemed favorable by BlackRock, in which case the Fund would invest at least 30%) of its total assets in securities (i) of foreign government issuers, (ii) of issuers organized or located outside the United States, (iii) of issuers which primarily trade in a market located outside the United States, or (iv) of issuers doing a substantial amount of business outside the United States, which the Fund considers to be companies that derive at least 50% of their revenue or profits from business outside the United States or have at least 50% of their sales or assets outside the United States. For temporary defensive purposes the Fund may deviate very substantially from the allocation described above.

Investment in fixed income securities will be made on an opportunistic basis. Securities will be identified based on factors such as relative value and earnings estimate revisions. The Fund may invest up to 25% of total assets in global fixed income securities, including corporate bonds, U.S. government debt securities, non-U.S. government and supranational debt securities, asset-backed securities, mortgage-backed securities, emerging market debt securities and non-investment grade debt securities (high yield or junk bonds). Split rated bonds will be considered to have the higher credit rating.

The Fund will invest in securities of non-U.S. issuers that can be U.S.-dollar based or non-U.S.-dollar based on a hedged or unhedged basis. The Fund may enter into currency transactions on a hedged or unhedged basis in order to seek total return.

The Fund may, when consistent with the Fund's investment objective, buy or sell options or futures on a security or an index of securities and may buy options on a currency or a basket of currencies, or enter into interest rate or foreign currency transactions, including swaps (collectively, commonly known as derivatives). An option is the right to buy or sell a security or an index of securities at a specific price on or before a specific date. A future is an agreement to buy or sell a security or an index of securities at a specific price on a specific date. A swap is an agreement whereby one party exchanges its right to receive or its obligation to pay one type of currency for another party's obligation to pay or its right to receive another type of currency in the future or for a period of time. The Fund typically uses derivatives as a substitute for taking a position in the underlying asset and/or as part of a strategy designed to reduce exposure to other risks, such as currency risk. The Fund may also use derivatives to enhance returns, in which case their use would involve leveraging risk. The Fund may seek to obtain market exposure to the securities in which it primarily invests by entering into a series of purchase and sale contracts or by using other investment techniques (such as reverse repurchase agreements or dollar rolls). The Fund may also use forward foreign currency exchange contracts (obligations to buy or sell a currency at a set rate in the future).

#### ABOUT THE PORTFOLIO MANAGEMENT TEAM OF INTERNATIONAL FUND

International Fund is managed by a team of financial professionals. James Bristow, CFA and Gareth Williams, CFA are the Fund's portfolio managers and are jointly and primarily responsible for the day-to-day management of the Fund. Please see "Management of the Funds — Portfolio Manager Information" for additional information about the portfolio management team.

# **Emerging Markets Fund**

#### **Investment Objective**

The investment objective of Emerging Markets Fund is to seek long-term capital appreciation by investing in securities, principally equity securities, of issuers in countries having smaller capital markets.

#### **Investment Process**

Fund management chooses securities using a fundamental, bottom-up research focused approach.

BlackRock considers a variety of factors when choosing the Fund's investments, including, but not limited to:

- Understanding and tracking the key drivers of growth;
- Evaluating the rate of acceleration and the visibility of each driver;
- Assessing the quality of governance in terms of management, balance sheet and cash flow; and
- Appraising the valuation in absolute terms and relative to history and to peers.

The Fund has no minimum holding period for investments and will buy or sell securities whenever Fund management sees an appropriate opportunity.

#### **Principal Investment Strategies**

Under normal market conditions, Emerging Markets Fund invests at least 80% of its net assets in equity securities of issuers located in countries with developing capital markets. This policy is a non-fundamental policy of the Fund and may not be changed without 60 days' notice to shareholders. Equity securities consist primarily of common and preferred stocks and depositary receipts, and include securities convertible into common stock and securities or other instruments whose price is linked to the value of common stock. The Fund primarily seeks to buy common stock.

The Fund considers an issuer to be located in a country that has a developing capital market if at least 50% of the issuer's assets, gross revenues or profits in any one of the last two years represents assets or activities located in such countries. The Fund will generally focus its investments on issuers in countries included within the MSCI Emerging Markets Index. The Fund normally invests in at least three countries at any given time. Except as described herein, there are no other limits on the geographic allocation of the Fund's investments. Because of the difficulty of investing substantial sums in some developing capital markets, in certain markets, the Fund may limit its investments to a relatively small number of large, actively-traded companies. The Fund can invest in securities denominated in either U.S. dollars or foreign currencies.

From time to time the Fund may invest in shares of companies through IPOs. The Fund may also invest in fixed income securities issued by companies and governments in countries with developing capital markets, as well as mezzanine investments.

The Fund may, when consistent with the Fund's investment objective, buy or sell options or futures on a security or an index of securities and may buy options on a currency or a basket of currencies, or enter into interest rate or foreign currency transactions, including swaps (collectively, commonly known as derivatives). An option is the right to buy or sell a security or an index of securities at a specific price on or before a specific date. A future is an agreement to buy or sell a security or an index of securities at a specific price on a specific date. A swap is an agreement whereby one party exchanges its right to receive or its obligation to pay one type of currency for another party's obligation to pay or its right to receive another type of currency in the future or for a period of time. The Fund typically uses derivatives as a substitute for taking a position in the underlying asset and/or as part of a strategy designed to reduce exposure to other risks, such as currency risk. The Fund may also use derivatives to enhance returns, in which case their use would involve leveraging risk. The Fund may seek to obtain market exposure to the securities in which it primarily invests by entering into a series of purchase and sale contracts or by using other investment techniques (such as reverse repurchase agreements or dollar rolls). The Fund may also use forward foreign currency exchange contracts (obligations to buy or sell a currency at a set rate in the future).

To gain exposure to certain securities or markets, the Fund may invest in participation notes issued by banks, brokerdealers and other financial institutions or other structured or derivative instruments that are designed to replicate, or otherwise provide exposure to, the performance of that security or market. Participation notes are typically used when a direct investment in the underlying security is restricted due to local regulations.

The Fund is classified as non-diversified under the Investment Company Act of 1940, as amended, which means that it can invest more of its assets in fewer companies than a diversified fund.

#### ABOUT THE PORTFOLIO MANAGEMENT TEAM OF EMERGING MARKETS FUND

Emerging Markets Fund is managed by a team of financial professionals. Luiz Soares and Dhiren Shah, CFA are the Fund's portfolio managers and are jointly and primarily responsible for the day-to-day management of the Fund. Please see "Management of the Funds — Portfolio Manager Information" for additional information about the portfolio management team.

#### **Latin America Fund**

#### **Investment Objective**

The investment objective of Latin America Fund is to seek long-term capital appreciation by investing primarily in Latin American equity and debt securities.

#### **Investment Process**

Fund management chooses securities using a combination of "top down" and "bottom up" investment styles. "Top down" means that Latin America Fund seeks to allocate its investments to markets that Fund management believes have the potential to outperform other markets due to economic factors, such as government fiscal policies and the

direction of interest rates and currency movements. "Bottom up" means that the Fund also selects investments based on Fund management's assessment of the earnings prospects of individual companies.

#### **Principal Investment Strategies**

Under normal circumstances, the Fund will invest at least 80% of its assets in Latin American securities. This policy is a non-fundamental policy of the Fund and may not be changed without 60 days' notice to shareholders. The Fund currently emphasizes equity securities of companies of any market capitalization. Equity securities consist of:

- common stock;
- preferred stock;
- securities convertible into common stock;
- derivative securities or instruments such as options (including warrants) and futures, the value of which is based on a common stock or group of common stocks; and
- depositary receipts.

The Fund considers Latin American markets to include Mexico, Central America, South America and the Spanish speaking islands of the Caribbean, including Puerto Rico. A security ordinarily will be considered to be a Latin American security when the company issuing the security is organized in Latin America, its primary trading market is in Latin America or the country issuing the security is located in Latin America. Other securities may be considered Latin American securities if they are denominated in a Latin American currency or if the issuer meets certain financial criteria. The Fund will generally not seek to invest in a large number of countries in Latin America, however, there are no limits on the geographic allocation of the Fund's investments within Latin America. Fund management, however, anticipates that a substantial portion of the Fund's investments will be in companies and governments in Argentina, Brazil, Chile, Colombia, Mexico, Peru and Venezuela. The Fund can invest in securities denominated in the currencies of Latin American countries or in other currencies.

The Fund may also buy debt securities issued by governmental entities, corporations, and financial institutions of Latin America and supranational organizations, however the Fund has historically invested in such securities on a very limited basis. From time to time the Fund may invest in shares of companies through IPOs.

The Fund is classified as non-diversified under the Investment Company Act of 1940, as amended, which means that it can invest more of its assets in fewer companies than a diversified fund.

#### ABOUT THE PORTFOLIO MANAGER OF LATIN AMERICA FUND

William Landers, CFA is the portfolio manager of Latin America Fund and is primarily responsible for the day-to-day management of the Fund. Please see "Management of the Funds — Portfolio Manager Information" for additional information about the portfolio manager.

#### **Other Strategies Applicable to the Funds**

In addition to the principal strategies discussed above, each Fund (except as noted below) may also invest or engage in the following investments/strategies:

- **Borrowing** Each Fund may borrow for temporary or emergency purposes or to settle securities transactions.
- Convertible Securities (International Fund and Latin America Fund) The Funds may invest in convertible securities. Convertible securities generally are debt securities or preferred stock that may be converted into common stock. Convertible securities typically pay current income as either interest (debt security convertibles) or dividends (preferred stock). A convertible security's value usually reflects both the stream of current income payments and the market value of the underlying common stock.
- Debt Securities Debt securities include fixed-income securities issued by companies, as well as U.S. and foreign sovereign debt obligations. When choosing debt securities, Fund management considers various factors including the credit quality of issuers and yield analysis. Each Fund may invest in debt securities that are rated below investment grade, which are commonly known as junk bonds. Emerging Markets Fund may also invest up to 20% of its assets in non-convertible debt securities. Non-convertible debt securities will generally be longer-term securities with the potential for capital appreciation through changes in interest rates, exchange rates or the general perception of the creditworthiness of issuers in certain countries. Emerging Markets Fund may invest a greater percentage of its assets in nonconvertible fixed income securities on occasion as a temporary defensive measure.

- **Depositary Receipts (International Fund)** The Fund may invest in securities of foreign issuers in the form of depositary receipts or other securities that are convertible into securities of foreign issuers. American Depositary Receipts are receipts typically issued by an American bank or trust company that evidence underlying securities issued by a foreign corporation. European Depositary Receipts (issued in Europe) and Global Depositary Receipts (issued throughout the world) each evidence a similar ownership arrangement. The Fund may invest in unsponsored depositary receipts.
- Foreign Exchange Transactions Each Fund may engage in foreign exchange transactions to seek to hedge against the risk of loss from changes in currency exchange rates, but Fund management cannot guarantee that it will be able to enter into such transactions or that such transactions will be effective.
- Illiquid/Restricted Securities Each Fund may invest up to 15% of its net assets in illiquid securities that it cannot sell within seven days at approximately current value. Each Fund may also invest in restricted securities, which are securities that cannot be offered for public resale unless registered under the applicable securities laws or that have a contractual restriction that prohibits or limits their resale (i.e., Rule 144A securities). They may include private placement securities that have not been registered under the applicable securities laws. Restricted securities may not be listed on an exchange and may have no active trading market and therefore may be considered to be illiquid. Rule 144A securities are restricted securities that can be resold to qualified institutional buyers but not to the general public and may be considered liquid securities.
- Indexed and Inverse Securities Each Fund may invest in securities that provide a return based on fluctuations in a stock or other financial index. For example, each Fund may invest in a security that increases in value with the price of a particular securities index. In some cases, the return of the security may be inversely related to the price of the index. This means that the value of the security will rise as the price of the index falls and vice versa. Although these types of securities can make it easier for the Fund to access certain markets or hedge risks of other assets held by the Fund, these securities are subject to the risks related to the underlying index or other assets.
- Investment Companies and Venture Capital Funds Each Fund has the ability to invest in other investment companies, such as exchange-traded funds, unit investment trusts, and open-end and closed-end funds. A Fund may invest in affiliated investment companies, including affiliated money market funds and affiliated exchange-traded funds. Emerging Markets Fund and Latin America Fund may each invest in venture capital funds.
- "New Issues" (International Fund) From time to time, the Fund may invest in shares of companies through initial public offerings ("IPOs").
- **Repurchase Agreements and Purchase and Sale Contracts** Each Fund may enter into certain types of repurchase agreements or purchase and sale contracts. Under a repurchase agreement, the seller agrees to repurchase a security at a mutually agreed-upon time and price. A purchase and sale contract is similar to a repurchase agreement, but purchase and sale contracts also provide that the purchaser receives any interest on the security paid during the period.
- Securities Lending Each Fund may lend securities with a value up to 331/3% of its total assets to financial institutions that provide cash or securities issued or guaranteed by the U.S. Government as collateral.
- Short Sales (Emerging Markets Fund and Latin America Fund)— Each Fund may engage in short sales, which are transactions in which the Fund sells securities borrowed from others with the expectation that the price of the security will fall before the Fund must purchase the security to return it to the lender. Each Fund may make short sales of securities, either as a hedge against potential declines in value of a portfolio security or to realize appreciation when a security that the Fund does not own declines in value. Each Fund will not make a short sale if, after giving effect to such sale, the market value of all securities sold short exceeds 20% of the value of its total assets. However, the Funds may make short sales "against the box" without being subject to this limitation. In this type of short sale, at the time of the sale, the Fund owns or has the immediate and unconditional right to acquire the identical securities at no additional cost.
- Short-Term Securities or Instruments (Emerging Markets Fund) The Fund can invest in high quality short-term U.S. dollar or non-U.S. dollar denominated fixed-income securities or other instruments, such as U.S. or foreign government securities, commercial paper and money market instruments issued by U.S. or foreign commercial banks or depository institutions. Fund management may increase the Fund's investment in these instruments in times of market volatility or when it believes that it is prudent or timely to be invested in lower yielding but less risky securities. Large investments in such securities or instruments may prevent the Fund from achieving its investment objective.
- Standby Commitment Agreements Standby commitment agreements commit the Fund, for a stated period of time, to purchase a stated amount of securities that may be issued and sold to the Fund at the option of the issuer.
- *Temporary Defensive Strategies* Each Fund may invest in short-term instruments, such as money market securities denominated in U.S. dollars or foreign currencies and repurchase agreements, for temporary emergency

purposes, including to meet redemptions. A Fund may also invest, without limit, in short-term investments, including money market funds, purchase high quality bonds or buy or sell derivatives to reduce exposure to equity markets when the Fund believes it is advisable to do so on a temporary defensive basis. Normally a portion of a Fund's assets would be held in these short-term instruments in anticipation of making investments in accordance with its investment objectives and strategies or to meet redemptions or when Fund management is unable to find attractive investments. Short-term investments and temporary defensive positions may limit the potential for growth in the value of your shares and may, therefore, limit a Fund's ability to achieve its investment objective.

- Warrants A warrant gives a Fund the right to buy stock. The warrant specifies the amount of underlying stock, the purchase (or "exercise") price and the date the warrant expires. A Fund has no obligation to exercise the warrant and buy the stock. A warrant has value only if a Fund is able to exercise it or sell it before it expires.
- When-Issued and Delayed Delivery Securities and Forward Commitments The purchase or sale of securities on a when-issued basis, on a delayed delivery basis or through a forward commitment involves the purchase or sale of securities by a Fund at an established price with payment and delivery taking place in the future. A Fund enters into these transactions to obtain what is considered an advantageous price to a Fund at the time of entering into the transaction.

#### **Investment Risks**

This section contains a discussion of the general risks of investing in the Funds. The "Investment Objectives and Policies" section in the Statement of Additional Information (the "SAI") also includes more information about the Fund, its investments and the related risks. As with any fund, there can be no guarantee that the Fund will meet its investment objective or that the Fund's performance will be positive for any period of time. An investment in the Fund is not an investment in any bank and is not insured or guaranteed by the Federal Deposit Insurance Corporation or by any bank or governmental agency.

#### Principal Risks of Investing in the Funds

- Convertible Securities Risk (Emerging Markets Fund Principal Risk; International Fund and Latin America Fund Other Risk) The market value of a convertible security performs like that of a regular debt security; that is, if market interest rates rise, the value of a convertible security usually falls. In addition, convertible securities are subject to the risk that the issuer will not be able to pay interest or dividends when due, and their market value may change based on changes in the issuer's credit rating or the market's perception of the issuer's creditworthiness. Since it derives a portion of its value from the common stock into which it may be converted, a convertible security is also subject to the same types of market and issuer risks that apply to the underlying common stock.
- Depositary Receipts Risk (Emerging Markets Fund and Latin America Fund Principal Risk; International Fund Other Risk) The issuers of unsponsored depositary receipts are not obligated to disclose information that is, in the United States, considered material. Therefore, there may be less information available regarding these issuers and there may not be a correlation between such information and the market value of the depositary receipts. Depositary receipts are generally subject to the same risks as the foreign securities that they evidence or into which they may be converted.
- Derivatives Risk Derivatives are volatile and involve significant risks, including:

*Volatility Risk* — The Fund's use of derivatives may reduce the Fund's returns and/or increase volatility. Volatility is defined as the characteristic of a security, an index or a market to fluctuate significantly in price within a short time period. A risk of the Fund's use of derivatives is that the fluctuations in their values may not correlate perfectly with the overall securities markets.

*Counterparty Risk* — Derivatives are also subject to counterparty risk, which is the risk that the other party in the transaction will not fulfill its contractual obligation.

*Market and Liquidity Risk* — Some derivatives are more sensitive to interest rate changes and market price fluctuations than other securities. The possible lack of a liquid secondary market for derivatives and the resulting inability of the Fund to sell or otherwise close a derivatives position could expose the Fund to losses and could make derivatives more difficult for the Fund to value accurately. The Fund could also suffer losses related to its derivatives positions as a result of unanticipated market movements, which losses are potentially unlimited. Finally, BlackRock may not be able to predict correctly the direction of securities prices, interest rates and other economic factors, which could cause the Fund's derivatives positions to lose value.

*Valuation Risk* — Valuation may be more difficult in times of market turmoil since many investors and market makers may be reluctant to purchase complex instruments or quote prices for them. Derivatives may also expose

the Fund to greater risk and increase its costs. Certain transactions in derivatives involve substantial leverage risk and may expose the Fund to potential losses that exceed the amount originally invested by the Fund.

*Hedging Risk* — When a derivative is used as a hedge against a position that the Fund holds, any loss generated by the derivative generally should be substantially offset by gains on the hedged investment, and vice versa. While hedging can reduce or eliminate losses, it can also reduce or eliminate gains. Hedges are sometimes subject to imperfect matching between the derivative and the underlying security, and there can be no assurance that the Fund's hedging transactions will be effective. The use of hedging may result in certain adverse tax consequences noted below.

*Tax Risk* — The federal income tax treatment of a derivative may not be as favorable as a direct investment in an underlying asset and may adversely affect the timing, character and amount of income the Fund realizes from its investments. As a result, a larger portion of the Fund's distributions may be treated as ordinary income rather than capital gains. In addition, certain derivatives are subject to mark-to-market or straddle provisions of the Internal Revenue Code of 1986, as amended (the "Internal Revenue Code"). If such provisions are applicable, there could be an increase (or decrease) in the amount of taxable dividends paid by the Fund. In addition, the tax treatment of certain derivatives, such as swaps, is unsettled and may be subject to future legislation, regulation or administrative pronouncements issued by the Internal Revenue Service ("IRS").

*Regulatory Risk* — Recent legislation calls for new regulation of the derivatives markets. The extent and impact of the regulation is not yet known and may not be known for some time. In particular, the Dodd-Frank Wall Street Reform Act (the "Reform Act") may make derivatives more costly, may limit the availability of derivatives, or may otherwise adversely affect the value or performance of derivatives. The Reform Act substantially increases regulation of the over-the-counter ("OTC") derivatives market and participants in that market, including imposing clearing and reporting requirements on transactions involving instruments that fall within the Reform Act's definition of "swap" and "security-based swap," which terms generally include OTC derivatives and imposing registration and potential substantive requirements on certain swap and security-based swap market participants. In addition, under the Reform Act, the Fund may be subject to additional recordkeeping and reporting requirements.

#### Risks Specific to Certain Derivatives Used by the Fund

*Swaps* — Swap agreements are two-party contracts entered into for periods ranging from a few weeks to more than one year. In a standard "swap" transaction, two parties agree to exchange the returns (or differentials in rates of return) earned or realized on particular predetermined investments or instruments, which can be adjusted for an interest factor. Swap agreements involve the risk that the party with whom the Fund has entered into the swap will default on its obligation to pay the Fund and the risk that the Fund will not be able to meet its obligations to pay the other party to the agreement.

*Forward Foreign Currency Exchange Contracts* — Forward foreign exchange transactions are OTC contracts to purchase or sell a specified amount of a specified currency or multinational currency unit at a price and future date set at the time of the contract. Forward foreign currency exchange contracts do not eliminate fluctuations in the value of non-U.S. securities but rather allow the Fund to establish a fixed rate of exchange for a future point in time. This strategy can have the effect of reducing returns and minimizing opportunities for gain.

Indexed and Inverse Securities – Indexed and inverse securities provide a potential return based on a particular index of value or interest rates. The Fund's return on these securities will be subject to risk with respect to the value of the particular index. These securities are subject to leverage risk and correlation risk. Certain indexed and inverse securities have greater sensitivity to changes in interest rates or index levels than other securities, and the Fund's investment in such instruments may decline significantly in value if interest rates or index levels move in a way Fund management does not anticipate.

*Futures* — Futures are standardized, exchange-traded contracts that obligate a purchaser to take delivery, and a seller to make delivery, of a specific amount of an asset at a specified future date at a specified price. The primary risks associated with the use of futures contracts and options are (a) the imperfect correlation between the change in market value of the instruments held by the Fund and the price of the futures contract or option; (b) possible lack of a liquid secondary market for a futures contract and the resulting inability to close a futures contract when desired; (c) losses caused by unanticipated market movements, which are potentially unlimited; (d) the investment advisor's inability to predict correctly the direction of securities prices, interest rates, currency exchange rates and other economic factors; and (e) the possibility that the counterparty will default in the performance of its obligations.

*Options* — An option is an agreement that, for a premium payment or fee, gives the option holder (the purchaser) the right but not the obligation to buy (a "call option") or sell (a "put option") the underlying asset (or settle for cash an amount based on an underlying asset, rate, or index) at a specified price (the "exercise price") during a period of time or on a specified date. Investments in options are considered speculative. When the Fund purchases an

option, it may lose the premium paid for it if the price of the underlying security or other assets decreased or remained the same (in the case of a call option) or increased or remained the same (in the case of a put option). If a put or call option purchased by the Fund were permitted to expire without being sold or exercised, its premium would represent a loss to the Fund. To the extent that the Fund writes or sells an option, if the decline or increase in the underlying asset is significantly below or above the exercise price of the written option, the Fund could experience a substantial loss.

*Risks of Investing in Participation Notes (Emerging Markets Fund)* — Investing in participation notes involves the same risks associated with a direct investment in the shares of the companies the notes seek to replicate. However, the performance results of participation notes will not replicate exactly the performance of the issuers or markets that the notes seek to replicate due to transaction costs and other expenses.

Investment in a participation note is not the same as investment in the constituent shares of the company and is subject to counterparty risk. A participation note represents only an obligation of the issuer to provide the Fund the economic performance equivalent to holding shares of an underlying security. A participation note does not provide any beneficial or equitable entitlement or interest in the relevant underlying security. In other words, shares of the underlying security are not in any way owned by the Fund. However each participation note synthetically replicates the economic benefit of holding shares in the underlying security. Because a participation note is an obligation of the issuer, rather than direct investment shares of the underlying security, the Fund may suffer losses potentially equal to the full value of the participation note if the issuer fails to perform its obligations.

Participation notes may be considered illiquid. The price, performance and liquidity of the participation note are all linked directly to the underlying security. The Fund's ability to redeem or exercise a participation note generally is dependent on the liquidity in the local trading market for the security underlying the participation note.

**Emerging Markets Risk** — The risks of foreign investments are usually much greater for emerging markets. Investments in emerging markets may be considered speculative. Emerging markets include those in countries defined as emerging or developing by the World Bank, the International Finance Corporation or the United Nations. Emerging markets are riskier than more developed markets because they tend to develop unevenly and may never fully develop. They are more likely to experience hyperinflation and currency devaluations, which adversely affect returns to U.S. investors. In addition, many emerging markets have far lower trading volumes and less liquidity than developed markets. Since these markets are often small, they may be more likely to suffer sharp and frequent price changes or long-term price depression because of adverse publicity, investor perceptions or the actions of a few large investors. In addition, traditional measures of investment value used in the United States, such as price to earnings ratios, may not apply to certain small markets. Also, there may be less publicly available information about issuers in emerging markets than would be available about issuers in more developed capital markets, and such issuers may not be subject to accounting, auditing and financial reporting standards and requirements comparable to those to which U.S. companies are subject.

Many emerging markets have histories of political instability and abrupt changes in policies. As a result, their governments are more likely to take actions that are hostile or detrimental to private enterprise or foreign investment than those of more developed countries, including expropriation of assets, confiscatory taxation, high rates of inflation or unfavorable diplomatic developments. In the past, governments of such nations have expropriated substantial amounts of private property, and most claims of the property owners have never been fully settled. There is no assurance that such expropriations will not reoccur. In such an event, it is possible that a Fund could lose the entire value of its investments in the affected market. Some countries have pervasiveness of corruption and crime that may hinder investments. Certain emerging markets may also face other significant internal or external risks, including the risk of war, and ethnic, religious and racial conflicts. In addition, governments in many emerging market countries participate to a significant degree in their economies and securities markets, which may impair investment and economic growth. National policies that may limit a Fund's investment opportunities include restrictions on investment in issuers or industries deemed sensitive to national interests.

Emerging markets may also have differing legal systems and the existence or possible imposition of exchange controls, custodial restrictions or other foreign or U.S. governmental laws or restrictions applicable to such investments. Sometimes, they may lack or be in the relatively early development of legal structures governing private and foreign investments and private property. Many emerging markets do not have income tax treaties with the United States, and as a result, investments by the Fund may be subject to higher withholding taxes in such countries. In addition, some countries with emerging markets may impose differential capital gains taxes on foreign investors.

Practices in relation to settlement of securities transactions in emerging markets involve higher risks than those in developed markets, in part because the Fund will need to use brokers and counterparties that are less well

capitalized, and custody and registration of assets in some countries may be unreliable. The possibility of fraud, negligence, undue influence being exerted by the issuer or refusal to recognize that ownership exists in some emerging markets, and, along with other factors, could result in ownership registration being completely lost. The Fund would absorb any loss resulting from such registration problems and may have no successful claim for compensation. In addition, communications between the United States and emerging market countries may be unreliable, increasing the risk of delayed settlements or losses of security certificates.

**Equity Securities Risk** — Common and preferred stocks represent equity ownership in a company. Stock markets are volatile. The price of equity securities will fluctuate and can decline and reduce the value of a portfolio investing in equities. The value of equity securities purchased by the Fund could decline if the financial condition of the companies the Fund invests in declines or if overall market and economic conditions deteriorate. The value of equity securities may also decline due to factors that affect a particular industry or industries, such as labor shortages or an increase in production costs and competitive conditions within an industry. In addition, the value may decline due to general market conditions, changes in the general outlook for corporate earnings, changes in interest or currency rates or generally adverse investor sentiment.

■ Foreign Securities Risk — Securities traded in foreign markets have often (though not always) performed differently from securities traded in the United States. However, such investments often involve special risks not present in U.S. investments that can increase the chances that the Fund will lose money. In particular, the Fund is subject to the risk that because there may be fewer investors on foreign exchanges and a smaller number of securities traded each day, it may be more difficult for the Fund to buy and sell securities on those exchanges. In addition, prices of foreign securities may go up and down more than prices of securities traded in the United States.

*Certain Risks of Holding Fund Assets Outside the United States* — The Fund generally holds its foreign securities and cash in foreign banks and securities depositories. Some foreign banks and securities depositories may be recently organized or new to the foreign custody business. In addition, there may be limited or no regulatory oversight of their operations. Also, the laws of certain countries limit the Fund's ability to recover its assets if a foreign bank, depository or issuer of a security, or any of their agents, goes bankrupt. In addition, it is often more expensive for the Fund to buy, sell and hold securities in certain foreign markets than in the United States. The increased expense of investing in foreign markets reduces the amount the Fund can earn on its investments and typically results in a higher operating expense ratio for the Fund than for investment companies invested only in the United States.

*Currency Risk* — Securities and other instruments in which the Fund invests may be denominated or quoted in currencies other than the U.S. dollar. For this reason, changes in foreign currency exchange rates can affect the value of the Fund's portfolio.

Generally, when the U.S. dollar rises in value against a foreign currency, a security denominated in that currency loses value because the currency is worth fewer U.S. dollars. Conversely, when the U.S. dollar decreases in value against a foreign currency, a security denominated in that currency gains value because the currency is worth more U.S. dollars. This risk, generally known as "currency risk," means that a strong U.S. dollar will reduce returns for U.S. investors while a weak U.S. dollar will increase those returns.

*Foreign Economy Risk* — The economies of certain foreign markets may not compare favorably with the economy of the United States with respect to such issues as growth of gross national product, reinvestment of capital, resources and balance of payments position. Certain foreign economies may rely heavily on particular industries or foreign capital and are more vulnerable to diplomatic developments, the imposition of economic sanctions against a particular country or countries, changes in international trading patterns, trade barriers and other protectionist or retaliatory measures. Investments in foreign markets may also be adversely affected by governmental actions such as the imposition of capital controls, nationalization of companies or industries, expropriation of assets or the imposition of punitive taxes. In addition, the governments of certain countries may prohibit or impose substantial restrictions on foreign investments in their capital markets or in certain industries. Any of these actions could severely affect securities prices or impair the Fund's ability to purchase or sell foreign securities or transfer the Fund's assets or income back into the United States, or otherwise adversely affect the Fund's operations.

Other potential foreign market risks include foreign exchange controls, difficulties in pricing securities, defaults on foreign government securities, difficulties in enforcing legal judgments in foreign courts and political and social instability. Diplomatic and political developments, including rapid and adverse political changes, social instability, regional conflicts, terrorism and war, could affect the economies, industries and securities and currency markets, and the value of the Fund's investments, in non-U.S. countries. These factors are extremely difficult, if not impossible, to predict and take into account with respect to the Fund's investments. *Governmental Supervision and Regulation/Accounting Standards* — Many foreign governments do not supervise and regulate stock exchanges, brokers and the sale of securities to the same extent as such regulations exist in the United States. They also may not have laws to protect investors that are comparable to U.S. securities laws. For example, some foreign countries may have no laws or rules against insider trading. Insider trading occurs when a person buys or sells a company's securities based on material nonpublic information about that company. In addition, some countries may have legal systems that may make it difficult for the Fund to vote proxies, exercise shareholder rights, and pursue legal remedies with respect to its foreign investments. Accounting standards in other countries are not necessarily the same as in the United States. If the accounting standards in another country do not require as much detail as U.S. accounting standards, it may be harder for Fund management to completely and accurately determine a company's financial condition.

*Settlement Risk* — Settlement and clearance procedures in certain foreign markets differ significantly from those in the United States. Foreign settlement and clearance procedures and trade regulations also may involve certain risks (such as delays in payment for or delivery of securities) not typically associated with the settlement of U.S. investments.

At times, settlements in certain foreign countries have not kept pace with the number of securities transactions. These problems may make it difficult for the Fund to carry out transactions. If the Fund cannot settle or is delayed in settling a purchase of securities, it may miss attractive investment opportunities and certain of its assets may be uninvested with no return earned thereon for some period. If the Fund cannot settle or is delayed in settling a sale of securities, it may lose money if the value of the security then declines or, if it has contracted to sell the security to another party, the Fund could be liable for any losses incurred.

*European Economic Risk (International Fund and Emerging Markets Fund)* — The European financial markets have recently experienced volatility and adverse trends due to concerns about economic downturns in, or rising government debt levels of, several European countries. These events may spread to other countries in Europe. These events may affect the value and liquidity of certain of the Fund's investments.

Responses to the financial problems by European governments, central banks and others, including austerity measures and reforms, may not work, may result in social unrest and may limit future growth and economic recovery or have other unintended consequences. Further defaults or restructurings by governments and others of their debt could have additional adverse effects on economies, financial markets and asset valuations around the world. In addition, one or more countries may abandon the Euro, the common currency of the European Union, and/or withdraw from the European Union. The impact of these actions, especially if they occur in a disorderly fashion, is not clear but could be significant and far reaching.

- Geographic Concentration Risk (International Fund and Latin America Fund) From time to time, the Fund may invest a substantial amount of its assets in issuers located in a single country or a limited number of countries. If the Fund concentrates its investments in this manner, it assumes the risk that economic, political and social conditions in those countries will have a significant impact on its investment performance. For example, as of Latin America Fund's most recently ended fiscal year, Latin America Fund was substantially invested in Brazil. See "Risks of Investing in Latin America Risks of Investing in Brazil" below. The Fund's investment performance may also be more volatile if it concentrates its investments in certain countries, especially emerging market countries.
- Leverage Risk Some transactions may give rise to a form of economic leverage. These transactions may include, among others, derivatives, and may expose the Fund to greater risk and increase its costs. As an open-end investment company registered with the Securities and Exchange Commission (the "SEC"), the Fund is subject to the federal securities laws, including the Investment Company Act of 1940, as amended (the "Investment Company Act"), the rules thereunder, and various SEC and SEC staff interpretive positions. In accordance with these laws, rules and positions, the Fund must "set aside" liquid assets (often referred to as "asset segregation"), or engage in other SEC- or staff-approved measures, to "cover" open positions with respect to certain kinds of instruments. The use of leverage may cause the Fund to liquidate portfolio positions when it may not be advantageous to do so to satisfy its obligations or to meet any required asset segregation requirements. Increases and decreases in the value of the Fund's portfolio will be magnified when the Fund uses leverage.
- Market Risk and Selection Risk Market risk is the risk that one or more markets in which the Fund invests will go down in value, including the possibility that the markets will go down sharply and unpredictably. Selection risk is the risk that the securities selected by Fund management will underperform the markets, the relevant indices or the securities selected by other funds with similar investment objectives and investment strategies. This means you may lose money.
- *Mid Cap Securities Risk (International Fund and Latin America Fund)* The securities of mid cap companies generally trade in lower volumes and are generally subject to greater and less predictable price changes than the securities of larger capitalization companies.

"New Issues" Risk (Emerging Markets Fund and Latin America Fund Principal Risk; International Fund Other Risk) — "New issues" are IPOs of equity securities. Investments in companies that have recently gone public have the potential to produce substantial gains for the Fund. However, there is no assurance that the Fund will have access to profitable IPOs and therefore investors should not rely on these past gains as an indication of future performances. The investment performance of the Fund during periods when it is unable to invest significantly or at all in IPOs may be lower than during periods when the Fund is able to do so. In addition, as the Fund increases in size, the impact of IPOs on the Fund's performance will generally decrease. Securities issued in IPOs are subject to many of the same risks as investing in companies with smaller market capitalizations. Securities issued in IPOs have no trading history, and information about the companies may be available for very limited periods. In addition, the prices of securities sold in IPOs may be highly volatile or may decline shortly after the initial public offering. When an initial public offering is brought to the market, availability may be limited and the Fund may not be able to buy any shares at the offering price, or, if it is able to buy shares, it may not be able to buy as many shares at the offering price, as it would like.

■ Non-Diversification Risk (Emerging Markets Fund and Latin America Fund) — Each Fund is a non-diversified fund. Because the Fund may invest in securities of a smaller number of issuers, it may be more exposed to the risks associated with and developments affecting an individual issuer than a fund that invests more widely.

**Risks of Investing in Latin America (Latin America Fund)** — The economies of Latin American countries have in the past experienced considerable difficulties, including high inflation rates and high interest rates. The emergence of Latin American economies and securities markets will require continued economic and fiscal discipline that has been lacking at times in the past, as well as stable political and social conditions. International economic conditions, particularly those in the United States, as well as world prices for oil and other commodities may also influence the development of the Latin American economies.

Some Latin American currencies have experienced steady devaluations relative to the U.S. dollar and certain Latin American countries have had to make major adjustments in their currencies from time to time. In addition, governments of many Latin American countries have exercised and continue to exercise substantial influence over many aspects of the private sector. Governmental actions in the future could have a significant effect on economic conditions in Latin American countries, which could affect the companies in which the Fund invests and, therefore, the value of Fund shares. As noted, in the past, many Latin American countries have experienced substantial, and in some periods extremely high, rates of inflation for many years. For companies that keep accounting records in the local currency, inflation accounting rules in some Latin American countries require, for both tax and accounting purposes, that certain assets and liabilities be restated on the company's balance sheet in order to express items in terms of currency of constant purchasing power. Inflation accounting may indirectly generate losses or profits for certain Latin American companies. Inflation and rapid fluctuations in inflation rates have had, and could, in the future, have very negative effects on the economies and securities markets of certain Latin American countries.

Substantial limitations may exist in certain countries with respect to the Fund's ability to repatriate investment income, capital or the proceeds of sales of securities. The Fund could be adversely affected by delays in, or a refusal to grant, any required governmental approval for repatriation of capital, as well as by the application to the Fund of any restrictions on investments. The Fund will not invest more than 15% of its net assets in securities that are subject to material legal restrictions on repatriation.

Certain Latin American countries have entered into regional trade agreements that are designed to, among other things, reduce barriers between countries, increase competition among companies and reduce government subsidies in certain industries. No assurance can be given that these changes will be successful in the long term, or that these changes will result in the economic stability intended. There is a possibility that these trade arrangements will not be fully implemented, or will be partially or completely unwound. It is also possible that a significant participant could choose to abandon a trade agreement, which could diminish its credibility and influence. Any of these occurrences could have adverse effects on the markets of both participating and non-participating countries, including sharp appreciation or depreciation of participants' national currencies and a significant increase in exchange rate volatility, a resurgence in economic protectionism, an undermining of confidence in the Latin American markets, an undermining of Latin American economic stability, the collapse or slowdown of the drive towards Latin American economic unity, and/ or reversion of the attempts to lower government debt and inflation rates that were introduced in anticipation of such trade agreements. Such developments could have an adverse impact on the Fund's investments in Latin America generally or in specific countries participating in such trade agreements.

Other Latin American market risks include foreign exchange controls, difficulties in pricing securities, defaults on sovereign debt, difficulties in enforcing favorable legal judgments in local courts and political and social instability. Legal remedies available to investors in certain Latin American countries may be less extensive than those available to investors in the United States or other foreign countries.

*Risks of Investing in Brazil (Latin America Fund)* – Investments in Brazil are subject to special risks, including exposure to currency fluctuations, governmental restrictions on the outflow of profits to investors abroad, less liquidity, less developed or efficient trading markets, lack of comprehensive or publicly available company information, political instability and differing regulatory, accounting, auditing and financial standards. As an emerging market, the Brazilian market tends to be more volatile than the markets of more mature economies, and generally has a less diverse and less mature economic structure and a less stable political system than those of developed markets. Certain political, economic, legal and currency risks have contributed to a high level of price volatility in the Brazilian equity and currency markets and could adversely affect the Fund's performance. The Brazilian government has exercised, and continues to exercise, significant influence over the Brazilian economy, which may have a significant effect on Brazilian companies and on market conditions and prices of Brazilian securities.

Small Cap and Emerging Growth Securities Risk (Emerging Markets Fund and Latin America Fund Principal Risk; International Fund Other Risk) — Small cap or emerging growth companies may have limited product lines or markets. They may be less financially secure than larger, more established companies. They may depend on a small number of key personnel. If a product fails or there are other adverse developments, or if management changes, the Fund's investment in a small cap or emerging growth company may lose substantial value. In addition, it is more difficult to get information on smaller companies, which tend to be less well known, have shorter operating histories, do not have significant ownership by large investors and are followed by relatively few securities analysts.

The securities of small cap or emerging growth companies generally trade in lower volumes and are subject to greater and more unpredictable price changes than larger cap securities or the market as a whole. In addition, small cap and emerging growth securities may be particularly sensitive to changes in interest rates, borrowing costs and earnings. Investing in small cap or emerging growth securities requires a longer term view.

#### **Other Risks of Investing in the Funds**

Each Fund (unless otherwise noted) may also be subject to certain other risks associated with its investments and investment strategies, including:

- **Borrowing Risk** Borrowing may exaggerate changes in the net asset value of Fund shares and in the return on the Fund's portfolio. Borrowing will cost the Fund interest expense and other fees. The costs of borrowing may reduce the Fund's return. Borrowing may cause the Fund to liquidate positions when it may not be advantageous to do so to satisfy its obligations.
- Debt Securities Risk Debt securities, such as bonds, involve credit risk. Credit risk is the risk that the borrower will not make timely payments of principal and interest. Changes in an issuer's credit rating or the market's perception of an issuer's creditworthiness may also affect the value of the Fund's investment in that issuer. The degree of credit risk depends on the issuer's financial condition and on the terms of the securities. Debt securities are also subject to interest rate risk. Interest rate risk is the risk that the value of a debt security may fall when interest rates rise. In general, the market price of debt securities with longer maturities will go up or down more in response to changes in interest rates than the market price of shorter term securities. The Fund may be subject to greater risk of rising interest rates due to the current period of historically low rates.
- **Expense Risk** Fund expenses are subject to a variety of factors, including fluctuations in the Fund's net assets. Accordingly, actual expenses may be greater or less than those indicated. For example, to the extent that the Fund's net assets decrease due to market declines or redemptions, the Fund's expenses will increase as a percentage of Fund net assets. During periods of high market volatility, these increases in the Fund's expense ratio could be significant.
- High Portfolio Turnover Risk (International Fund and Emerging Markets Fund) The Fund may engage in active and frequent trading of its portfolio securities. High portfolio turnover (more than 100%) may result in increased transaction costs to the Fund, including brokerage commissions, dealer mark-ups and other transaction costs on the sale of the securities and on reinvestment in other securities. The sale of Fund portfolio securities may result in the realization and/or distribution to shareholders of higher capital gains or losses as compared to a fund with less active trading policies. These effects of higher than normal portfolio turnover may adversely affect Fund performance.
- Investment in Other Investment Companies Risk As with other investments, investments in other investment companies are subject to market and selection risk. In addition, if the Fund acquires shares of investment companies, including ones affiliated with the Fund, shareholders bear both their proportionate share of expenses in the Fund (including management and advisory fees) and, indirectly, the expenses of the investment companies. To the extent the Fund is held by an affiliated fund, the ability of the Fund itself to hold other investment companies may be limited.

- Junk Bonds Risk Although junk bonds generally pay higher rates of interest than investment grade bonds, junk bonds are high risk investments that may cause income and principal losses for the Fund. The major risks of junk bond investments include:
  - Junk bonds may be issued by less creditworthy issuers. Issuers of junk bonds may have a larger amount of outstanding debt relative to their assets than issuers of investment grade bonds. In the event of an issuer's bankruptcy, claims of other creditors may have priority over the claims of junk bond holders, leaving few or no assets available to repay junk bond holders.
  - Prices of junk bonds are subject to extreme price fluctuations. Adverse changes in an issuer's industry and general economic conditions may have a greater impact on the prices of junk bonds than on other higher rated fixed-income securities.
  - Issuers of junk bonds may be unable to meet their interest or principal payment obligations because of an economic downturn, specific issuer developments, or the unavailability of additional financing.
  - Junk bonds frequently have redemption features that permit an issuer to repurchase the security from the Fund before it matures. If the issuer redeems junk bonds, the Fund may have to invest the proceeds in bonds with lower yields and may lose income.
  - Junk bonds may be less liquid than higher rated fixed-income securities, even under normal economic conditions. There are fewer dealers in the junk bond market, and there may be significant differences in the prices quoted for junk bonds by the dealers. Because they are less liquid, judgment may play a greater role in valuing certain of the Fund's securities than is the case with securities trading in a more liquid market.
  - The Fund may incur expenses to the extent necessary to seek recovery upon default or to negotiate new terms with a defaulting issuer.

The credit rating of a high yield security does not necessarily address its market value risk. Ratings and market value may change from time to time, positively or negatively, to reflect new developments regarding the issuer.

- Liquidity Risk Liquidity risk exists when particular investments are difficult to purchase or sell. The Fund's investment in illiquid securities may reduce the returns of the Fund because it may be difficult to sell the illiquid securities at an advantageous time or price. To the extent that the Fund's principal investment strategies involve derivatives or securities with substantial market and/or credit risk, the Fund will tend to have the greatest exposure to liquidity risk. Liquid investments may become illiquid after purchase by the Fund, particularly during periods of market turmoil. Illiquid investments may be harder to value, especially in changing markets, and if the Fund is forced to sell these investments to meet redemption requests or for other cash needs, the Fund may suffer a loss. In addition, when there is illiquidity in the market for certain securities, the Fund, due to limitations on illiquid investments, may be subject to purchase and sale restrictions.
- Repurchase Agreements and Purchase and Sale Contracts Risks If the other party to a repurchase agreement or purchase and sale contract defaults on its obligation under the agreement, the Fund may suffer delays and incur costs or lose money in exercising its rights under the agreement. If the seller fails to repurchase the security in either situation and the market value of the security declines, the Fund may lose money.
- Securities Lending Risk Securities lending involves the risk that the borrower may fail to return the securities in a timely manner or at all. As a result, the Fund may lose money and there may be a delay in recovering the loaned securities. The Fund could also lose money if it does not recover the securities and/or the value of the collateral falls, including the value of investments made with cash collateral. These events could trigger adverse tax consequences for the Fund.
- Short Sales Risk (Emerging Markets Fund and Latin America Fund) Because making short sales in securities that it does not own exposes the Fund to the risks associated with those securities, such short sales involve speculative exposure risk. The Fund will incur a loss as a result of a short sale if the price of the security increases between the date of the short sale and the date on which the Fund replaces the security sold short. The Fund will realize a gain if the security declines in price between those dates. As a result, if the Fund makes short sales in securities that increase in value, it will likely underperform similar funds that do not make short sales in securities they do not own. There can be no assurance that the Fund will be able to close out a short sale position at any particular time or at an acceptable price. Although the Fund's gain is limited to the amount at which it sold a security short, its potential loss is limited only by the maximum attainable price of the security, less the price at which the security was sold. The Fund may also pay transaction costs and borrowing fees in connection with short sales.
- Sovereign Debt Risk Sovereign debt instruments are subject to the risk that a governmental entity may delay or refuse to pay interest or repay principal on its sovereign debt, due, for example, to cash flow problems, insufficient foreign currency reserves, political considerations, the relative size of the governmental entity's debt position in

relation to the economy or the failure to put in place economic reforms required by the International Monetary Fund or other multilateral agencies. If a governmental entity defaults, it may ask for more time in which to pay or for further loans. There is no legal process for collecting sovereign debt that a government does not pay nor are there bankruptcy proceedings through which all or part of the sovereign debt that a governmental entity has not repaid may be collected.

- **Standby Commitment Agreements Risk** Standby commitment agreements involve the risk that the security the Fund buys will lose value prior to its delivery to the Fund and will no longer be worth what the Fund has agreed to pay for it. These agreements also involve the risk that if the security goes up in value, the counterparty will decide not to issue the security. In this case, the Fund loses both the investment opportunity for the assets it set aside to pay for the security and any gain in the security's price.
- Warrants Risk If the price of the underlying stock does not rise above the exercise price before the warrant expires, the warrant generally expires without any value and the Fund will lose any amount it paid for the warrant. Thus, investments in warrants may involve substantially more risk than investments in common stock. Warrants may trade in the same markets as their underlying stock; however, the price of the warrant does not necessarily move with the price of the underlying stock.
- When-Issued and Delayed Delivery Securities and Forward Commitments Risk When-issued and delayed delivery securities and forward commitments involve the risk that the security the Fund buys will lose value prior to its delivery. There also is the risk that the security will not be issued or that the other party to the transaction will not meet its obligation. If this occurs, the Fund may lose both the investment opportunity for the assets it set aside to pay for the security and any gain in the security's price.

# Account Information

# How to Choose the Share Class that Best Suits Your Needs

Each Fund currently offers multiple share classes (Investor A, Investor B, Investor C and Institutional Shares in this prospectus for each of Emerging Markets Fund and Latin America Fund; Investor A, Investor B, Investor C, Institutional and Class R Shares in this prospectus for International Fund), each with its own sales charge and expense structure, allowing you to invest in the way that best suits your needs. Each share class represents an ownership interest in the same investment portfolio of the particular Fund. When you choose your class of shares, you should consider the size of your investment and how long you plan to hold your shares. Either your financial professional or your selected securities dealer, broker, investment adviser, service provider or industry professional ("financial intermediary") can help you determine which share class is best suited to your personal financial goals. Investor A Shares, Investor B Shares and Investor C Shares are sometimes referred to herein collectively as "Investor Shares."

For example, if you select Institutional Shares of a Fund, you will not pay any sales charge. However, only certain investors may buy Institutional Shares. If you select Investor A Shares of a Fund, you generally pay a sales charge at the time of purchase and an ongoing service fee of 0.25% per year. You may be eligible for a sales charge reduction or waiver.

If you select Investor C or Class R Shares (if available for your Fund), you will invest the full amount of your purchase price, but you will be subject to a distribution fee of 0.75% per year for Investor C Shares and 0.25% per year for Class R Shares, and a service fee of 0.25% per year for both classes of shares under a plan adopted pursuant to Rule 12b-1 under the Investment Company Act. Because these fees are paid out of the Fund's assets on an ongoing basis, over time these fees increase the cost of your investment and may cost you more than paying other types of sales charges. In addition, you may be subject to a deferred sales charge when you sell Investor C Shares within one year. Classes with lower expenses will have higher net asset values and dividends relative to other share classes.

Investor B Shares are offered on a very limited basis as described below. Investor B Shares are subject to ongoing service and distribution fees and may be subject to a deferred sales charge.

Each Fund's shares are distributed by BlackRock Investments, LLC (the "Distributor"), an affiliate of BlackRock.

The table on the following pages summarizes key features of each of the share classes offered by this prospectus.

# Share Classes at a Glance<sup>1</sup>

	Investor A	Investor B	Investor C <sup>2,3</sup>	Institutional	Class R <sup>4</sup>
Availability	Generally available through Financial Intermediaries.	Available only through exchanges and dividend reinvestments by current holders and for purchase by certain employer- sponsored retirement plans.	Generally available through Financial Intermediaries.	Limited to certain investors, including: • Current Institutional shareholders that meet certain requirements. • Certain employer- sponsored retirement plans. • Participants in certain programs sponsored by BlackRock or its affiliates or other Financial Intermediaries. • Certain employees of BlackRock or its affiliates.	Available only to certain employer- sponsored retirement plans.
Minimum Investment	<ul> <li>\$1,000 for all accounts except:</li> <li>\$250 for certain fee-based programs.</li> <li>\$100 for certain employer- sponsored retirement plans.</li> <li>\$50, if establishing an Automatic Investment Plan ("AIP").</li> </ul>	Investor B Shares are not generally available for purchase (see above).	<ul> <li>\$1,000 for all accounts except:</li> <li>\$250 for certain fee-based programs.</li> <li>\$100 for certain employer-sponsored retirement plans.</li> <li>\$50, if establishing an AIP.</li> </ul>	<ul> <li>\$2 million for institutions and individuals.</li> <li>Institutional Shares are available to clients of registered investment advisers who have \$250,000 invested in the Fund.</li> </ul>	•\$100 for all accounts.
Initial Sales Charge?	Yes. Payable at time of purchase. Lower sales charges are available for larger investments.	No. Entire purchase price is invested in shares of the Fund.	No. Entire purchase price is invested in shares of the Fund.	No. Entire purchase price is invested in shares of the Fund.	No. Entire purchase price is invested in shares of the Fund.
Deferred Sales Charge?	No. (May be charged for purchases of \$1 million or more that are redeemed within 18 months.)	Yes. Payable if you redeem within six years of purchase.	Yes. Payable if you redeem within one year of purchase.	No.	No.
Distribution and Service (12b-1) Fees?	No Distribution Fee. 0.25% Annual Service Fee.	0.75% Annual Distribution Fee. 0.25% Annual Service Fee.	0.75% Annual Distribution Fee. 0.25% Annual Service Fee.	No.	0.25% Annual Distribution Fee. 0.25% Annual Service Fee.
<b>Redemption Fees?</b>	No.	No.	No.	No.	No.
Conversion to Investor A Shares?	N/A	Yes, automatically after approximately eight years.	No.	No.	No.

	Investor A	Investor B	Investor C <sup>2,3</sup>	Institutional	Class R⁴
Advantage	Makes sense for investors who are eligible to have the sales charge reduced or eliminated or who have a long-term investment horizon because there are no ongoing distribution fees.	No up-front sales charge so you start off owning more shares.	No up-front sales charge so you start off owning more shares. These shares may make sense for investors who have a shorter investment horizon relative to Investor A Shares.	No up-front sales charge so you start off owning more shares. No distribution or service fees.	No up-front sales charge so you start off owning more shares.
Disadvantage	You pay a sales charge up-front, and therefore you start off owning fewer shares.	Limited availability. You pay ongoing distribution fees each year you own Investor B Shares, which means that over the long term you can expect higher total fees per share than Investor A Shares and, as a result, lower total performance.	You pay ongoing distribution fees each year you own Investor C Shares, which means that over the long term you can expect higher total fees per share than Investor A Shares and, as a result, lower total performance.	Limited availability.	Limited availability. You pay ongoing distribution fees each year you own Class R Shares, which means that over the long term you can expect higher total fees per share than Investor A Shares and, as a result, lower total performance. Class R Shares do not convert to Investor A Shares, so you will continue paying the ongoing distribution fees as long as you hold Class R Shares.

<sup>1</sup> Please see "Details About the Share Classes" for more information about each share class.

<sup>2</sup> If you establish a new account directly with a Fund and do not have a Financial Intermediary associated with your account, you may only invest in Investor A Shares. Applications without a Financial Intermediary that select Investor C Shares will not be accepted.

<sup>3</sup> A Fund will not accept a purchase order of \$500,000 or more for Investor C Shares. Your Financial Intermediary may set a lower maximum for Investor C Shares.

<sup>4</sup> Class R Shares are currently offered only by International Fund.

The following pages will cover the additional details of each share class, including the Institutional Shares requirements, the sales charge table for Investor A Shares, reduced sales charge information, Investor B and Investor C Share CDSC information, and sales charge waivers.

More information about existing sales charge reductions and waivers is available free of charge in a clear and prominent format via hyperlink at www.blackrock.com and in the SAI, which is available on the website or on request.

# **Details About the Share Classes**

#### Investor A Shares — Initial Sales Charge Option

The following table shows the front-end sales charges that you may pay if you buy Investor A Shares. The offering price for Investor A Shares includes any front-end sales charge. The front-end sales charge expressed as a percentage of the offering price may be higher or lower than the charge described below due to rounding. Similarly, any contingent deferred sales charge paid upon certain redemptions of Investor A Shares expressed as a percentage of the applicable redemption amount may be higher or lower than the charge described below due to rounding. You may qualify for a reduced front-end sales charge. Purchases of Investor A Shares at certain fixed dollar levels, known as "breakpoints," cause a reduction in the front-end sales charge. Once you achieve a breakpoint, you pay that sales charge on your entire purchase amount (and not just the portion above the breakpoint). If you select Investor A Shares, you will pay a sales charge at the time of purchase as shown in the following table.

Sales Charge as a % of Offering Price	Sales Charge as a % of Your Investment <sup>1</sup>	Dealer Compensation as a % of Offering Price
5.25%	5.54%	5.00%
4.75%	4.99%	4.50%
4.00%	4.17%	3.75%
3.00%	3.09%	2.75%
2.50%	2.56%	2.25%
2.00%	2.04%	1.75%
1.50%	1.52%	1.25%
0.00%	0.00%	<u>2</u>
	as a % of Offering Price           5.25%           4.75%           4.00%           3.00%           2.50%           2.00%           1.50%	as a % of Offering Price         as a % of Your Investment <sup>1</sup> 5.25%         5.54%           4.75%         4.99%           4.00%         4.17%           3.00%         3.09%           2.50%         2.56%           2.00%         2.04%           1.50%         1.52%

<sup>1</sup> Rounded to the nearest one-hundredth percent.

<sup>2</sup> If you invest \$1,000,000 or more in Investor A Shares, you will not pay an initial sales charge. In that case, BlackRock compensates the Financial Intermediary from its own resources. However, if you redeem your shares within 18 months after purchase, you may be charged a deferred sales charge of 1.00% of the lesser of the original cost of the shares being redeemed or your redemption proceeds. Such deferred sales charge may be waived in connection with certain fee-based programs.

No initial sales charge applies to Investor A Shares that you buy through reinvestment of Fund dividends or capital gains.

#### **Sales Charges Reduced or Eliminated for Investor A Shares**

There are several ways in which the sales charge can be reduced or eliminated. Purchases of Investor A Shares at certain fixed dollar levels, known as "breakpoints," cause a reduction in the front-end sales charge (as described above in the "Investor A Shares — Initial Sales Charge Option" section). Additionally, the front-end sales charge can be reduced or eliminated through one or a combination of the following: a Letter of Intent, the right of accumulation, the reinstatement privilege (described under "Account Services and Privileges"), or a waiver of the sales charge (described below).

Reductions or eliminations through a Letter of Intent or right of accumulation will apply to the value of all qualifying holdings in shares of mutual funds sponsored and advised by BlackRock or its affiliates ("BlackRock Funds") owned by (a) the investor, or (b) the investor's spouse and any children and a trust, custodial account or fiduciary account for the benefit of any such individuals. For this purpose, the value of an investor's holdings means the offering price of the newly purchased shares (including any applicable sales charge) plus the current value (including any sales charges paid) of all other shares the investor already holds taken together.

**Qualifying Holdings** — Investor Shares, Institutional Shares (in most BlackRock Funds) and investments in the BlackRock CollegeAdvantage 529 Program

Qualifying Holdings may include shares held in accounts held at a Financial Intermediary, including personal accounts, certain retirement accounts, UGMA/UTMA accounts, Joint Tenancy accounts, trust accounts and Transfer on Death accounts, as well as shares purchased by a trust of which the investor is a beneficiary. For purposes of the Letter of Intent and right of accumulation, the investor may not combine with the investor's other holdings shares held in pension, profit sharing or other employer-sponsored retirement plans if those shares are held in the name of a nominee or custodian.

In order to receive a reduced sales charge, at the time an investor purchases shares of a Fund, the investor should inform the Financial Intermediary and/or BlackRock Funds of any other shares of a Fund or any other BlackRock Fund that qualify for a reduced sales charge. Failure by the investor to notify the Financial Intermediary or BlackRock Funds may result in the investor not receiving the sales charge reduction to which the investor is otherwise entitled.

The Financial Intermediary or BlackRock Funds may request documentation — including account statements and records of the original cost of the shares owned by the investor, the investor's spouse and/or children showing that the investor qualifies for a reduced sales charge. The investor should retain these records because — depending on where an account is held or the type of account — the Fund and/or the Financial Intermediary or BlackRock Funds may not be able to maintain this information.

For more information, see the SAI or contact your Financial Intermediary.

#### **Letter of Intent**

An investor may qualify for a reduced front-end sales charge immediately by signing a "Letter of Intent" stating the investor's intention to buy a specified amount of Investor A, Investor C or Institutional Shares and/or make an investment through the BlackRock CollegeAdvantage 529 Program in one or more BlackRock Funds within the next 13

months that would, if bought all at once, qualify the investor for a reduced sales charge. The initial investment must meet the minimum initial purchase requirement. The 13-month Letter of Intent period commences on the day that the Letter of Intent is received by the Fund, and the investor must tell the Fund that later purchases are subject to the Letter of Intent. Purchases submitted prior to the date the Letter of Intent is received by the Fund are not counted toward the sales charge reduction. During the term of the Letter of Intent, the Fund will hold Investor A Shares representing up to 5% of the indicated amount in an escrow account for payment of a higher sales load if the full amount indicated in the Letter of Intent is not purchased. If the full amount indicated is not purchased within the 13-month period, and the investor does not pay the higher sales load within 20 days, the Fund will redeem enough of the Investor A Shares held in escrow to pay the difference.

#### **Right of Accumulation**

Investors have a "right of accumulation" under which the current value of an investor's existing Investor A and A1, Investor B, B1 and B3, Investor C, C1, C2 and C3, and Institutional Shares in most BlackRock Funds and the investment in the BlackRock CollegeAdvantage 529 Program by the investor or by or on behalf of the investor's spouse and children may be combined with the amount of the current purchase in determining whether an investor qualifies for a breakpoint and a reduced front-end sales charge. Financial Intermediaries may value current holdings of their customers differently for purposes of determining whether an investor qualifies for a breakpoint and a reduced frontend sales charge, although customers of the same Financial Intermediary will be treated similarly. In order to use this right, the investor must alert BlackRock to the existence of any previously purchased shares.

#### **Other Front-End Sales Charge Waivers**

The following persons may also buy Investor A Shares without paying a sales charge:

- Certain employer-sponsored retirement plans. For purposes of this waiver, employer-sponsored retirement plans do not include SEP IRAs, SIMPLE IRAs or SARSEPs;
- Rollovers of current investments through certain employer-sponsored retirement plans, provided the shares are transferred to the same BlackRock Fund as either a direct rollover, or subsequent to distribution, the rolled-over proceeds are contributed to a BlackRock IRA through an account directly with the Fund; or purchases by IRA programs that are sponsored by Financial Intermediary firms provided the Financial Intermediary firm has entered into a Class A Net Asset Value agreement with respect to such program with the Distributor;
- Insurance company separate accounts;
- Registered investment advisers, trust companies and bank trust departments exercising discretionary investment authority with respect to amounts to be invested in the Fund;
- Persons participating in a fee-based program (such as a wrap account) under which they pay advisory fees to a broker-dealer or other financial institution;
- Financial Intermediaries who have entered into an agreement with the Distributor and have been approved by the Distributor to offer Fund shares to self-directed investment brokerage accounts that may or may not charge a transaction fee;
- Persons associated with a Fund, a Fund's manager, a Fund's sub-advisers, transfer agent, Distributor, fund accounting agents, Barclays PLC ("Barclays") and their respective affiliates (to the extent permitted by these firms) including: (a) officers, directors and partners; (b) employees and retirees; (c) employees of firms who have entered into selling agreements to distribute shares of BlackRock Funds; (d) immediate family members of such persons; and (e) any trust, pension, profit-sharing or other benefit plan for any of the persons set forth in (a) through (d); and
- State sponsored 529 college savings plans.

The availability of Investor A Shares sales charge waivers may depend on the policies, procedures and trading platforms of your Financial Intermediary; consult your financial adviser.

#### **Investor A Shares at Net Asset Value**

If you invest \$1,000,000 or more in Investor A Shares, you will not pay any initial sales charge. However, if you redeem your Investor A Shares within 18 months after purchase, you may be charged a deferred sales charge of 1.00% of the lesser of the original cost of the shares being redeemed or your redemption proceeds. For a discussion on waivers, see "Contingent Deferred Sales Charge Waivers."

If you are eligible to buy both Investor A and Institutional Shares, you should buy Institutional Shares since Investor A Shares are subject to a front end sales charge and an annual 0.25% service fee, while Institutional Shares are not. The Distributor normally pays the annual Investor A Shares service fee to dealers as a shareholder servicing fee on a monthly basis.

## Investor B and Investor C Shares — Deferred Sales Charge Options

Investor B Shares are currently available for purchase only through exchanges and dividend reinvestments by current holders of Investor B Shares and for purchase by certain employer-sponsored retirement plans. If you select Investor C Shares of the Fund, you do not pay an initial sales charge at the time of purchase. However, if you redeem your Investor B Shares within six years after purchase or your Investor C Shares within one year after purchase, you may be required to pay a deferred sales charge. The charge will apply to the lesser of the original cost of shares being redeemed or the proceeds of your redemption. No deferred sales charge applies to shares that you buy through reinvestment of dividends or capital gains. You will also pay distribution fees of 0.75% and service fees of 0.25% for both classes of shares each year.

Because these fees are paid out of the Fund's assets on an ongoing basis, over time these fees increase the cost of your investment and may cost you more than paying other types of sales charges. The Distributor uses the money that it receives from the deferred sales charges and the distribution fees to cover the costs of marketing, advertising and compensating the Financial Intermediary who assists you in purchasing Fund shares.

The Distributor currently pays dealers a sales concession of 4.00% of the purchase price of Investor B Shares from its own resources at the time of sale. The Distributor also normally pays the annual Investor B Shares service fee to dealers as a shareholder servicing fee on a monthly basis. The Distributor normally retains the Investor B Shares distribution fee.

The Distributor currently pays dealers a sales concession of 1.00% of the purchase price of Investor C Shares from its own resources at the time of sale. The Distributor pays the annual Investor C Shares distribution fee and the annual Investor C Shares service fee as an ongoing concession and as a shareholder servicing fee, respectively, to dealers monthly for Investor C Shares held for over a year and normally retains the Investor C Shares distribution fee and service fee during the first year after purchase. For certain employer-sponsored retirement plans, the Distributor will pay the full Investor C Shares distribution fee and service fee to dealers beginning in the first year after purchase in lieu of paying the sales concession. This may depend on the policies, procedures and trading platforms of your Financial Intermediary; consult your financial adviser.

#### **Investor B Shares**

If you redeem Investor B Shares within six years after purchase, you may be charged a deferred sales charge. No deferred sales charge applies to shares that you buy through reinvestment of dividends or capital gains. When you redeem Investor B Shares, the redemption order is processed so that the lowest deferred sales charge is charged. Investor B Shares that are not subject to the deferred sales charge are redeemed first. After that, the Fund redeems the shares that have been held the longest. The amount of the charge gradually decreases as you hold your shares over time, according to the following schedule:

Years Since Purchase	Sales Charge <sup>1</sup>
0–1	4.50%
1–2	4.00%
2–3	3.50%
3-4 4-5	3.00%
4–5	2.00%
5–6	1.00%
6 and thereafter	0.00%

<sup>1</sup> The percentage charge will apply to the lesser of the original cost of the shares being redeemed or the proceeds of your redemption. Not all BlackRock Funds have identical deferred sales charge schedules. If you exchange your shares for shares of another BlackRock Fund, the original deferred sales charge schedule will apply.

Any CDSC paid on a redemption of Investor B Shares expressed as a percentage of the applicable redemption amount may be higher or lower than the charge described due to rounding.

Your Investor B Shares convert automatically into Investor A Shares approximately eight years after purchase. Any Investor B Shares received through reinvestment of dividends paid on converting shares will also convert pro rata based on the amount of shares being converted. Investor A Shares are subject to lower annual expenses than Investor B Shares. The conversion of Investor B Shares to Investor A Shares is not a taxable event for Federal income tax purposes.

Different conversion schedules apply to Investor B Shares of different BlackRock Funds. For example, Investor B Shares of fixed-income funds typically convert approximately ten years after purchase compared to approximately eight years for equity funds. If you acquire your Investor B Shares in an exchange from another BlackRock Fund with a

different conversion schedule, the conversion schedule that applies to the shares you acquire in the exchange will apply. The length of time that you hold both the original and exchanged Investor B Shares in both BlackRock Funds will count toward the conversion schedule. The conversion schedule may be modified in certain other cases as well.

#### **Investor C Shares**

If you redeem Investor C Shares within one year after purchase, you may be charged a deferred sales charge of 1.00%. The charge will apply to the lesser of the original cost of the shares being redeemed or the proceeds of your redemption. When you redeem Investor C Shares, the redemption order is processed so that the lowest deferred sales charge is charged. Investor C Shares that are not subject to the deferred sales charge are redeemed first. In addition, you will not be charged a deferred sales charge when you redeem shares that you acquire through reinvestment of Fund dividends or capital gains. Any CDSC paid on the redemptions of Investor C Shares expressed as a percentage of the applicable redemption amount may be higher or lower than the charge described due to rounding.

Investor C Shares do not offer a conversion privilege.

#### **Contingent Deferred Sales Charge Waivers**

The deferred sales charge relating to Investor Shares may be reduced or waived in certain circumstances, such as:

- Redemptions of shares purchased through certain employer-sponsored retirement plans and rollovers of current investments in a Fund through such plans;
- Exchanges pursuant to the exchange privilege, as described in "How to Buy, Sell, Exchange and Transfer Shares How to Exchange Shares or Transfer Your Account";
- Redemptions made in connection with minimum required distributions from IRA or 403(b)(7) accounts due to the shareholder reaching the age of 70<sup>1</sup>/<sub>2</sub>;
- Certain post-retirement withdrawals from an IRA or other retirement plan if you are over 59½ years old and you purchased your shares prior to October 2, 2006;
- Redemptions made with respect to certain retirement plans sponsored by a Fund, BlackRock or an affiliate;
- Redemptions resulting from shareholder death as long as the waiver request is made within one year of death or, if later, reasonably promptly following completion of probate (including in connection with the distribution of account assets to a beneficiary of the decedent);
- Withdrawals resulting from shareholder disability (as defined in the Internal Revenue Code) as long as the disability arose subsequent to the purchase of the shares;
- Involuntary redemptions made of shares in accounts with low balances;
- Certain redemptions made through the Systematic Withdrawal Plan offered by a Fund, BlackRock or an affiliate;
- Redemptions related to the payment of BNY Mellon Investment Servicing Trust Company custodial IRA fees; and
- Redemptions when a shareholder can demonstrate hardship, in the absolute discretion of a Fund.

More information about existing sales charge reductions and waivers is available free of charge in a clear and prominent format via hyperlink at www.blackrock.com and in the SAI, which is available on the website or on request.

#### **Institutional Shares**

Institutional Shares are not subject to any sales charge. Only certain investors are eligible to buy Institutional Shares. Your Financial Intermediary can help you determine whether you are eligible to buy Institutional Shares. A Fund may permit a lower initial investment for certain investors if their purchase, combined with purchases by other investors received together by the Fund, meets the minimum investment requirement.

Eligible Institutional investors include the following:

- Investors who currently own Institutional Shares of a Fund may make additional purchases of Institutional Shares of the Fund directly from the Fund;
- Institutional and individual retail investors with a minimum investment of \$2 million who purchase directly from a Fund;
- Certain employer-sponsored retirement plans. For this purpose, employer-sponsored retirement plans do not include SEP IRAs, SIMPLE IRAs or SARSEPs;
- Investors in selected fee-based programs;
- Clients of registered investment advisers who have \$250,000 invested in a Fund;

- Trust department clients of PNC Bank and Bank of America, N.A. and their affiliates for whom they (i) act in a fiduciary capacity (excluding participant directed employee benefit plans); (ii) otherwise have investment discretion; or (iii) act as custodian for at least \$2 million in assets;
- Unaffiliated banks, thrifts or trust companies that have agreements with the Distributor;
- Holders of certain Bank of America Corporation ("BofA Corp.") sponsored unit investment trusts ("UITs") who reinvest dividends received from such UITs in shares of a Fund; and
- Employees, officers and directors/trustees of BlackRock, Inc., BlackRock Funds, BofA Corp., PNC, Barclays or their respective affiliates.

#### **Class R Shares (offered only by International Fund)**

Class R Shares are available only to certain employer-sponsored retirement plans. For this purpose, employersponsored retirement plans do not include SEP IRAs, SIMPLE IRAs or SARSEPs. If you buy Class R Shares, you will pay neither an initial sales charge nor a CDSC. However, Class R Shares are subject to a distribution fee of 0.25% per year and a service fee of 0.25% per year. Because these fees are paid out of a Fund's assets on an ongoing basis, over time these fees increase the cost of your investment and may cost you more than paying other types of sales charges.

Class R Shares do not offer a conversion privilege.

The Distributor currently pays the annual Class R Shares distribution fee and annual Class R Shares service fee to dealers as an ongoing concession and as a shareholder servicing fee, respectively, on a monthly basis.

### **Distribution and Service Payments**

The Funds have adopted plans (the "Plans") under Rule 12b-1 of the Investment Company Act with respect to the Investor Shares and Class R Shares that allow each Fund to pay distribution fees for the sale of its shares and shareholder servicing fees for certain services provided to its shareholders.

#### **Plan Payments**

Under the Plans, Investor B, Investor C and Class R Shares pay a distribution fee to the Distributor and/or its affiliates, including PNC and its affiliates, for distribution and sales support services. The distribution fees may be used to pay the Distributor for distribution services and to pay the Distributor and affiliates of BlackRock and PNC for sales support services provided in connection with the sale of Investor B, Investor C and Class R Shares. The distribution fees may also be used to pay Financial Intermediaries for sales support services and related expenses. All Investor B, Investor C and Class R Shares pay a maximum distribution fee per year that is a percentage of the average daily net asset value of the applicable Fund attributable to Investor B, Investor C and Class R Shares. Institutional and Investor A Shares do not pay a distribution fee.

Under the Plans, a Fund also pays shareholder servicing fees (also referred to as shareholder liaison services fees) to Financial Intermediaries for providing support services to their customers who own Investor A, Investor B, Investor C and Class R Shares of the Fund. The shareholder servicing fee payment is calculated as a percentage of the average daily net asset value of Investor A, Investor B, Investor C and Class R Shares of the Fund. All Investor A, Investor B, Investor C and Class R Shares pay a shareholder servicing fee. Institutional Shares do not pay a shareholder servicing fee.

In return for the shareholder servicing fee, Financial Intermediaries (including BlackRock) may provide one or more of the following services to their customers who own Investor A, Investor B, Investor C and Class R Shares:

- Responding to customer questions on the services performed by the Financial Intermediary and investments in Investor A, Investor B, Investor C and Class R Shares;
- Assisting customers in choosing and changing dividend options, account designations and addresses; and
- Providing other similar shareholder liaison services.

The shareholder servicing fees payable pursuant to the Plans are paid to compensate Financial Intermediaries for the administration and servicing of shareholder accounts and are not costs which are primarily intended to result in the sale of a Fund's shares. Because the fees paid by a Fund under the Plans are paid out of Fund assets on an ongoing basis, over time these fees will increase the cost of your investment and may cost you more than paying other types of sales charges. In addition, the distribution fees paid by Investor B, Investor C and Class R Shares may over time cost investors more than the front-end sales charge on Investor A Shares. For more information on the Plans, including a complete list of services provided thereunder, see the SAI.

### **Other Payments by the Funds**

In addition to, rather than in lieu of, fees that a Fund may pay to a Financial Intermediary pursuant to the Plans and fees a Fund pays to its transfer agent, BNY Mellon Investment Servicing (US) Inc. (the "Transfer Agent"), BlackRock, on behalf of a Fund, may enter into non-Plan agreements with a Financial Intermediary pursuant to which the Fund will pay a Financial Intermediary for administrative, networking, recordkeeping, sub-transfer agency and shareholder services. These non-Plan payments are generally based on either (1) a percentage of the average daily net assets of Fund shareholders serviced by a Financial Intermediary or (2) a fixed dollar amount for each account serviced by a Financial Intermediary. The aggregate amount of these payments may be substantial.

### **Other Payments by BlackRock**

The Plans permit BlackRock, the Distributor and their affiliates to make payments relating to distribution and sales support activities out of their past profits or other sources available to them (and not as an additional charge to the Funds). From time to time, BlackRock, the Distributor or their affiliates also may pay a portion of the fees for administrative, networking, recordkeeping, sub-transfer agency and shareholder services described above at its or their own expense and out of its or their profits. BlackRock, the Distributor and their affiliates may compensate affiliated and unaffiliated Financial Intermediaries for the sale and distribution of shares of the Funds or for these other services to the Funds and shareholders. These payments would be in addition to the Fund payments described in this prospectus and may be a fixed dollar amount, may be based on the number of customer accounts maintained by the Financial Intermediary, or may be based on a percentage of the value of shares sold to, or held by, customers of the Financial Intermediary. The aggregate amount of these payments by BlackRock, the Distributor and their affiliates may be substantial. Payments by BlackRock may include amounts that are sometimes referred to as "revenue sharing" payments. In some circumstances, these revenue sharing payments may create an incentive for a Financial Intermediary, its employees or associated persons to recommend or sell shares of the Fund to you. Please contact your Financial Intermediary for details about payments it may receive from the Fund or from BlackRock, the Distributor or their affiliates. For more information, see the SAI.

## How to Buy, Sell, Exchange and Transfer Shares

The chart on the following pages summarizes how to buy, sell, exchange and transfer shares through your Financial Intermediary. You may also buy, sell, exchange and transfer shares through BlackRock, if your account is held directly with BlackRock. To learn more about buying, selling, exchanging or transferring shares through BlackRock, call (800) 441-7762. Because the selection of a mutual fund involves many considerations, your Financial Intermediary may help you with this decision.

Each Fund may reject any purchase order, modify or waive the minimum initial or subsequent investment requirements for any shareholders and suspend and resume the sale of any share class of the Fund at any time for any reason. In addition, the Funds may waive certain requirements regarding the purchase, sale, exchange or transfer of shares described below.

Under certain circumstances, if no activity occurs in an account within a time period specified by state law, a shareholder's shares in the Fund may be transferred to that state.

	Your Choices	Important Information for You to Know
Initial Purchase	First, select the share class appropriate for you	Refer to the "Share Classes at a Glance" table in this prospectus (be sure to read this prospectus carefully). When you place your initial order, you must indicate which share class you select (if you do not specify a share class and do not qualify to purchase Institutional Shares, you will receive Investor A Shares).
		Certain factors, such as the amount of your investment, your time frame for investing and your financial goals, may affect which share class you choose. Your Financial Intermediary can help you determine which share class is appropriate for you.
		Class R Shares are available only to certain retirement and other similar plans.
	Next, determine the amount of your investment	Refer to the minimum initial investment in the "Share Classes at a Glance" table of this prospectus. Be sure to note the maximum investment amounts in Investor C Shares. See "Account Information — Details About the Share Classes" for information on a lower initial investment requirement for certain Fund

## How to Buy Shares

	Your Choices	Important Information for You to Know
Initial Purchase (continued)	Next, determine the amount of your investment (continued)	investors if their purchase, combined with purchases by other investors received together by the Fund, meets the minimum investment requirement.
	Have your Financial Intermediary submit your purchase order	The price of your shares is based on the next calculation of the Fund's net asset value after your order is placed. Any purchase orders placed prior to the close of business on the New York Stock Exchange (the "NYSE") (generally 4:00 p.m. Eastern time) will be priced at the net asset value determined that day. Certain Financial Intermediaries, however, may require submission of orders prior to that time. Purchase orders placed after that time will be priced at the net asset value determined on the next business day.
		A broker-dealer or financial institution maintaining the account in which you hold shares may charge a separate account, service or transaction fee on the purchase or sale of Fund shares that would be in addition to the fees and expenses shown in the Fund's "Fees and Expenses" table.
		The Fund may reject any order to buy shares and may suspend the sale of shares at any time. Financial Intermediaries may charge a processing fee to confirm a purchase.
	Or contact BlackRock (for accounts held directly with BlackRock)	To purchase shares directly from BlackRock, call (800) 441-7762 and request a new account application. Mail the completed application along with a check payable to "BlackRock Funds" to the Transfer Agent at the address on the application.
Add to Your Investment	Purchase additional shares	For Investor A and Investor C Shares, the minimum investment for additional purchases is generally \$50 for all accounts (with the exception of certain employer-sponsored retirement plans which may have a lower minimum for additional purchases). The minimums for additional purchases may be waived under certain circumstances. Institutional Shares have no minimum for additional purchases.
	Have your Financial Intermediary submit your purchase order for additional shares	To purchase additional shares you may contact your Financial Intermediary. For more details on purchasing by Internet see below.
	Or contact BlackRock (for accounts held directly with BlackRock)	<b>Purchase by Telephone:</b> Call (800) 441-7762 and speak with one of our representatives. The Fund has the right to reject any telephone request for any reason.
		<b>Purchase in Writing:</b> You may send a written request to BlackRock at the address on the back cover of this prospectus.
		<b>Purchase by VRU:</b> Investor Shares may also be purchased by use of the Fund's automated voice response unit service ("VRU") at (800) 441-7762.
		<b>Purchase by Internet:</b> You may purchase your shares and view activity in your account by logging onto the BlackRock website at www.blackrock.com/funds. Purchases made on the Internet using the Automated Clearing House ("ACH") will have a trade date that is the day after the purchase is made.
		Certain institutional clients' purchase orders of Institutional Shares placed by wire prior to the close of business on the NYSE will be priced at the net asset value determined that day. Contact your Financial Intermediary or BlackRock for further information. The Fund limits Internet purchases in shares of the Fund to \$25,000 per trade. Different maximums may apply to certain institutional investors.
		Please read the On-Line Services Disclosure Statement and User Agreement, the Terms and Conditions page and the Consent to Electronic Delivery Agreement (if you consent to electronic delivery), before attempting to transact online. The Fund employs reasonable procedures to confirm that transactions
		entered over the Internet are genuine. By entering into the User Agreement with the Fund in order to open an account through the website, the shareholder waives any right to reclaim any losses from the Fund or any of its affiliates incurred through fraudulent activity.

	Your Choices	Important Information for You to Know
Add to Your Investment (continued)	Acquire additional shares by reinvesting dividends and capital gains	All dividends and capital gains distributions are automatically reinvested without a sales charge. To make any changes to your dividend and/or capital gains distributions options, please call (800) 441-7762 or contact your Financial Intermediary (if your account is not held directly with BlackRock).
	Participate in the Automatic Investment Plan ("AIP")	BlackRock's AIP allows you to invest a specific amount on a periodic basis from your checking or savings account into your investment account. Refer to the "Account Services and Privileges" section of this prospectus for additional information.
How to Pay for Shares	Making payment for purchases	Payment for an order must be made in Federal funds or other immediately available funds by the time specified by your Financial Intermediary, but in no event later than 4:00 p.m. (Eastern time) on the third business day (in the case of Investor Shares) or the first business day (in the case of Institutional Shares) following BlackRock's receipt of the order. If payment is not received by this time, the order will be canceled and you and your Financial Intermediary will be responsible for any loss to the Fund. For shares purchased directly from the Fund, a check payable to BlackRock Funds which bears the name of the Fund you are purchasing must accompany a completed purchase application. There is a \$20 fee for each purchase check that is returned due to insufficient funds. The Fund does not accept third-party checks. You may also wire Federal funds to the Fund to purchase shares, but you must call (800) 441-7762 before doing so to confirm the wiring instructions.

#### **How to Sell Shares**

	Your Choices	Important Information for You to Know
Full or Partial Redemption of Shares	Have your Financial Intermediary submit your sales order	You can make redemption requests through your Financial Intermediary. Shareholders should indicate whether they are redeeming Investor A, Investor B, Investor C, Institutional or Class R Shares . The price of your shares is based on the next calculation of the Fund's net asset value after your order is placed. For your redemption request to be priced at the net asset value on the day of your request, you must submit your request to your Financial Intermediary prior to that day's close of business on the NYSE (generally 4:00 p.m. Eastern time). Certain Financial Intermediaries, however, may require submission of orders prior to that time. Any redemption request placed after that time will be priced at the net asset value at the close of business on the next business day. Financial Intermediaries may charge a fee to process a redemption of shares. The Fund may reject an order to sell shares under certain circumstances.
	Selling shares held directly with BlackRock	Methods of Redeeming Redeem by Telephone: You may redeem Investor Shares held directly
		with BlackRock by telephone request if certain conditions are met and if the amount being sold is less than (i) \$100,000 for payments by check or (ii) \$250,000 for payments through ACH or wire transfer. Certain redemption requests, such as those in excess of these amounts, must be in writing with a medallion signature guarantee. For Institutional Shares, certain redemption requests may require written instructions with a medallion signature guarantee. Call (800) 441-7762 for details.
		You can obtain a medallion signature guarantee stamp from a bank, securities dealer, securities broker, credit union, savings and loan association, national securities exchange or registered securities association. A notary public seal will not be acceptable.
		The Fund, its administrators and the Distributor will employ reasonable procedures to confirm that instructions communicated by telephone are genuine. The Fund and its service providers will not be liable for any loss, liability, cost or expense for acting upon telephone instructions

	Your Choices	Important Information for You to Know
Full or Partial Redemption of Shares (continued)	Selling shares held directly with BlackRock (continued)	that are reasonably believed to be genuine in accordance with such procedures. The Fund may refuse a telephone redemption request if it believes it is advisable to do so.
		During periods of substantial economic or market change, telephone redemptions may be difficult to complete. Please find alternative redemption methods below.
		<b>Redeem by VRU:</b> Investor Shares may also be redeemed by use of the Fund's automated VRU service. Payment for Investor Shares redeemed by VRU may be made for non-retirement accounts in amounts up to \$25,000, either through check, ACH or wire.
		<b>Redeem by Internet:</b> You may redeem in your account by logging onto the BlackRock website at www.blackrock.com/funds. Proceeds from Internet redemptions may be sent via check, ACH or wire to the bank account of record. Payment for Investor Shares redeemed by Internet may be made for non-retirement accounts in amounts up to \$25,000, either through check, ACH or wire. Different maximums may apply to investors in Institutional Shares.
		<b>Redeem in Writing:</b> You may sell shares held at BlackRock by writing to BlackRock, P.O. Box 9819, Providence, Rhode Island 02940-8019 or for overnight delivery, 4400 Computer Drive, Westborough, Massachusetts 01588. All shareholders on the account must sign the letter. A medallion signature guarantee will generally be required but may be waived in certain limited circumstances. You can obtain a medallion signature guarantee stamp from a bank, securities dealer, securities broker, credit union, savings and loan association, national securities exchange or registered securities association. A notary public seal will not be acceptable. If you hold stock certificates, return the certificates with the letter. Proceeds from redemptions may be sent via check, ACH or wire to the bank account of record.
		Payment of Redemption Proceeds
		Redemption proceeds may be paid by check or, if the Fund has verified banking information on file, through ACH or by wire transfer. <b>Payment by Check:</b> BlackRock will normally mail redemption proceeds within seven days following receipt of a properly completed request. Shares can be redeemed by telephone and the proceeds sent by check to the shareholder at the address on record. Shareholders will pay \$15 for redemption proceeds sent by check via overnight mail. You are responsible for any additional charges imposed by your bank for this service.
		<b>Payment by Wire Transfer:</b> Payment for redeemed shares for which a redemption order is received before 4:00 p.m. (Eastern time) on a business day is normally made in Federal funds wired to the redeeming shareholder on the next business day, provided that the Fund's custodian is also open for business. Payment for redemption orders received after 4:00 p.m. (Eastern time) or on a day when the Fund's custodian is closed is normally wired in Federal funds on the next business day following redemption on which the Fund's custodian is open for business. The Fund reserves the right to wire redemption proceeds within seven days after receiving a redemption order if, in the judgment of the Fund, an earlier payment could adversely affect the Fund.
		If a shareholder has given authorization for expedited redemption, shares can be redeemed by Federal wire transfer to a single previously designated bank account. Shareholders will pay \$7.50 for redemption proceeds sent by Federal wire transfer. You are responsible for any additional charges imposed by your bank for this service. No charge for wiring redemption payments with respect to Institutional Shares is imposed by the Fund.
		The Fund is not responsible for the efficiency of the Federal wire system or the shareholder's firm or bank. To change the name of the single, designated bank account to receive wire redemption proceeds, it

	Your Choices	Important Information for You to Know
Full or Partial Redemption of	Selling shares held directly with BlackRock (continued)	is necessary to send a written request to the Fund at the address on the back cover of this prospectus.
Shares (continued)		<b>Payment by ACH:</b> Redemption proceeds may be sent to the shareholder's bank account (checking or savings) via ACH. Payment for redeemed shares for which a redemption order is received before 4:00 p.m. (Eastern time) on a business day is normally sent to the redeeming shareholder the next business day, with receipt at the receiving bank within the next two business days (48-72 hours), provided that the Fund's custodian is also open for business. Payment for redemption orders received after 4:00 p.m. (Eastern time) or on a day when the Fund's custodian is closed is normally sent on the next business day following redemption on which the Fund's custodian is open for business.
		The Fund reserves the right to send redemption proceeds within seven days after receiving a redemption order if, in the judgment of the Fund, an earlier payment could adversely affect the Fund. No charge for sending redemption payments via ACH is imposed by the Fund.
		If you make a redemption request before the Fund has collected payment for the purchase of shares, the Fund may delay mailing your proceeds. This delay will usually not exceed ten days.

## How to Exchange Shares or Transfer Your Account

	Your Choices	Important Information for You to Know
Exchange Privilege	Selling shares of one fund to purchase shares of another BlackRock Fund ("exchanging")	Investor A, Investor B, Investor C or Institutional Shares of the Fund are generally exchangeable for shares of the same class of another BlackRock Fund. No exchange privilege is available for Class R Shares
		You can exchange \$1,000 or more of Investor A, Investor B or Investor C Shares from one fund into the same class of another fund which offers that class of shares (you can exchange less than \$1,000 of Investor A, Investor B or Investor C Shares if you already have an account in the fund into which you are exchanging). Investors who currently own Institutional Shares of the Fund may make exchanges into Institutional Shares of other BlackRock Funds except for investors holding shares through certain client accounts at Financial Intermediaries that are omnibus with the Fund and do not meet applicable minimums. There is no required minimum amount with respect to exchanges of Institutional Shares.
		You may only exchange into a share class and fund that are open to new investors or in which you have a current account if the fund is closed to new investors.
		Some of the BlackRock Funds impose a different initial or deferred sales charge schedule. The CDSC will continue to be measured from the date of the original purchase. The CDSC schedule applicable to your original purchase will apply to the shares you receive in the exchange and any subsequent exchange.
		To exercise the exchange privilege, you may contact your Financial Intermediary. Alternatively, if your account is held directly with BlackRock, you may: (i) call (800) 441-7762 and speak with one of our representatives, (ii) make the exchange via the Internet by accessing your account online at www.blackrock.com/funds, or (iii) send a written request to the Fund at the address on the back cover of this prospectus. Please note, if you indicated on your New Account Application that you did not want the Telephone Exchange Privilege, you will not be able to place exchanges via the telephone until you update this option either in writing or by calling (800) 441-7762. The Fund has the right to reject any telephone request for any reason.
		Although there is currently no limit on the number of exchanges that you can make, the exchange privilege may be modified or terminated at any time in the future. The Fund may suspend or terminate your exchange privilege at any time for any reason, including if the Fund

	Your Choices	Important Information for You to Know
Exchange Privilege (continued)	Selling shares of one fund to purchase shares of another BlackRock Fund ("exchanging") (continued)	believes, in its sole discretion, that you are engaging in market timing activities. See "Short-Term Trading Policy" below. For Federal income tax purposes, a share exchange is a taxable event and a capital gain or loss may be realized. Please consult your tax adviser or other Financial Intermediary before making an exchange request.
Transfer Shares to Another Financial Intermediary	Transfer to a participating Financial Intermediary	You may transfer your shares of the Fund only to another Financial Intermediary that has entered into an agreement with the Distributor. Certain shareholder services may not be available for the transferred shares. All future trading of these assets must be coordinated by the receiving firm.
		If your account is held directly with BlackRock, you may call (800) 441-7762 with any questions; otherwise please contact your Financial Intermediary to accomplish the transfer of shares.
	Transfer to a non-participating Financial Intermediary	You must either: • Transfer your shares to an account with the Fund; or • Sell your shares, paying any applicable deferred sales charge.
		If your account is held directly with BlackRock, you may call (800) 441-7762 with any questions; otherwise please contact your Financial Intermediary to accomplish the transfer of shares.

## Account Services and Privileges

The following table provides examples of account services and privileges available in your BlackRock account. Certain of these account services and privileges are only available to shareholders of Investor Shares whose accounts are held directly with BlackRock. If your account is held directly with BlackRock, please call (800) 441-7762 or visit www.blackrock.com/funds for additional information as well as forms and applications. Otherwise, please contact your Financial Intermediary for assistance in requesting one or more of the following services and privileges.

Automatic Investment Plan	Allows systematic investments on a periodic basis from your checking or savings account.	BlackRock's AIP allows you to invest a specific amount on a periodic basis from your checking or savings account into your investment account. You may apply for this option upon account opening or by completing the Automatic Investment Plan application. The minimum investment amount for an automatic investment is \$50 per portfolio. This is no longer available for Investor B Shares. If a shareholder has an AIP for purchase of Investor B Shares, the investor must redirect investment into Investor A or Investor C Shares.
Dividend Allocation Plan	Automatically invests your distributions into another BlackRock Fund of your choice pursuant to your instructions, without any fees or sales charges.	Dividend and capital gains distributions may be reinvested in your account to purchase additional shares or paid in cash. Using the Dividend Allocation Plan, you can direct your distributions to your bank account (checking or savings), to purchase shares of another fund at BlackRock without any fees or sales charges, or by check to a special payee. Please call (800) 441-7762 for details. If investing in another BlackRock Fund, the receiving fund must be open to new purchases.
EZ Trader	Allows an investor to purchase or sell Investor Shares by telephone or over the Internet through ACH.	<ul> <li>(NOTE: This option is offered to shareholders whose accounts are held directly with BlackRock. Please speak with your Financial Intermediary if your account is held elsewhere.)</li> <li>Prior to establishing an EZ Trader account, please contact your bank to confirm that it is a member of the ACH system. Once confirmed, complete an application, making sure to include the appropriate bank information, and return the application to the address listed on the form.</li> <li>Prior to placing a telephone or Internet purchase or sale order, please call (800) 441-7762 to confirm that your bank information has been updated on your account. Once this is established, you may place your request to sell shares with the Fund by telephone or Internet. Proceeds will be sent to your pre-designated bank account.</li> </ul>
Systematic Exchange Plan	This feature can be used by investors to systematically exchange money from one fund	A minimum of \$10,000 in the initial BlackRock Fund is required, and investments in any additional funds must meet minimum initial investment requirements.

Systematic Exchange Plan (continued)	This feature can be used by investors to systematically exchange money from one fund to up to four other funds. (continued)to up to four other funds.	
Systematic Withdrawal Plan ("SWP")	This feature can be used by investors who want to receive regular distributions from their accounts.	To start an SWP, a shareholder must have a current investment of \$10,000 or more in a BlackRock Fund. Shareholders can elect to receive cash payments of \$50 or more at any interval they choose. Shareholders may sign up by completing the SWP Application Form, which may be obtained from BlackRock. Shareholders should realize that if withdrawals exceed income the invested principal in their account will be depleted. To participate in the SWP, shareholders must have their dividends reinvested. Shareholders may change or cancel the SWP at any time, with a minimum of 24 hours' notice. If a shareholder purchases additional Investor A Shares of a fund at the same time he or she redeems shares through the SWP, that investor may lose money because of the sales charge involved. No CDSC will be assessed on redemptions of Investor A, Investor B or Investor C Shares made through the SWP that do not exceed 12% of the account's net asset value on an annualized basis. For example, monthly, quarterly, and semi-annual SWP redemptions of Investor A, Investor B or Investor C Shares will not be subject to the CDSC if they do not exceed 1%, 3% and 6%, respectively, of an account's net asset value on the redemption date. SWP redemptions of Investor A, Investor B or Investor B or Investor C Shares in excess of this limit will still pay any applicable CDSC. Ask your Financial Intermediary for details.
Reinstatement Privilege		If you redeem Investor A or Institutional Shares, and within 60 days buy new Investor A Shares of the same or another BlackRock Fund (equal to all or a portion of the redemption amount), you will not pay a sales charge on the new purchase amount. This right may be exercised once a year and within 60 days of the redemption, provided that the Investor A Share class of that fund is currently open to new investors or the shareholder has a current account in that closed fund. Shares will be purchased at the net asset value calculated at the close of trading on the day the request is received. To exercise this privilege, the Fund must receive written notification from the shareholder of record or the Financial Intermediary of record, at the time of purchase. Investors should consult a tax adviser concerning the tax consequences of exercising this reinstatement privilege.

## Funds' Rights

Each Fund may:

- Suspend the right of redemption if trading is halted or restricted on the NYSE or under other emergency conditions described in the Investment Company Act;
- Postpone the date of payment upon redemption if trading is halted or restricted on the NYSE or under other emergency conditions described in the Investment Company Act or if a redemption request is made before the Fund has collected payment for the purchase of shares;
- Redeem shares for property other than cash if conditions exist which make cash payments undesirable in accordance with its rights under the Investment Company Act; and
- Redeem shares involuntarily in certain cases, such as when the value of a shareholder account falls below a specified level.

**Note on Low Balance Accounts.** Because of the high cost of maintaining smaller shareholder accounts, BlackRock has set a minimum balance of \$500 in each Fund position you hold within your account ("Fund Minimum"), and may take one of two actions if the balance in the Fund falls below the Fund Minimum.

First, the Fund may redeem the shares in your account (without charging any deferred sales charge) if the net asset value of your account falls below \$250 for any reason, including market fluctuation. You will be notified that the value of your account is less than \$250 before the Fund makes an involuntary redemption. The notification will provide you with a 90 calendar day period to make an additional investment in order to bring the value of your account to at least \$250 before the Fund makes an involuntary redemption or to the Fund Minimum in order not to be assessed an annual low balance fee of \$20, as set forth below. This involuntary redemption may not apply to accounts of certain employer-sponsored retirement plans, selected fee-based programs, accounts established under the Uniform Gifts or Transfers to Minors Acts, and certain intermediary accounts.

Second, the Fund charges an annual \$20 low balance fee on all fund accounts that have a balance below the Fund Minimum for any reason, including market fluctuation. The low balance fee will be assessed on accounts in all BlackRock Funds, regardless of a fund's minimum investment amount. The fee will be deducted from the fund account only once per calendar year. You will be notified that the value of your account is less than the Fund Minimum before the fee is imposed. You will then have a 90 calendar day period to make an additional investment to bring the value of your account to the Fund Minimum before the Fund imposes the low balance fee. This low balance fee does not apply to accounts of certain employer-sponsored retirement plans, selected fee-based programs, or accounts established under the Uniform Gifts or Transfers to Minors Acts.

## **Participation in Fee-Based Programs**

If you participate in certain fee-based programs offered by BlackRock or an affiliate of BlackRock, or Financial Intermediaries that have agreements with the Distributor, you may be able to buy Institutional Shares, including by exchange from other share classes. Sales charges on the shares being exchanged may be reduced or waived under certain circumstances. You generally cannot transfer shares held through a fee-based program into another account. Instead, you will have to redeem your shares held through the program and purchase shares of another class, which may be subject to distribution and service fees. This may be a taxable event, and you will pay any applicable sales charges.

Shareholders that participate in a fee-based program generally have two options at termination. The program can be terminated and the shares liquidated, or the program can be terminated and the shares held in an account. In general, when a shareholder chooses to continue to hold the shares, whatever share class was held in the program can be held after termination. Shares that have been held for less than specified periods within the program may be subject to a fee upon redemption. Shareholders that held Investor A or Institutional Shares in the program are eligible to purchase additional shares of the respective share class of the Fund, but may be subject to upfront sales charges with respect to Investor A Shares. Additional purchases of Institutional Shares are permitted only if you have an existing position at the time of purchase or are otherwise eligible to purchase Institutional Shares.

Details about these features and the relevant charges are included in the client agreement for each fee-based program and are available from your Financial Intermediary.

## Short-Term Trading Policy

The Board of Directors of each of the Corporation, Emerging Markets Fund and Latin America Fund (each, a "Board" and, collectively, the "Boards") has determined that the interests of long-term shareholders and the applicable Fund's ability to manage its investments may be adversely affected when shares are repeatedly bought, sold or exchanged in response to short-term market fluctuations — also known as "market timing." The Funds are not designed for market timing organizations or other entities using programmed or frequent purchases and sales or exchanges. The exchange privilege is not intended as a vehicle for short-term trading. Excessive purchase and sale or exchange activity may interfere with portfolio management, increase expenses and taxes and may have an adverse effect on the performance of a Fund and its returns to shareholders. For example, large flows of cash into and out of a Fund may require the management team to allocate a significant amount of assets to cash or other short-term investments or sell securities, rather than maintaining such assets in securities selected to achieve the Fund's investment objective. Frequent trading may cause a Fund to sell securities at less favorable prices, and transaction costs, such as brokerage commissions, can reduce a Fund's performance.

A fund's investment in non-U.S. securities is subject to the risk that an investor may seek to take advantage of a delay between the change in value of a fund's portfolio securities and the determination of the fund's net asset value as a result of different closing times of U.S. and non-U.S. markets by buying or selling fund shares at a price that does not reflect their true value. A similar risk exists for funds that invest in securities of small capitalization companies, securities of issuers located in emerging markets or high yield securities ("junk bonds") that are thinly traded and therefore may have actual values that differ from their market prices. This short-term arbitrage activity can reduce the

return received by long-term shareholders. A Fund will seek to eliminate these opportunities by using fair value pricing, as described in "Management of the Funds — Valuation of Fund Investments" below.

A Fund discourages market timing and seeks to prevent frequent purchases and sales or exchanges of Fund shares that it determines may be detrimental to a Fund or long-term shareholders. The Boards have approved the policies discussed below to seek to deter market timing activity. The Boards have not adopted any specific numerical restrictions on purchases, sales and exchanges of Fund shares because certain legitimate strategies will not result in harm to a Fund or shareholders.

If as a result of its own investigation, information provided by a Financial Intermediary or other third party, or otherwise, a Fund believes, in its sole discretion, that your short-term trading is excessive or that you are engaging in market timing activity, it reserves the right to reject any specific purchase or exchange order. If a Fund rejects your purchase or exchange order, you will not be able to execute that transaction, and the Fund will not be responsible for any losses you therefore may suffer. For transactions placed directly with a Fund, the Fund may consider the trading history of accounts under common ownership or control for the purpose of enforcing these policies. Transactions placed through the same Financial Intermediary on an omnibus basis may be deemed part of a group for the purpose of this policy and may be rejected in whole or in part by a Fund. Certain accounts, such as omnibus accounts and accounts at Financial Intermediaries, however, include multiple investors and such accounts typically provide the Fund with net purchase or redemption and exchange requests on any given day where purchases, redemptions and exchanges of shares are netted against one another and the identity of individual purchasers, redeemers and exchangers whose orders are aggregated may not be known by a Fund. While the Funds monitor for market timing activity, the Funds may be unable to identify such activities because the netting effect in omnibus accounts often makes it more difficult to locate and eliminate market timers from the Funds. The Distributor has entered into agreements with respect to Financial Intermediaries that maintain omnibus accounts with the Funds pursuant to which such Financial Intermediaries undertake to cooperate with the Distributor in monitoring purchase, exchange and redemption orders by their customers in order to detect and prevent short-term or excessive trading in the Fund's shares through such accounts. Identification of market timers may also be limited by operational systems and technical limitations. In the event that a Financial Intermediary is determined by a Fund to be engaged in market timing or other improper trading activity, the Fund's Distributor may terminate such Financial Intermediary's agreement with the Distributor, suspend such Financial Intermediary's trading privileges or take other appropriate actions.

There is no assurance that the methods described above will prevent market timing or other trading that may be deemed abusive.

The Funds may from time to time use other methods that they believe are appropriate to deter market timing or other trading activity that may be detrimental to a Fund or long-term shareholders.

## Master/Feeder Structure

International Fund is a "feeder" fund that invests all of its assets in a corresponding "master" portfolio, the Master International Portfolio, of the Master LLC. Investors in International Fund will acquire an indirect interest in Master International Portfolio.

Master International Portfolio may accept investments from other feeder funds, and all the feeder funds of Master International Portfolio bear Master International Portfolio's expenses in proportion to their assets. This structure may enable International Fund to reduce costs through economies of scale. A larger investment portfolio may also reduce certain transaction costs to the extent that contributions to and redemptions from Master International Portfolio from different feeder funds may offset each other and produce a lower net cash flow.

However, each feeder fund can set its own transaction minimums, fund-specific expenses, and other conditions. This means that one feeder fund could offer access to Master International Portfolio, on more attractive terms, or could experience better performance, than another feeder fund. In addition, large purchases or redemptions by one feeder fund could negatively affect the performance of other feeder funds that invest in Master International Portfolio. Information about other feeder funds, if any, is available by calling (800) 441-7762.

Whenever Master International Portfolio holds a vote of its feeder funds, International Fund will pass the vote through to its own shareholders. Smaller feeder funds may be harmed by the actions of larger feeder funds. For example, a larger feeder fund could have more voting power than International Fund over the operations of Master International Portfolio.

International Fund may withdraw from Master International Portfolio at any time and may invest all of its assets in another pooled investment vehicle or retain an investment adviser to manage International Fund's assets directly.

# Management of the Funds

## BlackRock

BlackRock manages the investments and business operations of Master International Portfolio, Emerging Markets Fund and Latin America Fund subject to the oversight of the Board of Directors of the Master LLC, Emerging Markets Fund and Latin America Fund, as applicable. While BlackRock is ultimately responsible for the management of Master International Portfolio, Emerging Markets Fund and Latin America Fund, it is able to draw upon the trading, research and expertise of its asset management affiliates for portfolio decisions and management with respect to certain portfolio securities. BlackRock is an indirect, wholly owned subsidiary of BlackRock, Inc.

BlackRock, a registered investment adviser, was organized in 1994 to perform advisory services for investment companies. BlackRock International Limited ("BIL"), a registered investment adviser organized in 1995 and an affiliate of BlackRock, acts as sub-adviser for each of Master International Portfolio, Emerging Markets Fund and Latin America Fund. BlackRock Investment Management, LLC ("BIM"), a registered investment adviser organized in 1999 and also an affiliate of BlackRock, acts as sub-adviser for each of Emerging Markets Fund and Latin America Fund. BlackRock, acts as sub-adviser for each of Emerging Markets Fund and Latin America Fund. BlackRock, acts as sub-adviser for each of Emerging Markets Fund and Latin America Fund. BlackRock and its affiliates had approximately \$4.324 trillion in investment company and other portfolio assets under management as of December 31, 2013.

Master International Portfolio on behalf of International Fund, Emerging Markets Fund and Latin America Fund have each entered into a management agreement (each, a "Management Agreement") with BlackRock. Pursuant to the Management Agreements, BlackRock is entitled to annual management fees as follows:

### Master International Portfolio Total Annual Management Fee

With respect to Master International Portfolio, the maximum annual management fee that can be paid to BlackRock (as a percentage of average daily net assets) is calculated as follows:

Average Daily Net Assets	Rate of Management Fee
Not exceeding \$500 million	0.75%
In excess of \$500 million	0.70%

## **Emerging Markets Fund and Latin America Fund Total Annual Management Fee**

With respect to Emerging Markets Fund and Latin America Fund, the maximum annual management fee (as a percentage of average daily net assets) that can be paid to BlackRock with respect to each such Fund is calculated as follows:

Average Daily Net Assets	Rate of Management Fee
Not exceeding \$1 billion	1.00%
In excess of \$1 billion but not more than \$3 billion	0.94%
In excess of \$3 billion but not more than \$5 billion	0.90%
In excess of \$5 billion but not more than \$10 billion	0.87%
In excess of \$10 billion	0.85%

\* \* \*

BlackRock has voluntarily agreed to waive its investment advisory fees by the amount of investment advisory fees the Master International Portfolio or each Fund, as applicable, pays to BlackRock indirectly through its investment in affiliated money market funds.

For the fiscal year ended October 31, 2013, BlackRock received management fees, net of any applicable waivers as a percentage of the average daily net assets of Master International Portfolio or the Funds, as applicable, as follows:

Fund	Management Fees (Net of Applicable Waivers)
Master International Portfolio	0.73%
Emerging Markets Fund	1.00%
Latin America Fund	1.00%

BlackRock has a separate sub-advisory agreement with BIL with respect to each of Master International Portfolio, Emerging Markets Fund, and Latin America Fund, under which BlackRock pays BIL for services it provides a monthly fee at an annual rate equal to a percentage of the management fee paid to BlackRock under the applicable Management Agreement. BlackRock has a separate sub-advisory agreement with BIM with respect to each of Emerging Markets Fund and Latin America Fund, under which BlackRock pays BIM for services it provides a monthly fee at an annual rate equal to a percentage of the management fee paid to BlackRock under the applicable Management Agreement. BIM and BIL are responsible for the day-to-day management of Master International Portfolio, Emerging Markets Fund and Latin America Fund, as applicable.

A discussion of the basis for the respective Board's approval of the Management Agreement and sub-advisory agreements with respect to each of the Funds or Master International Portfolio is included in the respective Fund's annual shareholder report for the fiscal year ended October 31, 2013.

From time to time, a manager, analyst, or other employee of BlackRock or its affiliates may express views regarding a particular asset class, company, security, industry, or market sector. The views expressed by any such person are the views of only that individual as of the time expressed and do not necessarily represent the views of BlackRock or any other person within the BlackRock organization. Any such views are subject to change at any time based upon market or other conditions and BlackRock disclaims any responsibility to update such views. These views may not be relied on as investment advice and, because investment decisions for the Funds are based on numerous factors, may not be relied on as an indication of trading intent on behalf of the Funds.

## Administrator (International Fund only)

The Corporation, on behalf of International Fund, has entered into an administration agreement with BlackRock to act as International Fund's administrator (in such capacity, the "Administrator"). The Administrator receives for its services to the Fund monthly compensation at the annual rate of 0.25% of the average daily net assets of International Fund.

With respect to International Fund, BlackRock, as administrator, has contractually agreed to cap net expenses (excluding (i) interest, taxes, dividends tied to short sales, brokerage commissions, and other expenditures which are capitalized in accordance with generally accepted accounting principles; (ii) expenses incurred directly or indirectly by the Fund as a result of investments in other investment companies and pooled investment vehicles; (iii) other expenses attributable to, and incurred as a result of, the Fund's investments; and (iv) other extraordinary expenses (including litigation expenses) not incurred in the ordinary course of the Fund's business, if any), of each share class of the Fund at the levels shown both below and in the Fund's fees and expenses table in the "Fund Overview" section of this prospectus. Items (i), (ii), (iii) and (iv) in the preceding sentence are referred to in this prospectus as "Dividend Expense, Interest Expense, Acquired Fund Fees and Expenses and certain other Fund expenses." To achieve these expense caps, BlackRock has agreed to waive or reimburse fees or expenses if these operating expenses exceed a certain limit.

BlackRock has contractually agreed to waive and/or reimburse fees or expenses in order to limit Total Annual Fund Operating Expenses to the amounts noted in the table below.

	Contractual Cap <sup>1</sup> on Total Annual Fund Operating Expenses <sup>2</sup> (excluding Dividend Expense, Interest Expense, Acquired Fund Fees and Expenses and certain other Fund expenses)
Investor A Shares	1.38%
Investor B Shares	2.44%
Investor C Shares	2.42%
Institutional Shares	1.00%
Class R Shares	1.70%

<sup>1</sup> The contractual cap is in effect until March 1, 2015. The agreement may be terminated upon 90 days' notice by a majority of the non-interested directors of the Corporation or by a vote of a majority of the outstanding voting securities of the Fund.

<sup>2</sup> As a percentage of average daily net assets.

**Legal Proceedings.** On February 21, 2014, a lawsuit was filed in the United States District Court for the District of New Jersey by Owen Clancy and Jack Hornstein, purported investors in the BlackRock Global Allocation Fund, Inc. ("Global Allocation"), against BlackRock, BlackRock Investment Management, LLC and BlackRock International Limited (collectively, the "Defendants") for alleged violations of Section 36(b) of the Investment Company Act. The complaint purports to be brought derivatively on behalf of Global Allocation. The complaint alleges that the Defendants breached their fiduciary duties under the Investment Company Act by charging excessive investment advisory fees, and that the investment advisory agreement between Global Allocation and BlackRock is unenforceable under Section 47(b) of the Investment Company Act. The plaintiffs seek injunctive relief, rescission of the investment advisory agreement and compensatory damages, including repayment to Global Allocation of all allegedly excessive investment advisory fees paid by Global Allocation from one year prior to the filing of the lawsuit plus lost investment returns on those amounts and interest. The Defendants believe the claims are without merit and intend to vigorously defend the action.

## Portfolio Manager Information

Information regarding the portfolio managers of the Funds is set forth below. Further information regarding the portfolio managers, including other accounts managed, compensation, ownership of Fund shares, and possible conflicts of interest, is available in the SAI.

## **International Fund**

Portfolio Manager	Primary Role	Since	Title and Recent Biography
James Bristow, CFA	Jointly and primarily responsible for the day-to-day management of Master International Portfolio's portfolio, including setting Master International Portfolio's overall investment strategy and overseeing the management of Master International Portfolio.	2007	Managing Director of BlackRock, Inc. since 2010; Director of BlackRock, Inc. from 2006 to 2009.
Gareth Williams, CFA	Jointly and primarily responsible for the day-to-day management of Master International Portfolio's portfolio, including setting Master International Portfolio's overall investment strategy and overseeing the management of Master International Portfolio.	2011	Director of BlackRock, Inc. since 2013; Vice- President from 2010 to 2012; Associate of BlackRock, Inc. from 2008 to 2009.

## **Emerging Markets Fund**

Portfolio Manager	Primary Role	Since	Title and Recent Biography
Luiz Soares	Jointly and primarily responsible for the day-to-day management of the Fund's portfolio, including setting the Fund's overall investment strategy and overseeing the management of the Fund.	2012	Managing Director of BlackRock, Inc. since 2012; Portfolio manager of Axiom International Investors from 2007 to 2011.
Dhiren Shah, CFA	Jointly and primarily responsible for the day-to-day management of the Fund's portfolio, including setting the Fund's overall investment strategy and overseeing the management of the Fund.	2009	Director of BlackRock, Inc. since 2009; Vice President of BlackRock, Inc. from 2006 to 2008.

## Latin America Fund

Portfolio Manager	Primary Role	Since	Title and Recent Biography
William Landers, CFA	Primarily responsible for the day-to- day management of the Fund's portfolio, including setting the Fund's overall investment strategy and overseeing the management of the Fund.	2002	Managing Director of BlackRock, Inc. since 2007.

## **Conflicts of Interest**

The investment activities of BlackRock and its affiliates (including BlackRock, Inc. and PNC and their affiliates. directors, partners, trustees, managing members, officers and employees (collectively, the "Affiliates")) in the management of, or their interest in, their own accounts and other accounts they manage, may present conflicts of interest that could disadvantage the Funds and their shareholders. BlackRock and its Affiliates provide investment management services to other funds and discretionary managed accounts that follow investment programs similar to those of the Funds. BlackRock and its Affiliates are involved worldwide with a broad spectrum of financial services and asset management activities and may engage in the ordinary course of business in activities in which their interests or the interests of their clients may conflict with those of the Funds. One or more Affiliates act or may act as an investor, investment banker, research provider, investment manager, financier, adviser, market maker, trader, prime broker, lender, agent and principal, and have other direct and indirect interests in securities, currencies and other instruments in which the Funds directly and indirectly invest. Thus, it is likely that the Funds will have multiple business relationships with and will invest in, engage in transactions with, make voting decisions with respect to, or obtain services from entities for which an Affiliate performs or seeks to perform investment banking or other services. One or more Affiliates may engage in proprietary trading and advise accounts and funds that have investment objectives similar to those of the Funds and/or that engage in and compete for transactions in the same types of securities, currencies and other instruments as the Funds. The trading activities of these Affiliates are carried out without reference to positions held directly or indirectly by the Funds and may result in an Affiliate having positions that are adverse to those of the Funds. No Affiliate is under any obligation to share any investment opportunity, idea or strategy with the Funds. As a result, an Affiliate may compete with the Funds for appropriate investment opportunities. The results of the Funds' investment activities, therefore, may differ from those of an Affiliate and of other accounts managed by an Affiliate, and it is possible that the Funds could sustain losses during periods in which one or more Affiliates and other accounts achieve profits on their trading for proprietary or other accounts. The opposite result is also possible. In addition, the Funds may, from time to time, enter into transactions in which an Affiliate or its other clients have an adverse interest. Furthermore, transactions undertaken by Affiliate-advised clients may adversely impact the Funds. Transactions by one or more Affiliate-advised clients or BlackRock may have the effect of diluting or otherwise disadvantaging the values, prices or investment strategies of the Funds. The Funds' activities may be limited because of regulatory restrictions applicable to one or more Affiliates and/or their internal policies designed to comply with such restrictions. In addition, the Funds may invest in securities of companies with which an Affiliate has or is trying to develop investment banking relationships or in which an Affiliate has significant debt or equity investments. The Funds also may invest in securities of companies for which an Affiliate provides or may someday provide research coverage. An Affiliate may have business relationships with and purchase or distribute or sell services or products from or to distributors, consultants or others who recommend the Funds or who engage in transactions with or for the Funds, and may receive compensation for such services. The Funds may also make brokerage and other payments to Affiliates in connection with the Funds' portfolio investment transactions.

Under a securities lending program approved by the Boards of Directors of Emerging Markets Fund, Latin America Fund and the Master LLC, as applicable, each Fund has retained an Affiliate of BlackRock to serve as the securities lending agent for the Fund to the extent that the Fund participates in the securities lending program. For these services, the lending agent will receive a fee from a Fund, including a fee based on the returns earned on the Fund's investment of the cash received as collateral for the loaned securities. In addition, one or more Affiliates may be among the entities to which a Fund may lend its portfolio securities under the securities lending program.

The activities of Affiliates may give rise to other conflicts of interest that could disadvantage the Funds and their shareholders. BlackRock has adopted policies and procedures designed to address these potential conflicts of interest. See the SAI for further information.

## Valuation of Fund Investments

When you buy shares, you pay the net asset value, plus any applicable sales charge. This is the offering price. Shares are also redeemed at their net asset value, minus any applicable deferred sales charge. A Fund calculates the net asset value of each class of its shares (generally by using market quotations) each day the NYSE is open as of the close of business on the NYSE, based on prices at the time of closing. The NYSE generally closes at 4:00 p.m. Eastern time. The net asset value used in determining your share price is the next one calculated after your purchase or redemption order is placed.

Generally, Institutional Shares will have the highest net asset value because that class has the lowest expenses. Investor A Shares will have a higher net asset value than Investor B or Investor C Shares. Also, dividends paid on Investor A and Institutional Shares will generally be higher than dividends paid on Investor B and Investor C Shares because Investor A and Institutional Shares have lower expenses.

Each Fund's assets and liabilities are valued primarily on the basis of market quotations. Equity investments and other investments for which market quotations are readily available are valued at market value, which is generally determined using the last reported sale price on the exchange or market on which the security or instrument is primarily traded at the time of valuation. Each Fund values fixed-income portfolio securities and non-exchange traded derivatives using market prices provided directly from one or more broker-dealers, market makers, or independent third-party pricing services which may use matrix pricing and valuation models to derive values, each in accordance with valuation procedures approved by the Board of the Fund, the Corporation or the Master LLC, as applicable. Short-term debt securities with remaining maturities of 60 days or less may be valued on the basis of amortized cost.

Foreign currency exchange rates are generally determined as of the close of business on the NYSE. Foreign securities owned by a Fund may trade on weekends or other days when the Fund does not price its shares. As a result, a Fund's net asset value may change on days when you will not be able to purchase or redeem the Fund's shares. Generally, trading in foreign securities, U.S. government securities and money market instruments and certain fixed-income securities is substantially completed each day at various times prior to the close of business on the NYSE. The values of such securities used in computing the net asset value of a Fund's shares are determined as of such times.

When market quotations are not readily available or are not believed by BlackRock to be reliable, a Fund's investments are valued at fair value. Fair value determinations are made by BlackRock in accordance with procedures approved by the Board of the Fund, the Corporation or the Master LLC, as applicable. BlackRock may conclude that a market quotation is not readily available or is unreliable if a security or other asset or liability does not have a price source due to its lack of liquidity, if BlackRock believes a market quotation from a broker-dealer or other source is unreliable, where the security or other asset or other liability is thinly traded (*e.g.*, municipal securities, certain small cap and emerging growth companies and certain non-U.S. securities) or where there is a significant event subsequent to the most recent market quotation. For this purpose, a "significant event" is deemed to occur if BlackRock determines, in its business judgment prior to or at the time of pricing a Fund's assets or liabilities, that it is likely that the event will cause a material change to the last closing market price of one or more assets or liabilities held by the Fund. For instance, significant events may occur between the foreign market close and the close of business on the NYSE that may not be reflected in the computation of a Fund's net assets. If such event occurs, those instruments may be fair valued. Similarly, foreign securities markets may be fair valued.

For certain foreign securities, a third-party vendor supplies evaluated, systematic fair value pricing based upon the movement of a proprietary multi-factor model after the relevant foreign markets have closed. This systematic fair value pricing methodology is designed to correlate the prices of foreign securities following the close of the local markets to the price that might have prevailed as of a Fund's pricing time.

Fair value represents a good faith approximation of the value of a security. The fair value of one or more securities may not, in retrospect, be the price at which those assets could have been sold during the period in which the particular fair values were used in determining a Fund's net asset value.

A Fund may accept orders from certain authorized Financial Intermediaries or their designees. A Fund will be deemed to receive an order when accepted by the Financial Intermediary or designee and the order will receive the net asset value next computed by the Fund after such acceptance. If the payment for a purchase order is not made by a designated later time, the order will be canceled and the Financial Intermediary could be held liable for any losses.

#### **BUYING A DIVIDEND**

Unless your investment is in a tax deferred account, you may want to avoid buying shares shortly before the Fund pays a dividend. The reason? If you buy shares when a Fund has declared but not yet distributed ordinary income or capital gains, you will pay the full price for the shares and then receive a portion of the price back in the form of a taxable dividend. Before investing you may want to consult your tax adviser.

Each Fund will distribute net investment income, if any, and net realized capital gain, if any, at least annually. Each Fund may also pay a special distribution at the end of the calendar year to comply with Federal tax requirements. Dividends may be reinvested automatically in shares of a Fund at net asset value without a sales charge or may be taken in cash. If you would like to receive dividends in cash, contact your Financial Intermediary or the applicable Fund. Although this cannot be predicted with any certainty, each Fund anticipates that the majority of its dividends, if any, will consist of capital gains. Capital gains may be taxable to you at different rates depending on how long the Fund held the assets sold.

You will pay tax on dividends from a Fund whether you receive them in cash or additional shares. If you redeem Fund shares or exchange them for shares of another fund, you generally will be treated as having sold your shares, and any gain on the transaction may be subject to tax. Certain dividend income received by a Fund, including dividends received from U.S. corporations and qualifying foreign corporations, and long-term capital gains are eligible for taxation at a reduced rate that applies to non-corporate shareholders. In the case of individuals, the reduced tax rate is a maximum rate of 15% for net long-term capital gain or qualified dividend income for those with no more than \$400,000 of income (\$450,000 if married filing jointly) and 20% for any portion of net long-term capital gain or qualified dividend income that exceeds those amounts. To the extent a Fund makes any distributions derived from long-term capital gains and qualifying dividend income, such distributions will be eligible for taxation at the reduced rate.

If you are neither a tax resident nor a citizen of the United States or if you are a foreign entity, each Fund's ordinary income dividends (which include distributions of net short-term capital gain) will generally be subject to a 30% U.S. withholding tax, unless a lower treaty rate applies. However, for taxable years of a Fund beginning before January 1, 2014, certain distributions reported by a Fund as either interest related dividends or short term capital gain dividends and paid to a foreign shareholder would be eligible for an exemption from U.S. withholding tax.

A 3.8% Medicare tax is imposed on the net investment income (which includes, but is not limited to, interest, dividends and net gain from investments) of U.S. individuals with income exceeding \$200,000 or \$250,000 if married and filing jointly, and of trusts and estates.

By law, your dividends and redemption proceeds will be subject to a 28% withholding tax if you have not provided a taxpayer identification number or social security number or the number you have provided is incorrect.

A 30% withholding tax will be imposed on U.S.-source dividends, interest and other income items paid after June 30, 2014, and proceeds from the sale of property producing U.S.-source dividends and interest paid after December 31, 2016, to (i) foreign financial institutions, including non-U.S. investment funds, unless they agree to collect and disclose to the IRS information regarding their direct and indirect U.S. account holders and (ii) certain other foreign entities, unless they certify certain information regarding their direct and indirect U.S. owners. To avoid withholding, foreign financial institutions will need to (i) enter into agreements with the IRS that state that they will provide the IRS information, including the names, addresses and taxpayer identification numbers of direct and indirect U.S. account holders, comply with due diligence procedures with respect to the identification of U.S. accounts, report to the IRS certain information with respect to U.S. accounts, agree to withhold tax on certain payments made to noncompliant foreign financial institutions or to account holders that fail to provide the required information, and determine certain other information concerning their account holders, or (ii) in the event that an applicable intergovernmental agreement and implementing legislation are adopted, provide local revenue authorities with similar account holder information. Other foreign entities will need to either provide the name, address, and taxpayer identification number of each substantial U.S. owner or certifications of no substantial U.S. ownership unless certain exceptions apply.

Dividends and interest received by a Fund may give rise to withholding and other taxes imposed by foreign countries. Tax conventions between certain countries and the United States may reduce or eliminate such taxes. You may be able to claim a credit or take a deduction for foreign taxes paid by a Fund if certain requirements are met. This section summarizes some of the consequences under current Federal tax law of an investment in a Fund. It is not a substitute for personal tax advice. Consult your personal tax adviser about the potential tax consequences of an investment in a Fund under all applicable tax laws.

## **Financial Highlights**

The Financial Highlights table is intended to help you understand each Fund's financial performance for the periods shown. Certain information reflects the financial results for a single Fund share. The total returns in the table represent the rate that an investor would have earned or lost on an investment in the indicated Fund (assuming reinvestment of all dividends and/or distributions). The information has been audited by Deloitte & Touche LLP, whose report, along with each Fund's financial statements, is included in the indicated Fund's Annual Report, which is available upon request.

## **International Fund**

		Institutional						
		Year Ended October 31,						
		2013		2012		2011	2010	2009
Per Share Operating Performance								
Net asset value, beginning of year	\$	12.30	\$	12.18	\$	12.86	\$10.91	\$ 8.20
Net investment income (loss) <sup>1</sup>		0.25		0.16		0.02	(0.01)	0.09
Net realized and unrealized gain (loss)		3.13		0.03		(0.70) <sup>2</sup>	1.96 <sup>2</sup>	2.62 <sup>2</sup>
Net increase (decrease) from investment operations		3.38		0.19		(0.68)	1.95	2.71
Dividends from net investment income <sup>3</sup>		(0.17)		(0.07)		_	_	_
Net asset value, end of year	\$	15.51	\$	12.30	\$	12.18	\$12.86	\$10.91
Total Investment Return⁴								
Based on net asset value		27.77%5		1.63%		(5.29)%	17.87%	33.05%
Ratios to Average Net Assets <sup>6</sup>								
Total expenses		1.22%7		1.31%7		1.30%7	1.77%	2.03%
Total expenses after fees waived		1.00%7		1.00%7		1.06%7	1.77%	2.03%
Net investment income (loss)		1.81%7		1.29%7		0.19%7	(0.13)%	0.99%
Supplemental Data								
Net assets, end of year (000)	\$4	31,563	\$3	13,764	\$4	16,002	\$2,645	\$5,133
Portfolio turnover of the Master International Portfolio		128%		117%		156%	154%	178%

<sup>1</sup> Based on average shares outstanding.

<sup>2</sup> Includes redemption fees, which are less than \$0.005 per share.

<sup>3</sup> Determined in accordance with federal income tax regulations.

<sup>4</sup> Where applicable, assumes the reinvestment of dividends and distributions.

<sup>5</sup> Includes a payment from an affiliate to compensate for foregone securities lending revenue which impacted the Fund's total return. Not including this payment the Fund's total return would have been 27.68% for the Institutional Shares.

<sup>6</sup> Includes the Fund's share of the Master International Portfolio's allocated expenses and/or net investment income.

<sup>7</sup> Includes the Fund's share of the Master International Portfolio's allocated fees waived of less than 0.01%.

## International Fund (continued)

	Investor A								
_	Year Ended October 31,								
_	2013		2012		2011	2010	2009		
\$	12.03	\$	11.94	\$	12.66	\$ 10.76	\$ 8.12		
	0.20		0.11		0.00 <sup>2</sup>	(0.06)	0.05		
	3.07		0.03		(0.72) <sup>3</sup>	1.96 <sup>3</sup>	2.59 <sup>3</sup>		
	3.27		0.14		(0.72)	1.90	2.64		
	(0.13)		(0.05)		_	_	_		
\$	15.17	\$	12.03	\$	11.94	\$ 12.66	\$ 10.76		
	27.37% <sup>6</sup>		1.21%		(5.69)%	17.66%	32.51%		
	1.56% <sup>8</sup>		1.64% <sup>8</sup>		1.80% <sup>8</sup>	2.08%	2.40%		
	1.38% <sup>8</sup>		1.38% <sup>8</sup>		1.67% <sup>8</sup>	1.67%	2.40%		
	1.53% <sup>8</sup>		0.96% <sup>8</sup>		0.01%8	(0.51)%	0.54%		
\$	280,123	\$2	21,365	\$2	08,885	\$37,035	\$28,949		
	128%		117%		156%	154%	1789		
	\$	\$ 12.03 0.20 3.07 3.27 (0.13) \$ 15.17 27.37% <sup>6</sup> 1.56% <sup>8</sup> 1.38% <sup>8</sup> 1.53% <sup>8</sup> \$280,123	\$ 12.03 \$ 0.20 3.07 3.27 (0.13) \$ 15.17 \$ 27.37% <sup>6</sup> 1.56% <sup>8</sup> 1.38% <sup>8</sup> 1.53% <sup>8</sup> \$280,123 \$2	Year End           2013         2012           2013         \$ 0.202           \$ 12.03         \$ 11.94           0.20         0.11           3.07         0.03           3.27         0.14           (0.13)         (0.05)           \$ 15.17         \$ 12.03           27.37%         1.21%           1.56%         1.64%           1.38%         1.38%           1.53%         0.96%           \$ 280,123         \$221,365	Year Ender           2013         2012           2013         \$         11.94         \$           0.20         0.11             3.07         0.03             3.27         0.14             (0.13)         (0.05)             27.37%         1.21%         \$            1.56%         1.64%             1.38%         1.38%             1.53%         0.96%             \$280,123         \$221,365         \$2	Year Ended October 3         2013       2012       2011 $2013$ $2012$ $2011$ $12.03$ $$11.94$ $$12.66$ $0.20$ $0.11$ $0.00^2$ $3.07$ $0.03$ $(0.72)^3$ $3.27$ $0.14$ $(0.72)$ $(0.13)$ $(0.05)$ $$ $(0.13)$ $(0.05)$ $$ $27.37\%^6$ $1.21\%$ $(5.69)\%$ $27.37\%^6$ $1.21\%$ $(5.69)\%$ $1.56\%^8$ $1.64\%^8$ $1.80\%^8$ $1.38\%^8$ $1.38\%^8$ $1.67\%^8$ $1.53\%^8$ $0.96\%^8$ $0.01\%^8$ $$280,123$ $$221,365$ $$208,885$	Year Ended October 31,           2013         2012         2011         2010           \$ 12.03         \$ 11.94         \$ 12.66         \$ 10.76           0.20         0.11         0.002         (0.06)           3.07         0.03         (0.72) <sup>3</sup> 1.96 <sup>3</sup> 3.27         0.14         (0.72)         1.90           (0.13)         (0.05)             \$ 15.17         \$ 12.03         \$ 11.94         \$ 12.66           27.37%         1.21%         (5.69)%         17.66%           1.56%         1.64%         1.80%         2.08%           1.38%         1.64%         1.67%         1.67%           1.53%         0.96%         0.01%         (0.51)%		

<sup>1</sup> Based on average shares outstanding.

<sup>2</sup> Amount is less than \$0.005 per share.

<sup>3</sup> Includes redemption fees, which are less than \$0.005 per share.

<sup>4</sup> Determined in accordance with federal income tax regulations.

<sup>5</sup> Where applicable, excludes the effects of any sale charges and assumes the reinvestment of dividends and distributions.

<sup>6</sup> Includes a payment from an affiliate to compensate for foregone securities lending revenue which impacted the Fund's total return. Not including this payment the Fund's total return would have been 27.29% for the Investor A Shares.

<sup>7</sup> Includes the Fund's share of the Master International Portfolio's allocated expenses and/or net investment income.

<sup>8</sup> Includes the Fund's share of the Master International Portfolio's allocated fees waived of less than 0.01%.

## International Fund (continued)

		Investor B Year Ended October 31,						
	2013	2012	2011	2010	2009			
Per Share Operating Performance								
Net asset value, beginning of year	\$11.05	\$ 11.04	\$ 11.84	\$ 10.18	\$ 7.77			
Net investment income (loss) <sup>1</sup>	0.05	(0.02)	(0.12)	(0.17)	(0.04)			
Net realized and unrealized gain (loss)	2.83	0.03	(0.68) <sup>2</sup>	1.83 <sup>2</sup>	2.45 <sup>2</sup>			
Net increase (decrease) from investment operations	2.88	0.01	(0.80)	1.66	2.41			
Net asset value, end of year	\$13.93	\$ 11.05	\$ 11.04	\$ 11.84	\$ 10.18			
Total Investment Return <sup>3</sup>								
Based on net asset value	26.06%4	0.09%	(6.76)%	16.31%	31.02%			
Ratios to Average Net Assets⁵								
Total expenses	3.04%6	2.93%6	3.08%6	3.21%	3.61%			
Total expenses after fees waived	2.42%	2.44%6	2.99%6	3.21%	3.61%			
Net investment income (loss)	0.40%6	(0.16)%6	(1.01)%6	(1.65)%	(0.54)%			
Supplemental Data								
Net assets, end of year (000)	\$4,837	\$11,609	\$22,320	\$11,898	\$20,342			
Portfolio turnover of the Master International Portfolio	128%	117%	156%	154%	178%			

<sup>1</sup> Based on average shares outstanding.

 $^{\scriptscriptstyle 2}$   $\,$  Includes redemption fees, which are less than \$0.005 per share.

<sup>3</sup> Where applicable, excludes the effects of any sale charges and assumes the reinvestment of dividends and distributions.

<sup>4</sup> Includes a payment from an affiliate to compensate for foregone securities lending revenue which impacted the Fund's total return. Not including this payment the Fund's total return would have been 25.97% for the Investor B Shares.

<sup>5</sup> Includes the Fund's share of the Master International Portfolio's allocated expenses and/or net investment income.

<sup>6</sup> Includes the Fund's share of the Master International Portfolio's allocated fees waived of less than 0.01%.

## International Fund (continued)

		Investor C Year Ended October 31,							
	_	2013	:	2012		2011	2010	20	09
Per Share Operating Performance									
Net asset value, beginning of year	\$	11.23	\$	11.23	\$	12.00	\$ 10.28	\$	7.81
Net investment income (loss) <sup>1</sup>		0.06		(0.01)		(0.11)	(0.13)	(	0.01)
Net realized and unrealized gain (loss)		2.86		0.03		(0.66) <sup>2</sup>	1.85 <sup>2</sup>		2.48 <sup>2</sup>
Net increase (decrease) from investment operations		2.92		0.02		(0.77)	1.72	:	2.47
Dividends from net investment income <sup>3</sup>		(0.00)4		(0.02)		_	_		_
Net asset value, end of year	\$	14.15	\$	11.23	\$	11.23	\$ 12.00	\$ 1	0.28
Total Investment Return⁵									
Based on net asset value		26.02% <sup>6</sup>		0.23%		(6.42)%	16.73%	3	1.63%
Ratios to Average Net Assets <sup>7</sup>									
Total expenses		2.49% <sup>8</sup>		2.66% <sup>8</sup>		2.58% <sup>8</sup>	2.80%		3.09%
Total expenses after fees waived		2.39% <sup>8</sup>		2.41% <sup>8</sup>		2.53% <sup>8</sup>	2.80%		3.09%
Net investment income (loss)		0.51% <sup>8</sup>		(0.09)%8		(0.99)%8	(1.23)%	(	0.07)%
Supplemental Data									
Net assets, end of year (000)	\$	156,198	\$1	35,280	\$1	51,594	\$13,636	\$12	,470
Portfolio turnover of the Master International Portfolio		128%		117%		156%	154%		178%

<sup>1</sup> Based on average shares outstanding.

<sup>2</sup> Includes redemption fees, which are less than \$0.005 per share.

<sup>3</sup> Determined in accordance with federal income tax regulations.

<sup>4</sup> Amount is greater than \$(0.005) per share.

<sup>5</sup> Where applicable, excludes the effects of any sale charges and assumes the reinvestment of dividends and distributions.

<sup>6</sup> Includes a payment from an affiliate to compensate for foregone securities lending revenue which impacted the Fund's total return. Not including this payment the Fund's total return would have been 25.93% for Investor C Shares.

<sup>7</sup> Includes the Fund's share of the Master International Portfolio's allocated expenses and/or net investment income.

<sup>8</sup> Includes the Fund's share of the Master International Portfolio's allocated fees waived of less than 0.01%.

## International Fund (concluded)

		Class R				
	Year Ended (	Year Ended October 31,				
	2013	2012	October 31, 2011			
Per Share Operating Performance						
Net asset value, beginning of period	\$ 11.98	\$ 11.93	\$ 12.11			
Net investment income (loss) <sup>2</sup>	0.16	0.07	(0.01)			
Net realized and unrealized gain (loss)	3.05	0.03	(0.17)			
Net increase (decrease) from investment operations	3.21	0.10	(0.18)			
Dividends from net investment income <sup>3</sup>	(0.07)	(0.05)	_			
Net asset value, end of period	\$ 15.12	\$ 11.98	\$ 11.93			
Total Investment Return⁴						
Based on net asset value	26.95%⁵	0.90%	(1.49)% <sup>6</sup>			
Ratios to Average Net Assets <sup>7</sup>						
Total expenses	1.85% <sup>8</sup>	1.92% <sup>8</sup>	1.91% <sup>8,9</sup>			
Total expenses after fees waived	1.70% <sup>8</sup>	1.70% <sup>8</sup>	1.71%8,9			
Net investment income (loss)	1.22%8	0.59% <sup>8</sup>	(0.57)% <sup>8,9</sup>			
Supplemental Data						
Net assets, end of period (000)	\$29,711	\$26,887	\$32,968			
Portfolio turnover of the Master International Portfolio	128%	117%	156%			

<sup>1</sup> Commencement of operations.

<sup>2</sup> Based on average shares outstanding.

<sup>3</sup> Determined in accordance with federal income tax regulations.

<sup>4</sup> Where applicable, assumes the reinvestment of dividends and distributions.

Includes a payment from an affiliate to compensate for foregone securities lending revenue which impacted the Fund's total return. Not including this payment the Fund's total return would have been 26.87% for the Class R Shares.

<sup>6</sup> Aggregate total investment return.

<sup>7</sup> Includes the Fund's share of the Master International Portfolio's allocated expenses and/or net investment income.

<sup>8</sup> Includes the Fund's share of the Master International Portfolio's allocated fees waived of less than 0.01%.

<sup>9</sup> Annualized.

## **Emerging Markets Fund**

	Institutional										
	Year Ended October 31,										
		2013		2012	2011	2010		2009			
Per Share Operating Performance											
Net asset value, beginning of year	\$	19.28	\$	18.23	\$ 20.50	\$	17.01	\$ 10.17			
Net investment income <sup>1</sup>		0.19		0.29	0.27		0.13	0.14			
Net realized and unrealized gain (loss)		0.90		0.85	(2.34) <sup>2</sup>		3.47 <sup>2</sup>	6.75 <sup>2</sup>			
Net increase (decrease) from investment operations		1.09		1.14	(2.07)		3.60	6.89			
Dividends from net investment income <sup>3</sup>		(0.27)		(0.09)	(0.20)		(0.11)	(0.05)			
Net asset value, end of year	\$	20.10	\$	19.28	\$ 18.23	\$	20.50	\$ 17.01			
Total Investment Return <sup>4</sup>											
Based on net asset value		5.67%⁵		6.37%	(10.21)%	, 5	21.28%	68.14%			
Ratios to Average Net Assets											
Total expenses		1.29%		1.33%	1.28%		1.33%	1.48%			
Total expenses after fees waived		1.29%		1.33%	1.28%		1.33%	1.48%			
Net investment income		0.95%		1.53%	1.39%		0.71%	1.10%			
Supplemental Data											
Net assets, end of year (000)	\$1	86,724	\$1	.16,883	\$127,181	\$	123,007	\$86,173			
Portfolio turnover		71%		155%	138%		135%	191%			

<sup>1</sup> Based on average shares outstanding.

<sup>2</sup> Includes a redemption fee, which is less than \$0.01 per share.

<sup>3</sup> Dividends are determined in accordance with federal income tax regulations.

<sup>4</sup> Where applicable, assumes the reinvestment of dividends and distributions.

<sup>5</sup> Includes a payment from an affiliate to compensate for foregone securities lending revenue which impacted the Fund's total return. Not including this payment, the Fund's total return would have been 5.51%.

## Emerging Markets Fund (continued)

					١n	estor A								
		Year Ended October 31,												
		2013		2012		2011	2010		:	2009				
Per Share Operating Performance														
Net asset value, beginning of year	\$	18.61	\$	17.60	\$	19.81	\$	16.45	\$	9.85				
Net investment income <sup>1</sup>		0.13		0.22		0.18		0.07		0.10				
Net realized and unrealized gain (loss)		0.86		0.83		(2.24) <sup>2</sup>		3.36 <sup>2</sup>		6.53 <sup>2</sup>				
Net increase (decrease) from investment operations		0.99		1.05		(2.06)		3.43		6.63				
Dividends from net investment income <sup>3</sup>		(0.22)		(0.04)		(0.15)		(0.07)		(0.03)				
Net asset value, end of year	\$	19.38	\$	18.61	\$	17.60	\$	19.81	\$	16.45				
Total Investment Return <sup>₄</sup>														
Based on net asset value		5.30%⁵		6.02%		(10.48)%		20.93%		67.59%				
Ratios to Average Net Assets														
Total expenses		1.60%		1.67%		1.59%		1.65%		1.83%				
Total expenses after fees waived		1.60%		1.67%		1.59%		1.65%		1.83%				
Net investment income		0.69%		1.24%		0.93%		0.43%		0.80%				
Supplemental Data														
Net assets, end of year (000)	\$2	215,490	\$1	174,637	\$1	.55,017	\$1	44,976	\$1	11,850				
Portfolio turnover		71%		155%		138%		135%		191%				

<sup>1</sup> Based on average shares outstanding.

<sup>2</sup> Includes a redemption fee, which is less than \$0.01 per share.

<sup>3</sup> Dividends are determined in accordance with federal income tax regulations.

<sup>4</sup> Where applicable, excludes the effects of any sales charges and assumes the reinvestment of dividends and distributions.

<sup>5</sup> Includes a payment from an affiliate to compensate for foregone securities lending revenue which impacted the Fund's total return. Not including this payment, the Fund's total return would have been 5.13%.

## Emerging Markets Fund (continued)

Investor B										
Year Ended October 31,										
2013	2012	2011	2010	2009						
\$16.49	\$15.71	\$ 17.70	\$14.76	\$ 8.89						
(0.08)	0.04	(0.00) <sup>2</sup>	(0.07)	(0.01)						
0.78	0.74	(1.99) <sup>3</sup>	3.01 <sup>3</sup>	5.88 <sup>3</sup>						
0.70	0.78	(1.99)	2.94	5.87						
\$17.19	\$16.49	\$ 15.71	\$17.70	\$14.76						
4.25%⁵	4.96%	(11.24)%	19.92%	66.03%						
2.62%	2.66%	2.45%	2.49%	2.71%						
2.62%	2.66%	2.45%	2.49%	2.71%						
(0.49)%	0.25%	(0.02)%	(0.45)%	(0.08)%						
\$1,381	\$2,251	\$ 3,386	\$4,677	\$4,809						
71%	155%	138%	135%	191%						
	\$16.49 (0.08) 0.78 0.70 \$17.19 4.25% <sup>5</sup> 2.62% 2.62% (0.49)% \$1,381	2013         2012           \$16.49         \$15.71           (0.08)         0.04           0.78         0.74           0.70         0.78           \$17.19         \$16.49           4.25%         4.96%           2.62%         2.66%           (0.49)%         0.25%	Year Ended October           2013         2012         2011           \$16.49         \$15.71         \$17.70           (0.08)         0.04         (0.00) <sup>2</sup> 0.78         0.74         (1.99) <sup>3</sup> 0.70         0.78         (1.99)           \$17.19         \$16.49         \$15.71           4.25% <sup>5</sup> 4.96%         (11.24)%           2.62%         2.66%         2.45%           (0.49)%         0.25%         (0.02)%           \$1,381         \$2,251         \$ 3,386	Year Ended October 31,           2013         2012         2011         2010           \$16.49         \$15.71         \$17.70         \$14.76           (0.08)         0.04         (0.00) <sup>2</sup> (0.07)           0.78         0.74         (1.99) <sup>3</sup> 3.01 <sup>3</sup> 0.70         0.78         (1.99)         2.94           \$17.19         \$16.49         \$15.71         \$17.70           \$17.19         \$16.49         \$15.71         \$17.70           \$17.19         \$16.49         \$15.71         \$17.70           \$2.62%         2.66%         2.45%         2.49%           2.62%         2.66%         2.45%         2.49%           (0.49)%         0.25%         (0.02)%         (0.45)%           \$1,381         \$2,251         \$3,386         \$4,677						

<sup>1</sup> Based on average shares outstanding.

 $^{\scriptscriptstyle 2}$  Amount is greater than \$(0.01) per share.

<sup>3</sup> Includes a redemption fee, which is less than \$0.01 per share.

<sup>4</sup> Where applicable, excludes the effects of any sales charges and assumes the reinvestment of dividends and distributions.

<sup>5</sup> Includes a payment from an affiliate to compensate for foregone securities lending revenue which impacted the Fund's total return. Not including this payment, the Fund's total return would have been 4.06%.

## Emerging Markets Fund (concluded)

		Investor C											
		Year Ended October 31,											
		2013		2012		2010	2009						
Per Share Operating Performance													
Net asset value, beginning of year	\$	16.02	\$ 15	.26	\$ 17.23	\$ 14.38	\$ 8.65						
Net investment income (loss) <sup>1</sup>		(0.03)	0	.06	0.05	(0.06)	(0.01)						
Net realized and unrealized gain (loss)		0.74	0	.71	(1.98)	<sup>2</sup> 2.92 <sup>2</sup>	5.74 <sup>2</sup>						
Net increase (decrease) from investment operations		0.71	0	.77	(1.93)	2.86	5.73						
Dividends from net investment income <sup>3</sup>		(0.08)	(0	.01)	(0.04)	(0.01)	_						
Net asset value, end of year	\$	16.65	\$ 16	.02	\$ 15.26	\$ 17.23	\$ 14.38						
Total Investment Return <sup>4</sup>													
Based on net asset value		4.45%5	5	.07%	(11.21)	% 19.90%	66.24%						
Ratios to Average Net Assets													
Total expenses		2.46%	2	.56%	2.379	% 2.49%	2.66%						
Total expenses after fees waived		2.46%	2	.56%	2.379	% 2.49%	2.66%						
Net investment income (loss)		(0.18)%	0	.38%	0.309	% (0.38)%	(0.08)%						
Supplemental Data													
Net assets, end of year (000)	\$1	19,015	\$102,5	559	\$87,455	\$38,711	\$26,347						
Portfolio turnover		71%	1	L55%	1389	% 135%	191%						

<sup>1</sup> Based on average shares outstanding.

<sup>2</sup> Includes a redemption fee, which is less than \$0.01 per share.

<sup>3</sup> Dividends are determined in accordance with federal income tax regulations.

<sup>4</sup> Where applicable, excludes the effects of any sales charges and assumes the reinvestment of dividends and distributions.

<sup>5</sup> Includes a payment from an affiliate to compensate for foregone securities lending revenue which impacted the Fund's total return. Not including this payment, the Fund's total return would have been 4.27%.

## **Latin America Fund**

				Ins	titutional					
Year Ended October 31,										
	2013		2012		2011	2010		:	2009 <sup>1</sup>	
\$	58.82	\$	62.80	\$	75.35	\$	58.63	\$	30.53	
	0.79		0.94		1.31		0.85		0.64	
	(2.48)		(4.38)		(12.58)		16.82		27.45	
	(1.69)		(3.44)		(11.27)		17.67		28.09	
	(1.00)		(0.54)		(1.28)		(0.97)		_	
	_		_		_		0.02		0.01	
\$	56.13	\$	58.82	\$	62.80	\$	75.35	\$	58.63	
	(3.01)%		(5.43)%		(15.18)%		30.52%		92.04%	
	1.27%		1.32%		1.26%		1.25%		1.35%	
	1.27%		1.32%		1.26%		1.25%		1.35%	
	1.36%		1.55%		1.89%		1.31%		1.60%	
\$1	10,295	\$1	L25,473	\$1	75,554	\$2	200,980	\$1	14,101	
	66%		50%		33%		64%		50%	
	\$	\$ 58.82 0.79 (2.48) (1.69) (1.00)  \$ 56.13 (3.01)% 1.27% 1.27% 1.27% 1.36% \$110,295	\$ 58.82 \$ 0.79 (2.48) (1.69) (1.00)  \$ 56.13 \$ (3.01)% 1.27% 1.27% 1.27% 1.36% \$1110,295 \$1	2013 $2012$ \$       58.82       \$       62.80         0.79       0.94         (2.48)       (4.38)         (1.69)       (3.44)         (1.00)       (0.54)         (1.00)       (0.54) $$ $-$ \$       56.13       \$         (3.01)%       (5.43)%         1.27%       1.32%         1.36%       1.55%         \$1.10,295       \$125,473	Year Endu         2013       2012         *       58.82       \$       62.80       \$         0.79       0.94       (4.38)       (4.38)         (1.69)       (3.44)       (1.69)       (3.44)         (1.00)       (0.54)       (0.54)         (1.00)       (0.54)       (1.27%       1.32%         1.27%       1.32%       1.32%         1.36%       1.55%       54	2013 $2012$ $2011$ \$ $58.82$ \$ $62.80$ \$ $75.35$ $0.79$ $0.94$ $1.31$ $(2.48)$ $(4.38)$ $(12.58)$ $(1.69)$ $(3.44)$ $(11.27)$ $(1.00)$ $(0.54)$ $(1.28)$ $$ $ -$ \$ $56.13$ \$ $58.82$ \$ $62.80$ $(3.01)%$ $(5.43)%$ $(15.18)%$ $1.27%$ $1.32%$ $1.26%$ $1.27%$ $1.32%$ $1.26%$ $1.36%$ $1.55%$ $1.89%$ $1.31%$ $1.55%$ $1.89%$	Year Ended October 31,           2013         2012         2011           \$ 58.82         \$ 62.80         \$ 75.35         \$           0.79         0.94         1.31         1           (2.48)         (4.38)         (12.58)         1           (1.69)         (3.44)         (11.27)         1           (1.00)         (0.54)         (1.28)         1              1           \$ 56.13         \$ 58.82         \$ 62.80         \$           (3.01)%         (5.43)%         (15.18)%         1           1.27%         1.32%         1.26%         1           1.27%         1.32%         1.26%         1           1.36%         1.55%         1.89%         1	Year Ended October 31,           2013         2012         2011         2010           \$ 58.82         \$ 62.80         \$ 75.35         \$ 58.63           0.79         0.94         1.31         0.85           (2.48)         (4.38)         (12.58)         16.82           (1.69)         (3.44)         (11.27)         17.67           (1.00)         (0.54)         (1.28)         (0.97)             -         0.02           \$ 56.13         \$ 58.82         \$ 62.80         \$ 75.35           (3.01)%         (5.43)%         (15.18)%         30.52%           1.27%         1.32%         1.26%         1.25%           1.27%         1.32%         1.26%         1.25%           1.36%         1.55%         1.89%         1.31%	Year Ended October 31,           2013         2012         2011         2010         2010           \$ 58.82         \$ 62.80         \$ 75.35         \$ 58.63         \$           0.79         0.94         1.31         0.85         \$           (2.48)         (4.38)         (12.58)         16.82         \$           (1.69)         (3.44)         (11.27)         17.67         \$           (1.00)         (0.54)         (1.28)         (0.97)         \$           (1.00)         (0.54)         (1.28)         (0.97)         \$           (3.01)%         (5.43)%         (15.18)%         30.52%         \$           1.27%         1.32%         1.26%         1.25%         \$           1.27%         1.32%         1.26%         1.25%         \$           1.36%         1.55%         1.89%         1.31%         \$	

<sup>1</sup> Consolidated Financial Highlights.
 <sup>2</sup> Based on average shares outstanding.

<sup>3</sup> Dividends are determined in accordance with federal income tax regulations.

<sup>4</sup> Where applicable, assumes the reinvestment of dividends and distributions.

## Latin America Fund (continued)

				In	vestor A						
Year Ended October 31,											
	2013		2012		2011	2010		:	2009 <sup>1</sup>		
\$	57.90	\$	61.67	\$	74.07	\$	57.73	\$	30.15		
	0.61		0.78		1.08		0.65		0.51		
	(2.43)		(4.25)		(12.37)		16.54		27.06		
	(1.82)		(3.47)		(11.29)		17.19		27.57		
	(0.87)		(0.30)		(1.11)		(0.88)		_		
	_		_		_		0.03		0.01		
\$	55.21	\$	57.90	\$	61.67	\$	74.07	\$	57.73		
	(3.27)%		(5.60)%		(15.44)%		30.15%		91.48%		
	1.53%		1.53%		1.55%		1.53%		1.63%		
	1.53%		1.53%		1.55%		1.53%		1.63%		
	1.06%		1.32%		1.57%		1.00%		1.26%		
\$2	36,205	\$3	315,531	\$4	105,903	\$6	616,664	\$4	75,611		
	66%		50%		33%		64%		50%		
	\$	\$ 57.90 0.61 (2.43) (1.82) (0.87)  \$ 55.21 (3.27)% 1.53% 1.53% 1.53% 1.06% \$236,205	\$ 57.90 \$ 0.61 (2.43) (1.82) (0.87) 	2013 $2012$ \$ $57.90$ \$ $61.67$ \$ $57.90$ \$ $61.67$ \$ $0.61$ $0.78$ \$ $(2.43)$ $(4.25)$ \$ $(1.82)$ $(3.47)$ \$ $(0.87)$ $(0.30)$ $$ $$ \$ $55.21$ \$         \$ $55.21$ \$         \$ $55.21$ \$         \$ $55.21$ \$         \$ $55.21$ \$         \$ $55.21$ \$         \$ $55.21$ \$         \$ $55.21$ \$         \$ $55.21$ \$         \$ $55.21$ \$         \$ $1.53%$ $1.53%$ \$ $1.53%$ $1.53%$ \$ $1.06%$ $1.32%$ \$ $2.5.21$ \$	Year Ende           2013         2012           \$ 57.90         \$ 61.67         \$           0.61         0.78         (4.25)           (2.43)         (4.25)         (1.82)           (1.82)         (3.47)         (0.30)           (0.87)         (0.30)            \$ 55.21         \$ 57.90         \$           (3.27)%         (5.60)%            1.53%         1.53%         1.53%           1.53%         1.53%         1.53%           1.06%         1.32%         4	201320122011 $\$$ 57.90\$61.67\$74.070.610.781.08(2.43)(4.25)(12.37)(1.82)(3.47)(11.29)(0.87)(0.30)(1.11) $\$$ 55.21\$57.90\$(3.27)%(5.60)%(15.44)%1.53%1.53%1.55%1.53%1.53%1.55%1.06%1.32%1.57% $\$236,205$ $\$315,531$ $\$405,903$	Year Ended October 31,           2013         2012         2011           \$57.90         \$61.67         \$74.07         \$ $0.61$ $0.78$ $1.08$ (2.43)         (4.25)         (12.37) $(2.43)$ $(4.25)$ $(12.37)$ (11.29)         (0.87)         (0.30) $(1.11)$ $(0.87)$ $(0.30)$ $(1.11)$ $$ $$ $$ \$55.21         \$57.90         \$61.67         \$ $$ $$ $(3.27)\%$ $(5.60)\%$ $(15.44)\%$ $$ $$ $$ $1.53\%$ $1.53\%$ $1.55\%$ $1.55\%$ $1.55\%$ $$ $1.53\%$ $1.53\%$ $1.55\%$ $1.55\%$ $$ $1.53\%$ $1.53\%$ $1.55\%$ $$ $$	Year Ended October 31,2013201220112010\$ 57.90\$ 61.67\$ 74.07\$ 57.73 $0.61$ $0.78$ $1.08$ $0.65$ $(2.43)$ $(4.25)$ $(12.37)$ $16.54$ $(1.82)$ $(3.47)$ $(11.29)$ $17.19$ $(0.87)$ $(0.30)$ $(1.11)$ $(0.88)$ $$ $$ $ 0.03$ \$ 55.21\$ 57.90\$ 61.67\$ 74.07(3.27)% $(5.60)\%$ $(15.44)\%$ $30.15\%$ 1.53% $1.53\%$ $1.55\%$ $1.53\%$ 1.53% $1.53\%$ $1.55\%$ $1.53\%$ 1.06% $1.32\%$ $1.57\%$ $1.00\%$ \$236,205\$315,531\$405,903\$616,664	Year Ended October 31,           2013         2012         2011         2010         2010           \$ 57.90         \$ 61.67         \$ 74.07         \$ 57.73         \$ $0.61$ $0.78$ $1.08$ $0.65$ (2.43)         (4.25)         (12.37)         16.54 $(1.82)$ $(3.47)$ $(11.29)$ $17.19$ (0.87)         (0.30) $(1.11)$ (0.88) $$ $$ $$ $0.03$ $(1.11)$ (0.88) $$ $$ $$ $0.03$ $(1.11)$ $(0.88)$ $$ $$ $$ $0.03$ $(1.52)$ $(15.44)$ % $30.15\%$ $(3.27)\%$ $(5.60)\%$ $(15.44)$ % $30.15\%$ $1.53\%$ $1.53\%$ $1.53\%$ $1.53\%$ $1.55\%$ $1.53\%$ $1.53\%$ $1.53\%$ $1.53\%$ $1.55\%$ $1.53\%$ $1.00\%$ $4.53\%$ $1.53\%$ $1.55\%$ $1.53\%$ $1.53\%$ $1.53\%$ $1.53\%$ $1.55\%$ $1.53\%$ $1.00\%$		

<sup>1</sup> Consolidated Financial Highlights.

<sup>2</sup> Based on average shares outstanding.

<sup>3</sup> Dividends are determined in accordance with federal income tax regulations.

<sup>4</sup> Where applicable, excludes the effects of any sales charges and assumes the reinvestment of dividends and distributions.

## Latin America Fund (continued)

	Investor B										
	Year Ended October 31,										
2013	2012	2011	2010	<b>2009</b> <sup>1</sup>							
\$53.96	\$57.68	\$ 69.31	\$ 54.12	\$ 28.54							
0.08	0.24	0.46	0.12	0.15							
(2.28)	(3.96)	(11.59)	15.50	25.42							
(2.20)	(3.72)	(11.13)	15.62	25.57							
(0.25)	—	(0.50)	(0.45)	_							
_	_	_	0.02	0.01							
\$51.51	\$53.96	\$ 57.68	\$ 69.31	\$ 54.12							
(4.12)%	(6.45)%	(16.16)%	29.06%	89.63%							
2.44%	2.41%	2.40%	2.37%	2.62%							
2.44%	2.41%	2.40%	2.37%	2.62%							
0.15%	0.43%	0.71%	0.21%	0.40%							
\$5,009	\$7,989	\$11,886	\$18,660	\$18,695							
66%	50%	33%	64%	50%							
	\$53.96 0.08 (2.28) (2.20) (0.25) — \$51.51 (4.12)% 2.44% 2.44% 0.15% \$5,009	2013         2012           \$53.96         \$57.68           0.08         0.24           (2.28)         (3.96)           (2.20)         (3.72)           (0.25)            (0.25)            (4.12)%         (6.45)%           2.44%         2.41%           2.44%         2.41%           0.15%         0.43%	Year Ended Octobe           2013         2012         2011           \$53.96         \$57.68         \$ 69.31           0.08         0.24         0.46           (2.28)         (3.96)         (11.59)           (2.20)         (3.72)         (11.13)           (0.25)          (0.50)            \$53.96         \$ 57.68           \$51.51         \$53.96         \$ 57.68           (4.12)%         (6.45)%         (16.16)%           2.44%         2.41%         2.40%           0.15%         0.43%         0.71%           \$5,009         \$7,989         \$11,886	Year Ended October 31,           2013         2012         2011         2010           \$53.96         \$57.68         \$ 69.31         \$ 54.12           0.08         0.24         0.46         0.12           (2.28)         (3.96)         (11.59)         15.50           (2.20)         (3.72)         (11.13)         15.62           (0.25)          (0.50)         (0.45)           (          0.02         \$51.51         \$53.96         \$ 57.68         \$ 69.31           (4.12)%         (6.45)%         (16.16)%         29.06%         2.44%         2.41%         2.40%         2.37%           2.44%         2.41%         2.40%         2.37%         0.15%         0.43%         0.71%         0.21%							

<sup>1</sup> Consolidated Financial Highlights.

<sup>2</sup> Based on average shares outstanding.

<sup>3</sup> Dividends are determined in accordance with federal income tax regulations.

<sup>4</sup> Where applicable, excludes the effects of any sales charges and assumes the reinvestment of dividends and distributions.

## Latin America Fund (concluded)

		Year Ended October 31,										
	2013		2012		2011	2010		:	20091			
Per Share Operating Performance												
Net asset value, beginning of year	\$ 52.79	\$	56.39	\$	67.92	\$	53.17	\$	28.01			
Net investment income <sup>2</sup>	0.13		0.27		0.51		0.14		0.17			
Net realized and unrealized gain (loss)	(2.24)		(3.87)		(11.35)		15.21		24.98			
Net increase (decrease) from investment operations	(2.11)		(3.60)		(10.84)		15.35		25.15			
Dividends from net investment income <sup>3</sup>	(0.31)		_		(0.69)		(0.62)		_			
Redemption fee	_		_		_		0.02		0.01			
Net asset value, end of year	\$ 50.37	\$	52.79	\$	56.39	\$	67.92	\$	53.17			
Total Investment Return <sup>4</sup>												
Based on net asset value	(4.05)%		(6.38)%		(16.10)%		29.15%		89.82%			
Ratios to Average Net Assets												
Total expenses	2.35%		2.35%		2.33%		2.32%		2.49%			
Total expenses after fees waived	2.35%		2.35%		2.33%		2.32%		2.49%			
Net investment income	0.25%		0.49%		0.80%		0.24%		0.46%			
Supplemental Data												
Net assets, end of year (000)	\$72,047	\$1	11,344	\$1	60,612	\$2	217,750	\$1	51,046			
Portfolio turnover	66%		50%		33%		64%		50%			

<sup>1</sup> Consolidated Financial Highlights.

<sup>2</sup> Based on average shares outstanding.

<sup>3</sup> Dividends are determined in accordance with federal income tax regulations.

<sup>4</sup> Where applicable, excludes the effects of any sales charges and assumes the reinvestment of dividends and distributions.

## **General Information**

## **Shareholder Documents**

#### **Electronic Access to Annual Reports, Semi-Annual Reports and Prospectuses**

Electronic copies of most financial reports and prospectuses are available on BlackRock's website. Shareholders can sign up for e-mail notifications of annual and semi-annual reports and prospectuses by enrolling in the Fund's electronic delivery program. To enroll:

**Shareholders Who Hold Accounts with Investment Advisers, Banks or Brokerages:** Please contact your Financial Intermediary. Please note that not all investment advisers, banks or brokerages may offer this service.

#### Shareholders Who Hold Accounts Directly With BlackRock:

- Access the BlackRock website at http://www.blackrock.com/edelivery; and
- Log into your account.

#### **Delivery of Shareholder Documents**

Each Fund delivers only one copy of shareholder documents, including prospectuses, shareholder reports and proxy statements, to shareholders with multiple accounts at the same address. This practice is known as "householding" and is intended to eliminate duplicate mailings and reduce expenses. Mailings of your shareholder documents may be householded indefinitely unless you instruct us otherwise. If you do not want the mailing of these documents to be combined with those for other members of your household, please contact your Fund at (800) 441-7762.

## **Certain Fund Policies**

#### **Anti-Money Laundering Requirements**

Each Fund is subject to the USA PATRIOT Act (the "Patriot Act"). The Patriot Act is intended to prevent the use of the U.S. financial system in furtherance of money laundering, terrorism or other illicit activities. Pursuant to requirements under the Patriot Act, each Fund is required to obtain sufficient information from shareholders to enable it to form a reasonable belief that it knows the true identity of its shareholders. This information will be used to verify the identity of investors or, in some cases, the status of Financial Intermediaries. Such information may be verified using third-party sources. This information will be used only for compliance with the Patriot Act or other applicable laws, regulations and rules in connection with money laundering, terrorism, or economic sanctions.

Each Fund reserves the right to reject purchase orders from persons who have not submitted information sufficient to allow the Fund to verify their identity. Each Fund also reserves the right to redeem any amounts in the Fund from persons whose identity it is unable to verify on a timely basis. It is each Fund's policy to cooperate fully with appropriate regulators in any investigations conducted with respect to potential money laundering, terrorism or other illicit activities.

#### **BlackRock Privacy Principles**

BlackRock is committed to maintaining the privacy of its current and former fund investors and individual clients (collectively, "Clients") and to safeguarding their nonpublic personal information. The following information is provided to help you understand what personal information BlackRock collects, how we protect that information and why in certain cases we share such information with select parties.

If you are located in a jurisdiction where specific laws, rules or regulations require BlackRock to provide you with additional or different privacy-related rights beyond what is set forth below, then BlackRock will comply with those specific laws, rules or regulations.

BlackRock obtains or verifies personal nonpublic information from and about you from different sources, including the following: (i) information we receive from you or, if applicable, your Financial Intermediary, on applications, forms or other documents; (ii) information about your transactions with us, our affiliates, or others; (iii) information we receive from a consumer reporting agency; and (iv) from visits to our website.

BlackRock does not sell or disclose to non-affiliated third parties any nonpublic personal information about its Clients, except as permitted by law or as is necessary to respond to regulatory requests or to service Client accounts. These non-affiliated third parties are required to protect the confidentiality and security of this information and to use it only for its intended purpose.

We may share information with our affiliates to service your account or to provide you with information about other BlackRock products or services that may be of interest to you. In addition, BlackRock restricts access to non-public personal information about its Clients to those BlackRock employees with a legitimate business need for the information. BlackRock maintains physical, electronic and procedural safeguards that are designed to protect the nonpublic personal information of its Clients, including procedures relating to the proper storage and disposal of such information.

## Statement of Additional Information

If you would like further information about each Fund, including how the Fund invests, please see the SAI.

For a discussion of each Fund's policies and procedures regarding the selective disclosure of its portfolio holdings, please see the SAI. The Funds make their top ten holdings available on a monthly basis at www.blackrock.com generally within 5 business days after the end of the month to which the information applies.

# Glossary

This glossary contains an explanation of some of the common terms used in this prospectus. For additional information about each Fund, please see the SAI.

**Acquired Fund Fees and Expenses** — fees and expenses charged by other investment companies in which a Fund invests a portion of its assets.

Administration Fee — a fee paid to Administrator for providing administrative services to a International Fund.

Annual Fund Operating Expenses — expenses that cover the costs of operating a Fund.

**Distribution Fees** — fees used to support the Fund's marketing and distribution efforts, such as compensating Financial Intermediaries, advertising and promotion.

Interest Expense — the cost of borrowing money to buy additional securities.

*Management Fee* — a fee paid to BlackRock for managing each of Master International Portfolio, Emerging Markets Fund and Latin America Fund.

**MSCI All Country World Index Ex-U.S.** — an index that captures large and mid cap representation across 22 of 23 developed markets countries (excluding the US) and 21 emerging markets countries. With 1,822 constituents, the index covers approximately 85% of the global equity opportunity set outside the US.

**MSCI Emerging Markets Index** — a free float-adjusted market capitalization index that is designed to measure equity market performance of emerging markets. As of December 31, 2013, the index consisted of the following 21 emerging market country indices: Brazil, Chile, China, Colombia, Czech Republic, Egypt, Greece, Hungary, India, Indonesia, Korea, Malaysia, Mexico, Peru, the Philippines, Poland, Russia, South Africa, Taiwan, Thailand and Turkey.

**MSCI Emerging Markets Latin America Index** — a free float-adjusted market capitalization weighted index that is designed to measure the equity market performance of emerging markets in Latin America. The MSCI Emerging Markets Latin America Index consists of the following five emerging market country indices: Brazil, Chile, Colombia, Mexico and Peru.

**Other Expenses** — include administration, transfer agency, custody, professional and registration fees.

Service Fees — fees used to compensate Financial Intermediaries for certain shareholder servicing activities.

*Shareholder Fees* — fees paid directly by a shareholder and including sales charges that you may pay when you buy or sell shares of the Fund.

[This page intentionally left blank]

## For More Information

## Funds and Service Providers

#### THE FUNDS

BlackRock International Fund of BlackRock Series, Inc. BlackRock Emerging Markets Fund, Inc. BlackRock Latin America Fund, Inc. 100 Bellevue Parkway Wilmington, Delaware 19809

Written Correspondence: P.O. Box 9819 Providence, Rhode Island 02940-8019

*Overnight Mail:* 4400 Computer Drive Westborough, Massachusetts 01588

(800) 441-7762

### MANAGER

BlackRock Advisors, LLC 100 Bellevue Parkway Wilmington, Delaware 19809

## SUB-ADVISERS

*To all Funds*: BlackRock International Limited Exchange Place One One Semple Street Edinburgh, EH3 8BL United Kingdom

To BlackRock Emerging Markets Fund, Inc. and BlackRock Latin America Fund, Inc.: BlackRock Investment Management, LLC 1 University Square Drive Princeton, New Jersey 08540-6455

#### TRANSFER AGENT

BNY Mellon Investment Servicing (US) Inc. 301 Bellevue Parkway Wilmington, Delaware 19809

## INDEPENDENT REGISTERED PUBLIC ACCOUNTING FIRM

*To BlackRock International Fund:* Deloitte & Touche LLP 1700 Market Street Philadelphia, Pennsylvania 19103

To BlackRock Emerging Markets Fund, Inc. and BlackRock Latin America Fund, Inc.: Deloitte & Touche LLP 200 Berkeley Street Boston, Massachusetts 02116

### **ACCOUNTING SERVICES PROVIDER**

*To BlackRock International Fund:* BNY Mellon Investment Servicing (US) Inc. 301 Bellevue Parkway Wilmington, Delaware 19809

*To BlackRock Emerging Markets Fund, Inc. and BlackRock Latin America Fund, Inc.:* State Street Bank and Trust Company 100 Summer Street Boston, Massachusetts 02110

#### DISTRIBUTOR

BlackRock Investments, LLC 40 East 52nd Street New York, New York 10022

#### **CUSTODIAN**

Brown Brothers Harriman & Co. 40 Water Street Boston, Massachusetts 02109

## COUNSEL

Sidley Austin LLP 787 Seventh Avenue New York, New York 10019-6018

#### For more information:

This prospectus contains important information you should know before investing, including information about risks. Please read it before you invest and keep it for future reference. More information about the Funds is available at no charge upon request. This information includes:

#### **Annual/Semi-Annual Reports**

These reports contain additional information about each of the Fund's investments. The annual report describes each Fund's performance, lists portfolio holdings, and discusses recent market conditions, economic trends and Fund investment strategies that significantly affected a Fund's performance for the last fiscal year.

#### **Statement of Additional Information**

A Statement of Additional Information ("SAI"), dated February 28, 2014, has been filed with the Securities and Exchange Commission ("SEC"). The SAI, which includes additional information about each Fund, may be obtained free of charge, along with each Fund's annual and semi-annual reports, by calling (800) 441-7762. The SAI, as supplemented from time to time, is incorporated by reference into this prospectus.

#### **BlackRock Investor Services**

Representatives are available to discuss account balance information, mutual fund prospectuses, literature, programs and services available. Hours: 8:00 a.m. to 6:00 p.m. (Eastern time), on any business day. Call: (800) 441-7762.

#### **Purchases and Redemptions**

Call your Financial Intermediary or BlackRock Investor Services at (800) 441-7762.

#### World Wide Web

General Fund information and specific Fund performance, including the SAI and annual/semi-annual reports, can be accessed free of charge at www.blackrock.com/ prospectus. Mutual fund prospectuses and literature can also be requested via this website.

#### Written Correspondence

BlackRock International Fund of BlackRock Series, Inc. BlackRock Emerging Markets Fund, Inc. BlackRock Latin America Fund, Inc. P.O. Box 9819 Providence, Rhode Island 02940-8019

#### **Overnight Mail**

BlackRock International Fund of BlackRock Series, Inc. BlackRock Emerging Markets Fund, Inc. BlackRock Latin America Fund, Inc. 4400 Computer Drive Westborough, Massachusetts 01588

#### Internal Wholesalers/Broker Dealer Support

Available on any business day to support investment professionals. Call: (800) 882-0052.

#### **Portfolio Characteristics and Holdings**

A description of each Fund's policies and procedures related to disclosure of portfolio characteristics and holdings is available in the SAI.

For information about portfolio holdings and characteristics, BlackRock fund shareholders and prospective investors may call (800) 882-0052.

#### Securities and Exchange Commission

You may also view and copy public information about each Fund, including the SAI, by visiting the EDGAR database on the SEC's website (http://www.sec.gov) or the SEC's Public Reference Room in Washington, D.C. Copies of this information can be obtained, for a duplicating fee, by electronic request at the following e-mail address: publicinfo@sec.gov, or by writing to the Public Reference Room of the SEC, Washington, D.C. 20549. Information about obtaining documents on the SEC's website without charge may be obtained by calling (800) SEC-0330.

#### You should rely only on the information contained in this prospectus. No one is authorized to provide you with information that is different from information contained in this prospectus.

The SEC has not approved or disapproved these securities or passed upon the adequacy of this prospectus. Any representation to the contrary is a criminal offense.

BLACKROCK INTERNATIONAL FUND OF BLACKROCK SERIES, INC.: INVESTMENT COMPANY ACT FILE NO 811-08797

BLACKROCK EMERGING MARKETS FUND, INC.: INVESTMENT COMPANY ACT FILE NO 811-05723

BLACKROCK LATIN AMERICA FUND, INC.: INVESTMENT COMPANY ACT FILE NO 811-06349

## **BLACKROCK**°